

#### CABINET: THURSDAY, 6 JULY 2017 at 2.00 PM

A Cabinet Meeting will be held in Committee Room 4 at County Hall on Thursday 6 July at 2.00 pm

#### AGENDA

#### **Apologies & Declaration of Interest**

1 Minutes of the meeting held on 16 March 2017 (*Pages 1 - 6*)

#### Leader

- 2 Capital Ambition Statement of the Administration's Priorities
- 3 Appointment of Assistants to Cabinet Members and Cabinet Member Champions

#### **Scrutiny Matters**

- 4 To receive the report of the Children and Young People Scrutiny Committee entitled 'Female Genital Mutilation'
- 5 To receive the report of the Children and Young People Scrutiny Committee entitled 'School Term Times'

#### **Clean Streets, Recycling & Environment**

6 Shared Regulatory Services - Review of Joint Working Agreement

#### **Education, Employment & Skills**

7 School Organisation Planning: The provision of additional English-medium primary school places at Radyr Primary School.

#### Finance, Modernisation & Performance

- 8 Outturn 2016/17
- 9 Quarter 4 Performance Report

#### PAUL ORDERS

Chief Executive

This page is intentionally left blank

#### CITY OF CARDIFF COUNCIL CYNGOR DINAS CAERDYDD

#### MINUTES



#### CABINET MEETING: 16 MARCH 2017

Cabinet Members Present:	Councillor Phil Bale (Chair) Councillor Sue Lent Councillor Peter Bradbury Councillor Dan De'Ath Councillor Bob Derbyshire Councillor Graham Hinchey Councillor Susan Elsmore Councillor Sarah Merry Councillor Ramesh Patel
Observers:	Councillor David Walker Councillor Elizabeth Clarke Councillor Tariq Awan
Officers:	Paul Orders, Chief Executive Christine Salter, Section 151 Officer Davina Fiore, Monitoring Officer Claire Deguara, Cabinet Office

#### 84 MINUTES OF THE CABINET MEETING HELD ON 16 FEBRUARY 2017

RESOLVED: that the minutes of the Cabinet meeting held on 16 February be approved.

#### 85 "REFORMING LOCAL GOVERNMENT: RESILIENT AND RENEWED" WHITE PAPER

The Cabinet considered the City of Cardiff Council's response to the Welsh Government consultation on the White Paper entitled "Reforming Local Government: Resilient and Renewed".

#### **RESOLVED**: that

1. the draft submission in response to the Welsh Government consultation on the White Paper entitled 'Reforming Local Government: Resilient and Renewed', as set out in Appendix A to this report be approved; and

2. authority be delegated to the Chief Executive, in consultation with the Leader of the Council, to make any further amendments to the Council's consultation response in advance of formal submission to the Welsh Government by 11 April 2017.

#### 86 BILINGUAL CARDIFF: 5 YEAR STRATEGY AND WELSH IN EDUCATION STRATEGIC PLAN 2017-2020

The Council has a statutory requirement under the Welsh Language (Wales) Measure 2011 to produce a 5-year strategy which sets out the City of Cardiff Council's plans to promote the Welsh language and facilitate the use of the Welsh language more widely in the area. The Cabinet therefore considered the Bilingual Cardiff Strategy 2017-20 prior to its consideration by Council.

#### RESOLVED: that

- 1. the Bilingual Cardiff: 5-Year Welsh Language Strategy 2017 2022 be approved and recommend to full Council for adoption.
- 2. an independent external review of the strategy and action plan take place.
- 3. Council agree that scrutiny of the Bilingual Cardiff Strategy be specifically included in the terms of reference for the Scrutiny Committee dealing with policy and partnerships.

#### 87 DISPOSAL OF LAND AT CENTRAL SQUARE

Cabinet considered a report outlining the progress to date on the Central Square regeneration scheme. It was noted that the project has been delivered at an unprecedented rate and is on track to deliver 1 million sq ft of high quality office-led mixed use development and has the potential to accommodate up to 10,000 jobs. The report also seeks authority to lease land in order to deliver the HMRC headquarters building.

### Appendices 2, 3, 4 and 5 of this report are exempt from publication because they contain information of the kind described in paragraphs 14 and 21 of parts 4 and 5 of Schedule 12A to the Local Government Act 1972.

- (1) progress of the Central Square regeneration scheme be noted;
- (2) the lease of land to deliver the HMRC headquarters be agreed building in accordance with the Heads of Terms attached at Appendix 2 of this report; and delegate authority to the Director of Economic Development, in consultation with the Leader of the Council, the Cabinet Member for Corporate Services and Performance, the Section 151 Officer and the Director of Governance and Legal Services to finalise any detailed arrangements and to conclude the lease in accordance with external valuation advice so as to ensure value for money.

#### 88 PROCUREMENT STRATEGY 2017-2020 (DELIVERING COMMERCIAL AND SOCIAL VALUE) AND CODE OF PRACTICE - ETHICAL EMPLOYMENT IN SUPPLY CHAINS

Cabinet received the Procurement Strategy for 2017-2020. The strategy sets out the key procurement priorities and the key changes that will need to be made to improve the management of the authority's external spend on goods, services and works.

#### APPROVED: that

- 1. the Procurement Strategy 2017-2020 (attached at Appendix 1) be approved.
- 2. the signing of the Welsh Government's Code of Practice Ethical Employment in Supply Chains be approved.
- 3. the Cabinet Member for Corporate Services and Performance be appointed as the Council's Anti-Slavery and Ethical Employment Champion

#### 89 ANNUAL PAY POLICY STATEMENT 2017/18

The Council has a statutory requirement under the Localism Act 2011 to prepare a pay policy statement annual. Cabinet therefore considered the Pay Policy for 2017/18 prior to consideration at Council. The policy statement provides a framework to ensure that employees are rewarded fairly and objectively without discrimination.

**APPROVED:** that the attached Pay Policy Statement 2017/18 (Appendix 1) be approved for consideration by Council on 23 March 2017.

#### 90 CARDIFF AND VALE OF GLAMORGAN POPULATION NEEDS ASSESSMENT

The Social Services and Well-being (Wales) Act 2014 requires local authorities and the Local Health Board within each region to jointly prepare and publish an assessment of the car and support needs of the population, including carers who need support. Therefore, Cabinet considered the population needs assessment for Cardiff and the Vale of Glamorgan prior to its consideration by Council.

- 1. the content and findings of the population needs assessment noted.
- 2. the population needs assessment be approved for consideration by Council.

#### 91 CHILD RIGHTS PARTNERS PROGRAMME

Cabinet received a report outlining a three year partnership be entered into with Unicef UK to deliver a Child Rights Partners Programme in Cardiff. The Child Rights Partners Programme launched by Unicef UK to embed children's human rights in UK public services. The approach for Cardiff embraces the Council's clear commitment to the Well-being of Future Generations Act, and seeks to enable a cultural shift to ensure children's rights are considered in all Council policy and decisions, and includes a number of focused initiatives which seeks to ensure engagement of children and young people.

#### RESOLVED: that

- 1. the invitation from Unicef UK to enter into a three-year partnership to deliver the Child Rights Partners Programme in Cardiff from April 2017 be accepted.
- 2. Responsibility be delegated to the Director of Education and Lifelong Learning, in conjunction with Cabinet members for Early Years, Children & Families and Skills, Safety & Engagement, to lead the partnership arrangements to deliver the Child Rights Partners Programme.

#### 92 WELSH IN EDUCATION STRATEGIC PLAN 2017-2020

The Council has a statutory duty to prepare a Welsh in Education Strategy Plan (WESP). The WESP sets out the strategic direction for the planning and delivery of Welsh-medium and Welsh-language education. The aspirations within Cardiff's WESP are in line with the Bilingual Cardiff five year strategy.

**RESOLVED:** that the Cardiff Council WESP 2017-202 be approved for implementation from 1<sup>st</sup> April 2017.

#### 93 SCHOOL ADMISSION ARRANGEMENTS 2018/19 AND CO-ORDINATED SECONDARY SCHOOL ADMISSION ARRANGEMENTS 2018-2020

In accordance with Section 89 of the School Standards and Framework Act 1998 and the Education (Determination of Admission Arrangements) (Wales) Regulations 2006 the Council is required to review the School Admission Policy annually. Cabinet therefore considered the School Admissions Arrangements Policy for 2018/19 and Co-ordinated Secondary School Admission Arrangements for 2018-20.

- 1. the attached Council's draft School Admission Arrangements 2018/19 and to agree the Admission Policy 2018/19 be determined.
- 2. officers be authorised to consider further the Council's school admission arrangements including wider research into alternative options and the impact

of each, in advance of consultation on the Council's School Admissions Policy 2019/20.

3. the implementation of Co-ordinated Secondary School Admission Arrangements for the Year 7 age group intakes in September 2018, September 2019 and September 2020 be agreed.

#### 94 BROADENING ENFORCEMENT POWERS TO IMPROVE THE PUBLIC REALM - UPDATE

Cabinet received a report providing an update on the work undertaken on widening enforcement powers to improve the public realm. The report details local member consultation on fixed penalty notices and details the development of a policy statement regarding Community Protection Notices. This supports the Council's commitment to ensure a high quality city environment, clean and well managed streets and challenge poor social responsibility.

#### RESOLVED: that

- 1. a Policy Statement be developed and submitted to Cabinet for approval with regards to both Community Protection Notices and Public Space Protection Orders.
- 2. a pilot concerning a discrete number of Public Space Protection Orders following the development of a Policy Statement be agreed.
- 3. quarterly updates and performance reports be provided to Cabinet Members informally with regards enforcement in Neighbourhood Services.

#### 95 CARDIFF ROUGH SLEEPERS STRATEGY

Cabinet received the Cardiff Rough Sleeper Strategy 2017-2020. The strategy outlines Cardiff's vision to end rough sleeping in Cardiff and sets out 4 aims – to work to understand the cause of rough sleeping, to work with partners to ensure support is directed towards ending and not reinforcing rough sleeping, to ensure early intervention to prevent rough sleeping becoming entrenched, and to develop a range of accommodation and support solutions tailed to individual needs.

- 1. the Cardiff Rough Sleeper Strategy 2017-2020 as set out at Appendix 1 be agreed.
- 2. Authority be delegated to the Director of Communities, Housing and Customer Service to enter into a joint protocol with Immigration Services and South Wales Police to address the issue of EEA Nationals sleeping rough in the city.

3. the Supporting People Programme Grant Spend Plan be amended to include further information regarding the units of support to be delivered by the new and innovative schemes to address homelessness.

#### CARDIFF COUNCIL CYNGOR CAERDYDD



#### CABINET MEETING: 6 JULY 2017

#### **'CAPITAL AMBITION'**

#### **REPORT OF THE CHIEF EXECUTIVE**

#### AGENDA ITEM: 2

#### PORTFOLIO: LEADER (COUNCILLOR HUW THOMAS)

#### Reason for this Report

- 1. This report seeks to:
  - set out the administration's ambitions for Cardiff and establish the Cabinet's key priorities for the coming municipal term.
  - set out how the Council's corporate and partnership planning framework will be reshaped to deliver the new vision.

#### Background

2. Following the local government elections on 4 May 2017, a new Council administration was formed. To outline its ambitions for the city, the new administration has set out a new policy programme and associated delivery commitments both for the coming municipal term, entitled 'Capital Ambition' (attached as **Appendix A**). This report also outlines how these ambitions will be translated into the Council's strategic policy, organisational development and budgetary framework.

#### 'Capital Ambition'

- 3. Cardiff has been reinvented over the past quarter of a century as an internationally recognised capital city. In response to deindustrialisation, a programme of major urban regeneration projects was delivered that transformed the city by focusing on investment into Cardiff's culture and leisure infrastructure. This enabled Cardiff to host major international events, lifting the city's international profile and repositioning the city as a great place to visit and an even better place to live and study. The 2017 UEFA Champions League Final underlined the extent to which Cardiff is now positioned as a front ranking European Capital City.
- 4. Cardiff has also benefitted from investment in the city's business infrastructure. With a focus on supporting high-value creative and knowledge-based businesses, delivering transport improvements and upgrading ICT capacity, the aim was ensuring that Cardiff's business infrastructure was on a par with its quality of life offer.

- 5. The success of this strategy can be seen in the rapid growth of the city's population. Cardiff is now one of the fastest growing and most highly skilled major British cities. It can also be evidenced by strong performance in a number of headline economic indicators:
  - Unemployment is at its lowest level since 2009;
  - Employment growth is the faster than all the Core Cities;
  - Business growth rate is faster than the UK average; and
  - Visitor numbers and spend have doubled over the last decade.
- 6. However, the proceeds of Cardiff's growth over recent decades have not been felt by all of the city's residents. The gap between the most and least prosperous communities in Cardiff is substantial, with economic inequalities aligning closely with health and educational inequalities across the city. Similarly, while Cardiff's population growth is a sign of strength for the city, unless it is well-planned and well-managed it will put the city's physical and social infrastructures under real strain. This risk to the city's productivity, quality of life and standard of public services must be addressed. Tackling inequality and managing growth sustainably will therefore be at the heart of the administration's agenda. The administration also recognises that it must deliver for Cardiff during a period of unprecedented financial austerity for the Council, and its public service partners.
- 7. The 'Capital Ambition' document sets out a programme of action to continue to drive the city economy forward whilst ensuring that the benefits of success are felt by all residents. In delivering its Capital Ambition, the administration will focus on four main areas:
  - 1. **Working for Cardiff** Making sure that all citizens can contribute to, and benefit from, the city's success.
  - 2. Working for Wales A successful Wales needs a successful capital city.
  - 3. **Working for the Future** Managing the city's growth in a sustainable way.
  - 4. **Working for Public Services** Making sure public services are delivered efficiently, effectively and sustainably in the face of rising demand and reducing budgets.

#### **Delivering the 'Capital Ambition'**

- 8. The 'Capital Ambition' document sets set out the administration's ambitions for Cardiff and establishes the Cabinet's key priorities for the coming municipal term.
- 9. These commitments must be delivered in the context of a budgetary position that continues to deteriorate rapidly. The Council is approaching a £1/4bn in cumulative savings made over the past ten years, including over £105m from 2014/15 to 2016/17. With funding for schools and social services broadly maintained, this has necessitated a significant reduction Page 8

in the proportion of Council spend on other services, from 39% of the budget in 2005/06 to 24% in 2017/18. Alongside funding reductions, the Council has lost a number of staff, with a reduction of over 20% in non-school staff numbers since 2012/13.

- 10. Looking ahead, the Council's Medium Term Financial Plan anticipates that the Council will have to make savings of £27m in 2017/18 and almost £81m over the next 3 years, with other public services organisations facing similar pressures. The Council, along with its public service partners, is therefore facing a continued period of severe budget constraint at a time when demand for services is projected to rise significantly and citizen expectations of excellent quality services remains high.
- 11. In order to deliver the administration's policy priorities while transitioning to a new phase of financial constraint, there is a need to "reset" the Council's organisational and financial strategy. This 'reset' will recognise and build upon the progress that has been made but fundamentally challenge all aspects of service delivery to adapt to the constraints of a permanently reduced cost base.

#### Resetting the Council's Policy and Budgetary Framework

- 12. The Corporate Plan translates the administration's policy ambitions into clear organisational objectives. In this way, the Corporate Plan will set out what the Council wants to achieve, and how it will organise itself to achieve it.
- 13. As the Corporate Plan will be set at a strategic level, it will continue to be supported by directorate delivery plans, which will set out in greater detail how Corporate Plan Objectives will be delivered, as well as how directorate business will be taken forward. The Council's objectives will be supported by a strengthened approach to performance management which has underpinned the recent performance improvement, particularly in statutory services.
- 14. The 'Capital Ambition' document will initiate the process of developing the Corporate Plan 2018-19 by providing a clear signal to the organisation of the administration's direction of travel. This enables the development of a budget strategy that is led by the administration's policy position, and a refresh of the Council's organisation development programme. The Corporate Plan and Budget will then be developed in tandem and approved by Council in early 2018. Progress against the existing objectives set out in the Corporate Plan 2017-19 will continue to be monitored and reported throughout 2017/18.
- 15. Delivering the 'Capital Ambition' will also require coordinated action by the Council and its partners. The Cardiff Public Services Board (PSB), chaired by the Leader of the Council, brings together the city's public and third sector leaders, and builds on the long-established platform of partnership working in the city. The Wellbeing of Future Generations Act has placed in statute the role of PSBs and requires PSBs to publish an

assessment of local wellbeing, a local wellbeing plan and annual progress reports.

- 16. The Cardiff PSB has produced its statutory Wellbeing Assessment which sets out how Cardiff is performing across the partnership's seven city outcomes. This assessment was approved and published by the Cardiff PSB on 21 March 2017. Using the evidence provided in the Wellbeing Assessment, the Cardiff PSB is then required to produce a Wellbeing Plan by April 2018 which sets out how the public services will work in partnership to address the major long-term challenges facing the city.
- 17. A 12-week statutory public consultation is required on the draft Wellbeing Plan. In order to meet the statutory publication date, it is proposed that this public consultation run from October to December 2017. To ensure clarity for the public, avoid consultation fatigue and to make the most of available resources, it is proposed that the Council's Corporate Plan and Budget are also released for consultation during this period as part of a co-ordinated programme of public engagement on the future development of Cardiff and its public services.
- 18. The refreshed policy and delivery framework will therefore be characterised by the following key components:
  - **Corporate Plan**: The Corporate Plan 2018-19 will set out the Council's objectives in order to deliver the administration's ambitions.
  - **Budget Strategy**: The Council's Budget Strategy will be reworked to support the delivery of the administration's priorities and will be brought forward to Cabinet in July 2017.
  - **Programme of Change**: The Council's organisational change strategy will be recast in the light of the administration's priorities. A report will be considered by Cabinet in September 2017 which sets out how the Council's new 3-year Organisational Development Programme will be reshaped to deliver the commitments contained in the 'Capital Ambition' document.
  - Wellbeing Plan: The Council's policy position will be informed by the evidence provided by the Wellbeing Assessment and inform the development of the city's Wellbeing Plan, which will be launched for public consultation in October 2017 and approved by Council and all PSB members by April 2018.
  - **Performance Management Framework**: The Council will build on the performance management framework which has supported effective delivery and performance improvement in key areas. As the 'Capital Ambition' document is translated into performance objectives, clear performance milestones will be developed.
  - **Consultation and Engagement**: A programme of engagement will be brought forward to support the implementation of the administration's policy ambitions and involve residents and stakeholders in the budget process ahead. Page 10

#### Reason for Recommendations

19. To enable the Cabinet to approve a statement on the administration's ambitions and priorities.

#### Financial Implications

- 20. Set out in the body of the report in paragraph 9 and 10 are the financial budgetary challenges facing the Council over the next three years. Paragraph 9 also set out the cumulative savings achieved over the last 10 years and the increasing proportion of the budget that is spent on social services and schools.
- 21. This report sets out the key priorities for the coming municipal year and the medium term and in the event of there being a financial impact in the current year then this will be considered in future budget monitoring reports. In respect to the medium term, where a financial impact is identified then this will form part of the detailed work in delivering the Council's Budget for 2018/19 and beyond. The first step will be the Council's Budget Strategy that will be considered by Cabinet in July 2017.

#### Legal Implications

- 22. As noted in the body of the report, the ambitions and priorities of the new administration represent the start of the policy planning process, whereby those ambitions and priorities will be developed into objectives and policies.
- 23. The Cabinet is responsible for recommending the Council's key policies, referred to as the Policy Framework (comprising of the Wellbeing Plan, the Corporate Plan and the Improvement Plan, as well as a number of other statutory plans and strategies), for approval by full Council.
- 24. Legal advice will be provided in respect of specific policy proposals as they arise.

#### RECOMMENDATIONS

Cabinet is recommended to:

- 1) approve the 'Capital Ambition' as a statement of the administration's priorities; and
- 2) submit the 'Capital Ambition' document to Full Council for noting.

#### PAUL ORDERS

Chief Executive 30 June 2017

The following appendix is attached:

Appendix A: Capital Ambition

This page is intentionally left blank

## CAPITAL Ambition

#### OUR COMMITMENTS FOR CARDIFF







This document is also available in Welsh

Page 13

### Leader's Foreword



Cardiff is facing a historic opportunity.

Over recent decades, the city has succeeded in transforming itself from a provincial British city, grappling with the stresses of deindustrialisation, into a true economic, cultural and political capital city.

Nothing underlines the scale of this transformation better than hosting the Champions League Final, when, under the closest of scrutiny, the city showed it could hold its own with some of the world's greatest capitals, putting on a mesmerizing show for a global audience of over 1 billion.

Today, Cardiff is one of the fastest growing and most highly-skilled cities in Britain. The city economy is growing, jobs and businesses are being created and unemployment is at its lowest level this decade. The city's profile has never been higher, and visitor numbers are growing every year. Our capital city is home to world-class universities, cultural institutions and creative start-ups; major companies, entrepreneurs and innovators; sportsmen and women who are up there with the best in the world. Undeniably, Cardiff is Wales' strongest economic asset and the nation's best opportunity to secure sustainable economic success.

Hence my belief that we face a historic opportunity – a chance to capitalize on our potential and become a truly great world capital, where the benefits of growth are felt by all our citizens, our region and our nation.

For too long, the gap between rich and poor has been allowed to grow and many of Cardiff's communities are amongst the poorest in Wales. Indeed, if the 'Southern Arc' of Cardiff, from Ely in the West to Trowbridge in the East was considered a single local authority, it would be far and away the poorest in Wales. Too many people in Cardiff – many from working families – are struggling to meet their basic needs. Poverty is damaging for our economy and our society, it places major pressures on public services, and casts a long shadow over too many lives.

Tackling poverty and inequality will therefore be at the heart of this Administration. We will hold a relentless focus on education and jobs, resolute in our belief that securing an equality of opportunity can help people lift themselves out of poverty. And we will also ensure we get the basics right in how we care for the vulnerable and elderly in our city.

Ultimately, I want every citizen of Cardiff, regardless of their creed, race, or inherited wealth, to have the chance to fulfil their potential, and play a full and active part in the life of our city. But our ambitions cannot stop at the boundaries of the city. Cardiff's role as the economic power of the cityregion and its relationship with the surrounding local authorities must continue to broaden and deepen. This Administration is committed to working closely with the Welsh Government and city-region partners, with local organisations and communities, to help create prosperity and tackle poverty in both the capital city and the Valleys.

We must also recognise that growth must be sustainable and resilient. That is why I am determined that we prioritize sustainable transport modes, maintain the drive to increase recycling rates, and take bold steps to ensure we play our part in combating climate change.

These challenges – of growth, inequality and sustainability - must be met with bold solutions and big ideas.

We must do during a time of unprecedented austerity. The Council alone has made savings of more than a quarter of a billion pounds over the past decade. The health service, police, fire – all our city's public services – are facing similar challenges. Yet the next period is likely to be characterised by further reductions in public expenditure. There are tough times ahead, public services will need to adapt and reform, and sometimes difficult decisions will need to be taken.

To succeed, this endeavour will require the hard work and the dedication of Council officers, of our Trade Unions, of our teachers, our social workers, our road sweepers, our librarians. Our police officers, fire fighters, doctors and nurses. They are the bedrock of our public services, and are vital in helping change happen, and helping to deliver a cleaner, healthier, fairer city.

Every citizen can also make an important contribution to life in our city. Each of us, as community activists, as parents, as volunteers, as business owners, can help play our part in building a city where everyone makes a valuable and valued contribution.

My commitment, as Leader of the Council, is to work together with partners, staff and citizens in a common endeavour to make Cardiff a better place to live for all our people, rooted in the values of fairness and social justice.

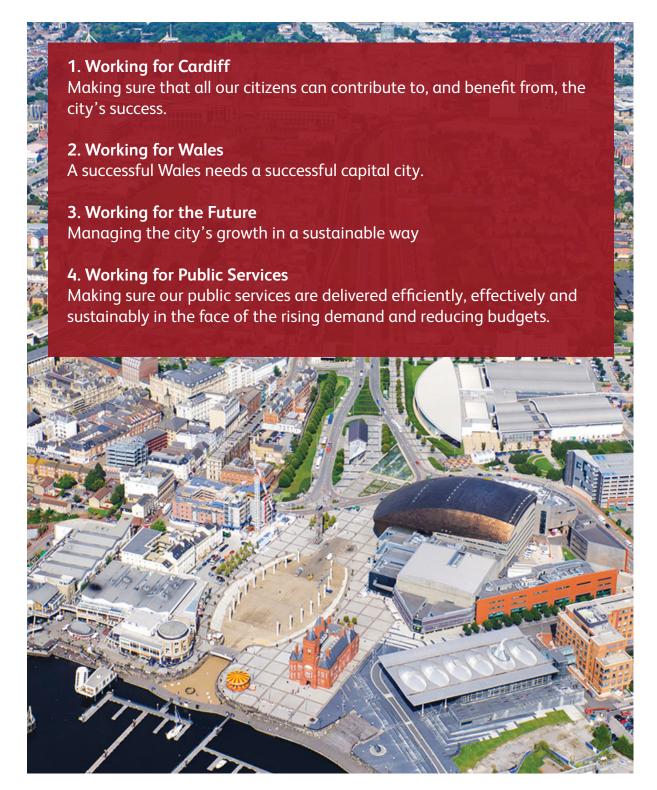
By doing so we will create a capital city that is not only ambitious for the people we serve, but ambitious for the people of Wales.



Cllr Huw Thomas Page 14



In delivering our Capital Ambition we will focus on four main areas:







This Administration is committed to continuing to drive forward Cardiff's economy and to making the city a great place in which to live, work, study and visit. In doing so, we will place a strategic focus on tackling the inequalities that exist across the city, and to making sure that all our citizens are able to contribute to, and benefit from, the city's success. This will require:

- A Continued Focus on Education: A good education provides the best start in life and remains the surest route out of poverty. We will continue to improve and invest in our schools and to make sure that every child has the best possible start in life.
- **Delivering the 'Cardiff Commitment'**: Helping young people, particularly those from disadvantaged and deprived communities, into employment, education or training will be a priority.
- Targeted Approaches to Tackling Poverty: The Council is committed to tackling entrenched disadvantage and narrowing the gap in life chances across the city through taking targeted approaches to tackling poverty, integrating public services at a local level and working closely with residents in our city's most deprived communities.
- **Supporting People into Work:** Too many people face too many barriers to finding and keeping a good job. A strategic focus on job creation must therefore go hand in hand with effectively removing the barriers to work whatever they may be and helping people access and keep good jobs.
- Being a Living Wage City: Rises in housing, food and fuel prices have increased the cost of living, particularly for people in poverty. The Council has committed to paying the Real Living Wage, and will work with partners to secure more jobs which pay a Real Living Wage.
- **Delivering Affordable Housing:** Increasing the supply of genuinely affordable housing will be at the heart of the Administration's approach to reducing costs for those in poverty, tackling homelessness and destitution, and to creating 'inclusive growth'.
- Early Years and Families: The key to the long-term success and prosperity of a city lies in how it chooses to invest in aspiration and life chances from an early age. Not only is this important in improving positive outcomes for individuals and communities it is vital in managing rapid escalation in public spending.
- Older People: The way we look after our older people is a message to future generations. Though Cardiff is a young city the number of older people is predicted to rise significantly. This administration is committed to finding working solutions to emerging social care pressures and support people to live fulfilled and independent lives in their communities.





Cardiff plays a vital role in creating jobs and prosperity for the people of the city and the wider cityregion. Looking to the future, the capital city represents Wales' strongest economic asset and best opportunity to secure economic success. In short, a successful Wales needs a successful capital city. Delivering a capital city that works for Wales will require:

- **Building on our Capital City Status:** We must continue to attract major sporting and cultural events, tourists, investment and students into Wales and to position Cardiff as a front-ranking capital city in a post-Brexit global economy.
- Moving the City Economy up Another Gear: We will place a strategic focus on driving the city's economy forward and on creating more and better jobs. This will be central to Cardiff and Wales' success over the coming decade. Though much progress has been made over recent decades, the city economy must now go up another gear.
- Making the Most out of our Cultural Capital: Cardiff's distinct cultural offer is an area of competitive advantage and its cultural and leisure infrastructure is recognised by its citizens as amongst the best in Europe. We will continue to make the most of these assets, attracting major events to Wales while supporting the best Welsh talent to emerge onto the world stage.
- Moving beyond City Deal: Cardiff's role as the economic power of the city-region and its relationship with the surrounding local authorities must continue to broaden and deepen in order to drive prosperity and tackle poverty in both the capital city and the Valleys.

# **3.** Working for the Future



Cardiff is projected to be the fastest-growing UK city outside London. While this growth is a signal of strength and of a period of opportunity for the city's economy, it will bring challenges too. It will put pressure on both the city's physical infrastructure- like our roads and public transport systemand our public services. Managing this growth effectively will require:

- **Sustainable Communities:** New communities will be planned and built to the highest quality, they will be connected to jobs and community facilities, and they will be served by good transport links and excellent public services.
- Sustainable Transport: Enacting a shift to sustainable modes of transport will be vital to securing resilient growth, supporting the economy, improving quality of life and achieving improved health outcomes.
- Waste and Recycling: As the city grows more waste will be created, and statutory recycling targets will need to be met. Cardiff is Britain's leading major city for recycling. This administration is committed to continuing the improvements in recycling rates of the past 15 years, and to making Cardiff a world-leading city in this vital area of environmental sustainability.
- Clean Streets and Communities: The Administration recognises that clean streets are a priority for the city's residents. Frontline services will focus on tackling all forms of littering and communities will be empowered to help deliver a city environment that we can all be proud of.

# **4.** Working for Public Services



During the past 10 years the Council has made a quarter of a billion pound in cumulative savings, reduced the number of non-school staff by 22% and anticipates having to make a further £81m in savings over the next 3 years. While we oppose the UK Government's austerity agenda, the pressures facing public services will not relent any time soon. Protecting the services that are most important to residents will mean challenging old ways of working and embracing change where we are convinced that it will deliver better services for the people of Cardiff. This will mean:

- Getting the Basics Right: Maintaining a relentless focus on the performance of key statutory services.
- **Digital First:** Making the best use of new technologies to deliver our services, and providing digital access indistinguishable from that available to citizens in every other aspect of their lives.
- **Putting Communities Front and Centre:** The administration will seek to align community services, make sure that developments and investments in local communities are well-planned and maximise the impact of public investment through a new approach to 'locality working', building on the success of the Community Hub programme.
- Joining-up of Frontline Services: Staff from across the Council, and across our public services, will work increasingly across departmental and organisational silos, with a focus on delivering the best for citizens, communities and the city.
- **Purposeful Partnerships:** We will build strong partnerships, at the local, city, regional and national level to deliver for Cardiff.
- A New Deal with Citizens: Keeping our streets clean, hitting our sustainable transport targets and looking after our most vulnerable people cannot be achieved by the Council alone. We need a new deal with citizens through which we can work together to tackle problems and realise our shared ambitions for Cardiff.

### Leader: Councillor Huw Thomas

08



Tackling inequality, managing growth and addressing the financial challenge can only be achieved by working with people, communities and organisations who want the city to succeed.

As an organisation we must move away from dealing with problems in isolation and begin to integrate frontline teams that are empowered to address the day-to-day issues we know need solving. Cabinet Members will adopt collective responsibility across their portfolios, driving through our policies for change. In the same way, individual directorates can no longer operate as silos: the Council must act as one seamless team to drive improvement across the city. "It's not my job" is not good enough. Whether it be reporting a pot-hole to dealing with a dirty street, Council staff will be supported to proactively deal with the issue.

More broadly, the Council must work across the public services to deliver lasting solutions to complex problems. Removing the barriers that prevent people from getting a job, delivering the best outcomes for children in our care and helping people to live independently all require services to be delivered without boundaries. This will require a relentless focus on service integration to deliver the outcomes that we want to achieve.

This Administration will make sure that our city's growth not only continues but that it is harnessed for the benefit of the city-region as a whole, and that we develop a mutually beneficial, win-win relationship between city and region. The City Deal is a good start, but no more than that. It now needs to act as a catalyst for the creation of a grown-up city-regionalism where honest discussions - and strategic decisions - about housing, transport and investment are taken for the longer-term benefit of the whole of the Capital Region, and ultimately, Wales.

A successful capital city is also a national, not just a regional, asset. We will be an outward-looking city, working with all our partners to make sure that Cardiff's success is shared with local people, regional partners and the country as a whole. Cardiff will be a capital city that works for Wales.

#### We will:

- Build on the role that Cardiff can play in delivering for the Welsh and UK economies by working with other Welsh cities and UK Core Cities.
- Work at the Wales level with organisations such as the Welsh Local Government Association to help shape how public services are funded and delivered.
- Move beyond City Deal, creating a framework for cityregionalism where strategic decisions can be taken about housing, transport and investment for the long-term benefit of the whole of the Capital Region, and ultimately, Wales.
- Work with Public Services Board partners to **join-up public service**, tackle poverty and reduce inequality. This will involve commissioned work to examine the links between place, housing, poverty and barriers to employment.
- Work at the community level to break down barriers between Council departments, between the Council and other public services and to forge stronger links with residents and communities.
- Collaborate with other local authorities to harness the combined investment in public services and the associated purchasing power to influence the economic development agenda across the Cardiff city-region.
- Work with others to make sure any European funding lost to Cardiff from leaving the European Union is replaced by the UK Government, advocating strongly for unfettered access to the Single Market, and guarantees for international students and workers.
- Join-up Council services so we work as one team to deliver on the issues that matter. Key areas of focus will include:
- Close working between health and social services which includes improving the housing offer for older people and promote independent living.
- Supporting looked after children.
- Keeping our communities, parks and streets clean.
- Pilot a new City Innovation Hub to develop new solutions to big city challenges, working with public service partners.
- Adopt Smart City approaches to managing city infrastructures, beginning by using new technology and predictive software to support intelligent management of networks across the city.
- Support the Welsh language to create a truly bilingual city, and meet the demand for Welsh language education in the capital.

### Education, Employment & Skills: Councillor Sarah Merry

10



We know that a great education will help everyone in Cardiff to achieve their full potential. This Administration will continue to invest in and improve our schools and to make sure that every child has the best possible start in life.

Education is one of the surest routes out of poverty, and so we will double our efforts to make sure that no child is left behind. We will focus on closing the gap in attainment of pupils from low-income families, looked after children, pupils educated other than at school and pupils with English as an additional language.

As Cardiff grows over the next 20 years, we will ensure that we meet the demand for more places in both English and Welsh medium schools by providing more schools and doing all that we can to attract, retain and develop the best teaching talent. In doing so, we will open our schools up for more community use, strengthening the important role that every school plays at the heart of their community.

Education doesn't end at the school gate. If everyone in the city is to benefit from the jobs and opportunities being created in our growing economy, every school leaver must be able to move into further education, employment or training. We know too that education is one of the main drivers of economic success, and so we are committed to working with Cardiff's business community to make sure that the city's skills system for both children and adults meets the needs of business, now and in the future.

#### We will:

- Make sure every child in Cardiff goes to a good or excellent schools
- Close the attainment gap in schools so that no child is left behind.
- Invest in improving and expanding our schools to meet the needs of a rapidly-growing population and take clear steps to address the historic maintenance backlog in school buildings.
- Support the development of the new curriculum for Wales, with a focus on key skills such as digital literacy.
- **Ensure that the** support services we offer schools are of high quality and good value.
- Deliver the 'Cardiff Commitment' and promote junior apprenticeships, ensuring that every child has access to training, employment, or further education opportunities when leaving school.
- Put schools at the heart of our communities, strengthening links between schools and their local areas.
- Work towards becoming a UNICEF 'Child Friendly City' as part of a partnership programme focussed on child rights.
- Ensure that **education is everyone's business** by working with all partners across the city- including businesses, parents, school governors- to get the best for Cardiff schools.
- Support the Credit Union to deliver "savers projects" within Cardiff schools that encourage saving and promote financial literacy.

## Finance, Modernisation & Performance: Councillor Chris Weaver

We want Cardiff to be known as one of the best-run Councils in the UK. Recent years have seen corporate governance strengthened and performance steadily improve with indicators in our most important statutory services moving in the right direction. This Administration will maintain a relentless focus on making sure that these improvements are maintained.

We know that it won't be easy. The Council faces a budget shortfall of  $\pounds$ 81m over the next three years. This is in addition to the  $\pounds$ 250m reduction in the budget over the past decade. The scope and scale of the budget challenge, alongside the rising demands created by the city's rapid growth, means that there is no escaping the fact that every Council service will need to plan for a period of radical adjustment. In short, many of our public services are going to need to change if they are to survive.

This will mean increasingly adopting a 'Digital First' approach, making the best use of new technologies to run our services, particularly our more transactional services, as efficiently and effectively as possible, and providing digital access which is indistinguishable from that available to citizens in every other aspect of their lives. It will mean commercialising services where appropriate and where the opportunity exists, and using the best evidence and data to target resources where they will have the greatest impact. It will also mean developing purposeful partnerships with other public services, with the third sector, with our neighbouring authorities and, where appropriate, with the private and independent sectors.

Most importantly, it will rely on our staff. We know that our staff are driven by a strong public service ethos and a dedication to making a difference to the lives of the people and communities of their city. This is the bedrock upon which our public services are built and it is one of the reasons why we committed to being an accredited Living Wage Employer. We will continue to work alongside our staff during this period of renewed austerity. We will support all our public servants in the vital work they do, and in taking active roles in designing and leading the changes that will need to be made so that, despite the challenges we face, we are delivering the best public services we can for the people of Cardiff.

#### We will:

- Get the basics right by ensuring our performance in statutory services- like education and social services-continues to improve.
- Adopt a Digital First approach to Council services.
- Develop **a new 3-year organisational development** programme for the Council.
- Get people and communities more involved in the decisions we take by having an open conversation with citizens about how we deal with the budget deficit, how we run our services and through increased broadcasting of Council meetings.
- Launch a new Social Responsibility policy to make sure that local people and local communities benefit when the Council spends money on goods and services.
- Champion equality and diversity, making sure that citizens' rights are protected in any changes to our public services.
- Support staff to be entrepreneurial, encouraging them to develop new ideas and, where appropriate, increase revenue from Council services.
- Develop and appropriately skill the workforce to meet the changing needs and demands of the Council.
- Promote the health and well-being of Council employees by working with the Employee Network and Trade Union partners.
- Work with the Pensions Committee to consider divesting Council investments from fossil fuel companies.
- Seek support from Trade Unions to provide opportunities for Agency Workers to be made permanent, along with other Council employees, through the normal recruitment processes.

## Housing & Communities: Councillor Lynda Thorne



We understand that having a good-quality home, in a community where people feel safe and connected, is important to each and every one of our citizens. We know that, for many people, finding and securing the right home is a real cause of concern. House prices are high, renting may not offer the long-term security needed and the housing waiting list is too long. We know too that the rise in those facing destitution and homelessness is not acceptable. We intend to tackle these issues.

Cardiff Council is one of only a handful of local authorities who have committed to building new Council homes. This is a great start, but we want to go further. Across the city the Local Development Plan provides for the construction of over 41,000 new homes by 2026. We will use the opportunity this rapid growth provides to deliver a greater number of secure, affordable and decent homes across Cardiff. We also want to make sure that our housing waiting list is fair, that people understand why we have to prioritise some people over others, and that we act quickly to help the homeless.

A strong economy is vital to tackling poverty, but a focus on creating jobs alone is not enough. A strategic focus on job creation must go hand in hand with effectively removing the barriers to work – whatever they may be - helping people into good jobs and good careers. This Administration will work with partners to help remove barriers people face to getting and keeping a job, joining up our into-work services, whilst also supporting every person and family affected by Welfare Reform and the roll-out of Universal Credit.

#### We will:

- Start by **building 1,000 new Council homes** through the Cardiff Living Scheme and taking forward other innovative housing initiatives.
- Work with developers to deliver over **6,500 affordable homes by 2026 through the Local Development Plan** and strengthen our approach to housing development, considering strategic investment that addresses all types of demand for housing, such as social housing, affordable housing and housing that supports extra care and independent living.
- Reduce the number of problem and vacant houses through the **Empty Homes Policy**.
- Drive up standards in the private rented housing sector by:
- Ensuring private landlords comply with their legal obligations under the Housing (Wales) Act 2014.
- Hosting the Welsh Government's Rent Smart Wales scheme- an all-Wales registration and licensing schemewhich works to prevent rogue agents and landlords letting and managing properties.
- Address rough sleeping in the city through delivering, with partners, the Rough Sleeper Strategy, including:
  - Adopting a 'No First Night Out' policy.
  - Piloting new approaches, including a 'Housing First' model which moves rough sleepers straight from the streets into a home.
- Support those affected by Welfare Reform and help more people find jobs that give them dignity and pride by working with partners to further develop into-work services and by providing a network of volunteering opportunities.
- Invest in local communities by completing the Maelfa Shopping Centre regeneration and delivering new Community Hubs in Llanedeyrn and Llanishen, extending the St Mellons Hub and further developing the Ely and Caerau Hub with our partners.
- Help **make Cardiff communities a safe place to live** by addressing anti-social behaviour and working with partners to promote inclusion across the city.
- Maintain a network of accessible library services.
- Put local communities at the heart of our approach by launching a new **Community Engagement Strategy** and developing **Community Involvement Plans**, giving people a voice in shaping Council services, helping connect people and councillors with local service providers and with activities taking place in their neighbourhoods.

## Clean Streets, Recycling & Environment: Councillor Michael Michael

Keeping our streets and neighbourhoods clean and wellmaintained is one of this Administration's top priorities. Survey after survey of Cardiff residents puts clean streets as one of their most important issues. We agree. Clean streets are a vital part of strong and resilient communities, where people are proud of their local area and look out for one another. We are committed to continue with our neighbourhood blitz and 'deep clean' efforts and we will review our street cleansing service to make sure that we're delivering the best we possibly can for Cardiff.

But keeping Cardiff clean can't be just the Council's responsibility. It has to be the responsibility of each and every one of us. Everyone who lives, works, learns, or plays here has a responsibility to each other, and to the city, to help keep our streets clean. We want as many people as possible to contribute, by getting involved in our 'Love Where You Live' campaign, by not throwing litter in the first place, or reporting those who do. We will commit to operating a zero tolerance policy, increasing our enforcement activities and fines for the litter-throwers and fly-tippers who demonstrate a complete lack of respect for their neighbours and communities.

Cardiff is Britain's leading major city for recycling. Recycling of waste from households has already increased from 4 % to 58 % since 2001. As the city grows, more people will live in the city, more businesses will locate here and more people will visit. This will mean more waste. Furthermore, we have to meet the challenging recycling targets – set in law by the Welsh Government - of 64 % by 2020 and 70 % by 2025 if we are to avoid substantial fines. That's why we are committed to continuing the radical improvements in recycling that we've seen over the past 15 years, and to making Cardiff a worldleading city in this vital area of environmental sustainability.

Protecting our city's environment and improving our sustainability at a time of unrelenting public sector austerity will not be easy. It will mean challenging old ways of doing things, and challenging ourselves – and our citizens - to embrace change, if that means we can deliver a better service for the people of Cardiff, better working conditions for our staff, and a more resilient and sustainable capital city for Wales.

#### We will:

- Develop a **'Total Street'** approach to keeping streets and public spaces clean that join up Council services.
- Continue the successful 'Love Where You Live' campaign to support residents and community groups in taking greater responsibility for the cleanliness of their local communities.
- Apply a zero tolerance policy on fly-tipping and street littering.
- Develop a systematic proactive approach to street and public space enforcement including:
  - Implementing Public Space Protection Orders to remove anti-social behaviours.
  - Improving education and enforcement relating to litter, dog fouling and fly-tipping.
- Support the **implementation of the Clean Air Strategy** by promoting low-emission vehicles with α focus on the Council's fleet.
- Explore a programme to retrofit schools with renewable energy and develop **Sustainable Heat Network** proposals for the city.
- Deliver a Food and Street Food Strategy for Cardiff.
- Boost city recycling rates by placing a focus on education in schools, community engagement, behaviour change and through complementing recycling services.
- Improve recycling performance and tackle street litter by exploring with partners, including Welsh Government, opportunities to **introduce more sustainable food wrapping in take-away eateries**.
- Explore options for new Household Waste Recycling Centres to meet predicted growth in the north of the city and deliver new ReUse Centre facilities in partnership with the third sector.
- Explore the opportunity for greater collaboration with neighbouring local authorities on the delivery of recycling services including shared infrastructure services.
- Deliver a long-term solution to ensure adequate burial space is provided for the future that will meet the needs of an increased city population.
- Develop a sustainable and enhanced service for the kennelling and re-homing of stray dogs
- Ensure taxi users and visitors to the city experience a consistently high-quality and safe service and that **Cardiff taxi drivers are provided with a level playing field** by using our regulatory powers to support customers and providers.
- Help protect the public and ensure businesses act responsibly through the provision of the collaborative Regulatory Service.

Page 29

## Children & Families: Councillor Graham Hinchey

18



Cardiff should be a great city for all our children to grow up in. That's why this Administration is committed to investing in aspiration and life chances from an early age, particularly for those children from our city's most deprived communities or troubled families.

In the face of austerity we have invested in recruiting new social workers, and some big strides have been made in improving statutory children's services. This Administration is determined that this continues. We will focus on the most vulnerable children, particularly on making sure that children in our care system are healthy and safe, and are given every opportunity to succeed in life.

We will work to align services and funding – from across the public and third sectors – around what each individual child and family needs. In doing so, we want to see a step-change in partnership working at a community level between our social services, our schools and other public services like health and police.

Families do best when they're healthy and empowered, and are able to play an active role in community life. We will do all we can to make sure that this happens. Early intervention will be critical, making a difference in the early stages to tackle an issue before it develops and addressing Adverse Childhood Experiences. Again, this will rely on partnership working across the public sector and with our staff, citizens and communities, and building on partnerships like the Multi-Agency Safeguarding Hub.

#### We will:

- Continue to improve Children's Services and our work to attract, recruit and retain more **children's social workers.**
- Further develop effective early help for families, so that fewer children need to be looked after by the Council.
- Continue to **improve outcomes for looked after children and further enhance their experience of care**, with a particular focus on reducing the number placed out of area.
- Enhance the support for young people when they leave local authority care, making sure that they're given the opportunities to succeed, including continuing the Council's Corporate Traineeship Programme for Looked After Children.
- Pilot a 'Children First' approach to joining-up services and funding in support of children and families in a specific locality in the city.
- Improve engagement with communities at large and faith communities in particular - to improve the safeguarding of children and adults across the various communities in Cardiff.
- Implement the 'Disability Futures' Programme, remodelling services and improving outcomes for disabled children and young adults.
- Take forward 'Signs of Safety', a strengths-based, safety-organised approach to child protection casework.
- Explore the potential of a new or **discounted bus** travel scheme for young carers.

## Social Care, Health & Well-being: Councillor Susan Elsmore



How we treat people in most need of support is a real test of the values of our city. As Cardiff grows, it is more important than ever that no-one is left behind because of their circumstances and that we value and support our most vulnerable citizens. This Administration is committed to working with partners in the public and third sectors to continue to improve our services and support for our most vulnerable citizens, including older people, individuals with learning or physical disabilities, those living with mental ill-health, or substance misuse.

The way we look after older people is a message to future generations; therefore our services for older people will be a priority. Though Cardiff is a young city, as the city grows, the number of older people is also projected to rise significantly, with the numbers of over-85s expected to nearly double by 2030. Some older people will have long-term conditions and complex care needs, meaning that additional community and primary care services will be required to meet the needs. The costs of delivering social care is already bringing added pressure on public services, with a 50 % rise in costs for delivering services for older people, from  $\pounds$ 21.3m to  $\pounds$ 31.9m, between 2011 and 2016. There is no sign of these pressures relenting.

This Administration is committed to finding working solutions both to the immediate crisis and the longer-term challenges. For too long social care has been a challenge that has been placed in the 'too difficult' box. Finding solutions will mean working in ever-closer partnership with the Health Service and the third sector, joining-up our services at a community level, working closely with partners- including voluntary groups, unpaid carers and volunteers- to make sure that as many people as possible are able to receive care in their communities. This approach will also include an emphasis on re-focusing investment into prevention and promoting independent living.

#### We will:

- Provide the **highest quality of social care possible**, in practice and delivery.
- Integrate health and social care at pace and scale, strengthening our partnerships with the University Health Board and the Vale of Glamorgan Council.
- Break down barriers and join-up services at the community level by placing social care at the heart of the Council's emerging 'localities' approach.
- Deliver **state-of-the-art centres** to provide specialist dementia services and day opportunities for older people.
- Make sure that **those in vulnerable circumstances are protected from significant harm** by strengthening Adult Safeguarding arrangements.
- Support those suffering from mental ill-health by implementing and embedding the 'Time to Change' pledge.
- Support those citizens and families who live with dementia, including making Cardiff a recognised Dementia Friendly City.
- Work with our partners on a local basis to support the global movement **to end all forms of violence against women**, putting in place comprehensive services for those affected by Domestic Abuse.
- Work closely with partners to support the Identification and Referral to Improve Safety (IRIS) project.
- Work with partners to promote Public Health and **reduce** health inequality.
- Empower people to stay independent at home by further developing a full range of Preventative Services, geared towards reducing the demand pressures of an ageing population.

## Strategic Planning & Transport: Councillor Caro Wild

# CAPITAL AMBITION



As one of the UK's fastest-growing cities it is crucial that growth is well-planned, sustainable, and that its benefits are felt by everyone in the city.

Growth is a big opportunity for Cardiff – a successful city is a place where people want to live – but it will bring challenges too. This Administration is committed to making sure that Cardiff grows in a resilient way, that its communities – new and old – are well-planned and wellconnected, and that its infrastructures and public services are fit for the future.

Getting our transport system right is one of this Administration's top priorities. Tackling congestion will reduce carbon emissions and improve the quality of the air we breathe, improve people's health and support the city's economy. Transport within Cardiff is currently dominated by private car journeys. This is changing, with more and more people cycling or walking to work, catching the bus or taking the train. But it's not changing fast enough. It's time for Cardiff to go up another gear.

Each day over 90,000 people – well over a third of the city's workforce – come in and out of Cardiff from elsewhere in the Cardiff Capital region. Four out of every five come by car. This Administration wants Cardiff to be a capital city that works for Wales. Investing in a quick, reliable and sustainable transport system linking the city and the region has to be a project of national significance. We will work with our city-region partners and with Welsh Government to make sure that it happens.

#### We will:

- Work with Welsh Government and city-region partners to deliver the first phase of the Cardiff Metro, supporting a step-change in how people commute into, and travel around the city.
- Ensure that land use in the city is well-planned and well-managed through the continued implementation of the Local Development Plan, delivering **new high-quality** communities and housing through a detailed master planning approach.
- Retain Cardiff Bus in public ownership and enhance the public bus transport infrastructure:
  - Delivering bus priority measures on key corridors and development of strategic park and ride sites.
  - Developing integrated strategic transport hubs at Cardiff Central and Cardiff West, whilst exploring with partners the potential for a hub at University Hospital Wales.
  - Explore smart ticketing options, integrated with the Metro.
- Start delivering a Cardiff Cycling Strategy, which will include:
  - Phased implementation of new Cycle Super Highways.
  - An upgrade of popular routes including the **Taff Trail**, **Bay Loop and Castle Street**.
  - A review of the most appropriate **Cycle Hire** model for Cardiff, considering technology-led proposals.
- Place active travel at the heart of planning, transport and highway policy by:
- Designing **safer routes to our schools and around our communities,** ensuring every school has an active travel plan for cycling and walking.
- Rolling out more **20mph and pedestrian-friendly zones** across the city to make our streets safer and calmer.
- Shifting car-culture through initiatives such as Car Free Day, Car Sharing and Car Clubs.
- Deliver a best-practice **Clean Air Strategy**, working across Cabinet Portfolios and Council Directorates.
- Begin to address historic under-investment in our roads and footways by increasing capital investment.
- Extend enforcement of moving traffic and parking offences and deploy new technology to manage the road network, in order to improve driver behaviour and enhance the safety of our roads.
- Bring forward a Green Paper on Sustainable Transport in Cardiff.

CAPITAL AMBITION

# Investment & Development: Councillor Russell Goodway

CAPITAL AMBITION

# CAPITAL AMBITION

Cardiff has become a great place to visit and an even better place to live. It is a young and talented city, primed for economic growth. The potential is here, it just needs to be unlocked.

With an economic climate which is already hitting the most vulnerable areas hardest, in a post-Brexit Britain there should be no doubt that the capital city represents Wales' best economic opportunity. We need to make sure that opportunity is grasped.

We need to upgrade our city infrastructure - particularly its digital infrastructure – attract more inward investment, create more and better home-grown companies, and ensure a radically-improved local education system becomes the driving force behind long-term economic gain.

We need to identify the projects and initiatives that will deliver the city's ambition and ensure they translate into jobs and opportunities for the people that need them and benefit every community across the city and beyond.

We will also need to leverage the investment potential of key high-value sectors: the creative and digital industries, and financial and professional services - sectors in which Cardiff already has companies with international profile.

Our universities need to become central to our ambitions in the way that they haven't been in the past. Cardiff's vision will need to be smarter, more sophisticated, and more enterprising and will need to be underpinned by a set of fundamental principles:

- Cardiff needs to be ambitious for its people but that aspiration needs to be translated into firm and deliverable plans.
- The Council needs to ensure big city projects translate into economic prosperity, and the benefits need to be felt in all of the city's communities.
- Cardiff needs to be seen as being 'open for business'. The Council needs to actively engage with business and embrace the full potential of public private partnership which has served the city so well in the past.
- Cardiff's role as the driver of the city-region economy must be promoted and exploited - for the benefit of Cardiff and its surrounding areas.
- Cardiff must continue to be that outward looking, international city it has always been, acting as the connecting point between Wales and the world.
- Cardiff's high skills base needs to be translated into higher value jobs and higher wages.

#### We will:

- Prioritise the delivery of a new **Multi-Purpose Indoor Arena** in the best possible location to ensure it can attract the premier national and international events.
- Set a refreshed vision for Cardiff Bay as a leisure destination, by securing a new visitor attraction, with the possible creation of a permanent "beach style" facility and revitalising the strategy for the International Sports Village.
- Grow the city centre as a location for businesses and investment, including:
  - Completing a new business district and gateway to Wales to the north and south of Cardiff Central Station.
  - Delivering a new transport interchange which will be at the heart of the Cardiff Metro.
  - Creating new shared spaces for pedestrians, cyclists and vehicles throughout the city centre.
- Work with developers to bring forward plans for the regeneration of Dumballs Road.
- Launch a new Industrial Strategy for East Cardiff, aligned to the completion of the Eastern Bay Link.
- Expand Cardiff's 'Knowledge Corridor' by working with partners to secure further investment into the Maindy Park campus, Heath Hospital, the proposed new Velindre Hospital and the GE Innovation Park at Coryton.
- Act as an advocate for the Real Living Wage initiative, with the objective of securing its adoption by the city's employers.
- Explore with partner organisations the **establishment of community-based social enterprises** to support the Council's estate management and other support services.
- Establish a City Business Forum to help influence the development and implementation of the Council's investment and development agenda.
- Create more opportunities for apprenticeships, work placements and jobs by working with the business community, schools and young people.
- Bring forward a business-led strategy designed to address the backlog in maintenance of the city's most **historic buildings** and equipping them with the technology required to enable us to find new uses which will contribute to the delivery of the Council's economic development agenda.
- Work with the private sector and third sector partners to expand and improve the start-up and incubator space available for new small and medium-sized enterprises in Cardiff.
- Work with national institutions to create an economic strategy that recognises the economic development potential of sport and culture.

# Culture & Leisure: Councillor Peter Bradbury

Omega

26

mega

# CAPITAL AMBITION



People love living in Cardiff. One of the main reasons is the excellent culture, shopping and sport that our city has on offer. Cardiff was ranked by its own citizens as being in the top 3 cities in Europe for cultural venues, shopping and public spaces and amongst the best for sports facilities, parks and green spaces. Despite the big budget challenges we face, this Administration is determined to make sure this doesn't change. This will mean doing things differently, working more closely with partners and community groups, and crucially, being more inventive and creative with our assets.

Cardiff is one of the greenest capital cities anywhere in Europe. We're lucky to have Bute Park right in the heart of the city centre and we're proud that for the first time 10 of our city's parks were awarded green flag status last year. This Administration knows how much our residents value our city's parks, and we will do all we can to keep them great in the face of budget cuts. Our blue spaces are something to be proud of too; and we will bring forward exciting plans for the future of Cardiff Bay.

Hosting the Champions League Final – 2017's biggest global sporting event - was brilliant for Cardiff, and for Wales. We've shown, yet again, that our capital city can deliver on the biggest stage. It was a great team effort. Next year the Volvo Round the World Yacht Race will stop in Cardiff for the first time in its history; returning to Britain for the first time in 12 years. We need more events like these. They are vital to our economy and to what makes Cardiff a great place to live, work and study.

#### We will:

- Attract more major events to the city, building on the success of the Champions League Final.
- Bring forward significant improvements in the visitor experience of Cardiff Bay, Alexandra Head and Mermaid Quay, building on Cardiff's unique industrial heritage.
- Drive up attendances across the Council's venues and attractions, competing with and beating our commercial competitors.
- Work with partners to explore a bid for **European Capital** of Culture.
- Deliver the **Creative Cardiff** partnership with Cardiff University.
- **Continue the Cardiff Contemporary** initiative with the city's arts community.
- Secure the future of live music in Womanby Street by working with the city's business and arts communities.
- Work with partners to develop an ambitious Cardiff Sport and Physical Activity Strategy, focussing frontline services on increasing participation in sport and physical activities and unlocking continued support for sporting, play and physical activity facilities, particularly in our city's most deprived communities.
- Develop an initiative to encourage a more **proactive public approach to street and front garden planting**, **pocket parks** and informal green spaces.
- Protect and enhance Cardiff's parks, green space and usable open space by creating a more **commercial and self-sustaining approach**. Major new improvement plans will focus on Roath Park, Forest Farm as well as other locations.
- Further develop an ambitious network of "Friends of" and volunteer groups through a range of partnerships and programmes to maximise the social value of citizen participation.
- Work in partnership to **return sailing to Llanishen Reservoir.**

This page is intentionally left blank

# CARDIFF COUNCIL CYNGOR CAERDYDD



# CABINET MEETING: 6 JULY 2017

# APPOINTMENT OF ASSISTANTS TO CABINET MEMBERS AND MEMBER CHAMPIONS

# **REPORT OF THE CHIEF EXECUTIVE**

# AGENDA ITEM: 3

### PORTFOLIO : LEADER (COUNCILLOR HUW THOMAS)

#### Reason for this Report

1. To consider the appointment of Assistants to Cabinet Members (or Cabinet Assistants) and Member Champions.

#### Background

2. Article 7.5 of the Council's Constitution relates to the appointment of Assistants to Cabinet Members, or alternatively referred to as 'Cabinet Assistants', and provides that:

"The Cabinet may appoint Councillors to act as assistants to the Cabinet as the Cabinet considers reasonably necessary and appropriate. Their role will be:

- (a) to assist the Cabinet collectively;
- (b) to liaise with the Chairs and members of relevant Scrutiny Committees; and
- (c) to act as observers at meetings of the Cabinet or a committee of the Cabinet

in accordance with the detailed Role Description set out in Appendix A.

Assistants to the Cabinet may not vote on any matters before the Cabinet, neither may they substitute for a Cabinet Member at a meeting of the Cabinet nor in any decision-making role."

- 3. In order to widen member participation in Council business and provide additional support to Cabinet portfolios, on 15 May 2014, the Cabinet agreed to create three unremunerated Deputy Cabinet Member positions and approved a generic role description. Appointments to these positions were made subsequently by the Cabinet in June 2014.
- 4. The Council's Constitution Committee also considered the Deputy Cabinet Member appointments and the provisions of Article 7.5 of the

Constitution in June 2014. The Committee expressed some concern that the designation of 'Deputy Cabinet Member' may be misleading as the post-holders are not able to fully deputise for Cabinet members. The Committee therefore resolved to retain the title of 'Assistants to Cabinet Members' as used in the Constitution. As a result, in June 2015, the Cabinet revised the positions and approved three Assistant to Cabinet Member appointments.

- 5. The Cabinet report of 15 May 2014 also considered the role of Member Champions. These are elected members who, in addition to their other Council responsibilities, make sure that the policy issues that they are championing are taken into account when council policy is being developed and decisions are made. Member Champion roles usually exist to provide a voice for traditionally under-represented groups or raise the profile of certain issues to ensure that they are fully considered in policy and decision-making.
- 6. The Council has for some time allocated Member Champion roles for a particular policy area or issue to individual Cabinet Members on the basis of their respective portfolio responsibilities. In addition, the role of the Member Support & Development Champion has been undertaken historically on a non-executive basis by the Chair of the Democratic Services Committee.
- 7. On 15 May 2014, the Cabinet agreed a framework within which Member Champions could successfully contribute to more effective policy and decision making across the Council. The Cabinet also took the decision to invite expressions of interest from non-executive Members to serve as Member Champions and to enable appointments to be made by the Council. Subsequently, on 24 July 2014, the Council agreed to establish the following three non-executive Member Champion roles, which remained in place until the end of the 2016/17 municipal year:
  - Community & Food Growing
  - Cycling & Sustainable Transport
  - Diversity & Equality

### Assistants to Cabinet Members (or Cabinet Assistants)

- 8. It is proposed that the following four Councillors be appointed as Assistants to Cabinet Members and it is expected that they will be referred to as the 'Cabinet Assistant' for their respective area of responsibility:
  - Citizen Engagement Councillor Dilwar Ali
  - Community Engagement Councillor Jennifer Burke-Davies
  - Local Environment Councillor Jane Henshaw
  - Youth Services Councillor Ashley Lister
- 9. A copy of the current role description for Assistants to Cabinet Members (or Cabinet Assistants), which was agreed by the Council on 20 October 2016 and which is appended to Article 7 of the Council's Constitution, is

attached as **Appendix A** to this report. The role description will be provided to all new post-holders in order to assist in clarifying their roles and responsibilities in the support of the Cabinet collectively. The Cabinet will seek to review these roles from time to time in order to reflect the work that has been completed by individual Assistants to Cabinet Members (or Cabinet Assistants) and any future priorities.

### Member Champions

- 10. The role of a Member Champion will vary according to the area/issue that is being championed and how the authority functions. For example, a Member Champion or Lead Member role can be undertaken by either the relevant Cabinet Member or by an appointed non-executive member. In addition, there is usually no defined role description or responsibilities for each specific Member Champion role. However, on 19 December 2013 and 22 October 2015 (updated version), the Council agreed to adopt the Welsh Local Government Association (WLGA) generic role description and person specification for Member Champions, as set out in **Appendix B** to this report. In order to clarify the roles and responsibilities of Member Champions, the Council may wish to consider including this role description (or similar) within the Constitution. It is therefore proposed that the role description for Member Champions be referred to the Constitution Committee for further consideration.
- 11. As noted previously in paragraph 5 of this report, it is customary for Member Champion roles to be created to provide a voice for traditionally under-represented groups and/or raise the profile of certain issues. However, as important issues become mainstreamed, it is appropriate that the Cabinet can exercise the discretion to absorb the role of "champion" into the relevant Cabinet portfolio responsibilities. This is important as there will be a need to review and refresh the number of Member Champion roles over time. The obvious concern is that a proliferation of Member Champions will render the role meaningless if there is no mechanism to identify where having a distinct "champion" can add most value.
- 12. A number of Member Champion or Lead Member roles, as listed below, were either agreed formally during the last administration or designated to Cabinet Members due to both their individual and collective responsibility for the various areas/issues:
  - Anti-Poverty
  - Anti-Slavery & Ethical Employment
  - Armed Forces
  - Biodiversity
  - Carers
  - Children & Young People
  - Community Benefits
  - Community & Food Growing
  - Cycling & Sustainable Transport

- Dementia
- Diversity & Equality
- Domestic Abuse
- Health & Safety
- Homelessness
- Night Time Economy
- Older Persons
- Risk (Management)
- 13. It is therefore proposed and considered appropriate that any Member Champion or Lead Member roles including, but not limited to, those set

out above – should be absorbed or mainstreamed into the responsibilities of the relevant Cabinet Member, not least as many of the issues championed are now mainstreamed effectively within Cabinet portfolio responsibilities. The Cabinet would retain the discretion to allocate or reallocate any Member Champion or Lead Member roles as they consider appropriate in accordance with individual Cabinet member portfolio responsibilities.

- 14. The Cabinet may also consider the nomination of non-executive members to the role of Member Champion, as considered appropriate, with any future appointments to be approved by the Council.
- 15. Any Member Champions appointed by the Council will need to recognise and work effectively within the political management and executive working arrangements agreed by Council. They also have no decision making powers; may not commit the Council to any course of action or the deployment of any Council resources; and do not attract a Special Responsibility Allowance. Non-executive Member Champions have also, to date, been invited to provide Annual Reports on their work to Full Council on an annual basis.

### **Reasons for Recommendations**

16. To approve the appointment of four Assistants to Cabinet Members (or Cabinet Assistants); to enable the mainstreaming of Member Champion or Lead Member roles into relevant Cabinet portfolio responsibilities; and to allocate/reallocate any specific Member Champion roles to either executive or non-executive members for appointment by Council, as considered appropriate.

### Legal Implications

### Assistants to Cabinet Members

17. As part of its executive arrangements, the Council is able to provide for Assistants to Cabinet Members (also sometimes referred to as Deputy Cabinet Members) to be appointed to assist the Cabinet. The National Assembly for Wales' Statutory Guidance on Executive Arrangements (SI 2006/56) states as follows:

4.29 Local authorities will be free to determine whether to have deputy cabinet members but should they so decide, those deputies will be unable to substitute for a cabinet member at a cabinet meeting nor vote on behalf of the cabinet member for whom they deputise. Cabinet members cannot delegate decision-making power to individual elected members outside the cabinet. An executive, therefore, is not able to have formal substitute or deputy members. A separate executive is designed to increase transparency and accountability. Allowing formal substitution could cloud accountability. Since deputies cannot play a formal role in the decision-making process, their role, if appointed, would be a support and advisory one which could have a representational element.

- 18. The Council's Constitution, Article 7.5 ('Assistants to Cabinet Members'), set out in paragraph 2 of the report, allows the Cabinet to appoint such Assistants to Cabinet Members as it considers reasonably necessary, details their role (in line with the statutory guidance), and specifically confirms that 'Assistants to the Cabinet may not vote on any matters before the Cabinet, neither may they substitute for a Cabinet Member at a meeting of the Cabinet nor in any decision making role.'
- 19. In considering appointments, Cabinet should note that an Assistant to a Cabinet Member should not be a member of a Scrutiny Committee which scrutinises his or her Cabinet Member's portfolio. This is because the Members' Code of Conduct expressly provides that a Member will have a prejudicial interest in any item of business at a Scrutiny Committee which relates to a Cabinet decision or action taken at the time that Member was a member of the Cabinet (Code, Rule 13.1). A Cabinet Assistant may, however, be a member of a Scrutiny Committee which has no responsibility for the scrutiny of his or her Cabinet Member's portfolio. This is expressly incorporated into the Cabinet Assistants' Role Description, which is appended as (Appendix A to Article 7 in the Constitution and) Appendix A to this report.

### Member Champions

- 20. Members will note from the body of the report that the role of a Member Champion is, in addition to other Council responsibilities, to advocate on behalf of the issues they are championing, aiming to ensure these issues are taken into account when council policy is being developed and decisions are made, as more fully set out in the approved Role Descriptions last considered by Council in October 2015 (Appendix B to this report). Member Champions have no decision making powers; may not commit the Council to any course of action or commit Council resources; do not attract a Special Responsibility Allowance; and are required to work within the political management and executive working arrangements agreed by Council.
- 21. The role of a Member Champion may relate to functions which are broadly the responsibility of the Cabinet or the Council or both, depending on the policy area or issue being championed. As the Member Champion role bears no formal decision making powers, any Member (a Cabinet member or a non-Cabinet member) may be appointed to the role. However, where a Member Champion role closely relates to a particular executive portfolio area, then it may be considered pragmatic for the relevant Cabinet member to undertake that Member Champion role. Accordingly, this report recommends the assimilation of the Member Champion roles listed in paragraph 12 into the responsibilities of the relevant Cabinet member.
- 22. The appointment of Member Champions is a matter for full Council, but Cabinet may make recommendations to full Council in this regard.
- 23. The Constitution currently makes no reference to Member Champions. In order to clarify the roles and responsibilities of Member Champions, this report recommends that the Constitution Committee be asked to

consider incorporating relevant provisions, such as the Member Champion Role Description appended at Appendix B, into the Constitution.

#### Financial Implications

24. As stated in the body of the report, neither the Member Champion nor the Cabinet Assistant roles attract a Special Responsibility Allowance. Therefore, there are no direct financial implications arising from this report.

### RECOMMENDATIONS

Cabinet is recommended to:

- 1. approve the appointment of four Assistants to Cabinet Members (or Cabinet Assistants), as set out in paragraph 8 of this report;
- 2. agree to absorb and mainstream the Member Champion or Lead Member roles set out in paragraph 12 of this report within relevant Cabinet portfolio responsibilities and to allocate/reallocate any specific Member Champion roles to either executive or non-executive members for appointment by Council, as considered appropriate; and
- 3. agree to ask the Constitution Committee to consider incorporating provision for Member Champions within the Council's Constitution.

### PAUL ORDERS

Chief Executive 30 June 2017

The following appendices are attached:

- Appendix A: Assistant to Cabinet Member Role Description (Constitution, Article 7, Appendix A)
- Appendix B: Member Champion Role Description (approved by Council in October 2015)

The following background papers have been taken into account:

Council Report, 20 October 2016 – Assistants to Cabinet Members Cabinet Report, 18 February 2016 – Appointment of Assistant to Cabinet Member Council Report, 13 October 2015 – Member Champions Annual Reports Cabinet Report, 11 June 2015 – Assistant Cabinet Members Council Report, 24 July 2014 – Member Champions Cabinet Report, 12 June 2014 – Deputy Cabinet Members Appointments Cabinet Report, 15 May 2014 – Deputy Cabinet Members and Member Champions

### ASSISTANTS TO CABINET MEMBERS – ROLE DESCRIPTION

- 1 Assistants to Cabinet Members are Members appointed by the Cabinet to work with a Cabinet Member or Cabinet Members and assist them with any function except decision-making subject to the limitations below.
- 2 This includes taking forward particular projects or programmes. Most Assistant posts will range across the functions of the Cabinet Member but it is a matter for each individual Cabinet Member, after discussion with the Leader of the Council, to establish any limits or conditions on the ways in which the Assistant will operate. Any limitations on the role of Assistant which the Cabinet Member wishes to impose should be a matter of record, to be copied to the Leader of the Council and the Monitoring Officer.
- 3 The role of Assistant to Cabinet Member does not attract a special responsibility allowance.
- 4 Assistants to Cabinet Members may:
  - (a) Undertake specific task, research and investigations and attend conferences, seminars and meetings, as requested by the Cabinet Member, so as to keep abreast of current policy and development initiatives.
  - (b) Attend Cabinet Briefings on behalf of a Cabinet Member.
  - (c) Attend (but not vote) at Cabinet meetings on behalf of a Cabinet Member.
  - (d) Attend formal and informal functions on behalf of a Cabinet Member, except for official openings or ceremonies or events where a formal speech is required, in which case, in the event of the absence of the Cabinet Member, the Lord Mayor or another Cabinet Member will normally represent the Council.
  - (e) Formally speak at events and functions on issues within his or her area of responsibility, where the Assistant has received a specific named invitation to speak.
  - (f) Liaise with non-executive members in order to ensure that the Cabinet Member is fully aware of issues which are concern to Members.
  - (g) Appear before a Scrutiny Committee where the Cabinet Member cannot attend or where the Assistant has focused on the particular project or programme. (However, the Scrutiny Committee may also request the Cabinet Member to attend on a further occasions).
  - (h) Be a member of a Scrutiny Committee which does not relate to his or her Cabinet Member's portfolio.

- (i) Be a member of a Scrutiny Task and Finish Group.
- 5 However, an Assistant to a Cabinet Member cannot:
  - (a) Take decisions
  - (b) Deputise for a Cabinet Member at Council Meetings
  - (c) Be a member of the Scrutiny Committee which scrutinises his or her Cabinet Member's portfolio.

### Member Champion Role Description

### 1. Accountabilities

To Full Council

### 2. Role Purpose and Activities

### Within the Council

- To promote the interest being championed within the Council's corporate and service priorities
- To promote the needs of the client group represented in the interest to the decision makers within the council
- To work with the decision makers in the Council to establish strategies/ policies/work plans connected with the interest
- To maintain an awareness of all matters connected with the interest
- To contribute to good practice and the continuous improvement of services and functions related to the interest
- To engage with members in matters related to the interest such as attending Overview and Scrutiny/Cabinet /Full Council meetings etc.
- Raising awareness of and taking a lead role in the development of all members and officers in relation to the interest

### In the Community

- To raise the profile of the interest in the community
- To engage with citizens and community groups in matters related to the interest
- To lead and support local initiatives related to the interest

### 3. Values

- To be committed to the values of the Council and the following values in public office:
  - Openness and transparency
  - Honesty and integrity
  - Tolerance and respect
  - Equality and fairness
  - Appreciation of cultural difference
  - Sustainability
  - Inclusive leadership

### Within the Council

- Understanding of the area of interest being championed in terms of council strategies and policy, good practice, improvement and national agendas and the needs of the client group
- Ability to engage with a range of members and officers around the area of interest and listening to requirements
- Ability to advocate on behalf of the area of interest within the council

### In the Community

- Understanding of the needs of the community in relation to the interest
- Ability to engage with citizens and community groups in matters related to the interest.
- Ability to lead and support local initiatives related to the interest.
- Ability to represent the position of the council to the community in relation to the interest.



# A Report of the Children & Young People Scrutiny Committee

# FEMALE GENITAL MUTILATION (FGM) February 2017



County Council of The City and County of Cardiff

# CONTENTS

CHAIR'S FOREWORD	1
INTRODUCTION	2
KEY FINDINGS	4
RECOMMENDATIONS	12
EVIDENCE	15
Definition of FGM	15
Types of FGM	15
Legislation Governing FGM	16
FGM Protection Orders	18
Policy & Guidance on FGM	22
Role of BAWSO	24
Current FGM Processes	26
National Training Frameworks	26
National Awareness Raising Frameworks	28
Evidence Gathering Session 1: 31 January 2017	29
Evidence Gathering Session 2: 16 February 2017	33
INQUIRY METHODOLOGY	38
LEGAL IMPLICATIONS	39
FINANCIAL IMPLICATIONS	39
COMMITTEE TERMS OF REFERENCE	40

# CHAIR'S FOREWORD

I was very pleased to take part in the FGM Task and Finish Group of the Children and Young People Scrutiny Committee as this issue has long been a concern of committee members.

FGM has been illegal in the UK since 1985 with recent legislation in the Female Genital Mutilation Act 2003.Yet while there has been much good work undertaken to tackle FGM, the Task and Finish short scrutiny inquiry set out to ascertain the scale of the problem in Cardiff and to identify how the issue is being addressed. Our findings concluded that there is much work still to be done, not least in data collection and in intelligence sharing. We hope that that our report will highlight the need to provide ongoing support to the agencies involved in tackling this matter.

I should like to thank Alison Jones, Principal Scrutiny Support Officer for her invaluable support in this important inquiry and my fellow committee members for their commitment to this scrutiny.



Councillor Dianne Rees Chair, FGM Task & Finish Group

# INTRODUCTION

- Female Genital Mutilation (FGM) is illegal in the UK. In England, Wales and Northern Ireland, civil and criminal legislation on FGM is contained in the Female Genital Mutilation Act 2003 (the act). In Scotland, FGM legislation is contained in the Prohibition of Female Genital Mutilation (Scotland) Act 2005. The Female Genital Mutilation Act 2003 was amended by sections 70-75 of the Serious Crime Act 2015.
- 2. The World Health Organisation (WHO) defines FGM as all procedures (not operations) which involve partial or total removal of the external female genitalia or injury to the female genital organs whether for cultural or other non-therapeutic reasons (WHO, 1996). Details of the practice are set out in the Evidence Section on page 14 below.
- During the development of its 2016/17 work programme, the Children & Young People Scrutiny Committee agreed to undertake a short scrutiny inquiry into Female Genital Mutilation (FGM). The aim of the Inquiry was to:
  - Identify the scale of the problem in Cardiff.
  - Identify options to improve awareness of FGM across professional and ethnic minority groups.
  - Improve the training of professionals who may come into contact with FGM.
  - Ascertain what work is being undertaken in the wider community and schools.
  - Identify ways to improve the operation of the FGM clinical pathway including proposals for an all wales FGM clinic.
  - Improve the collection and robustness of FGM data across Cardiff.

- 4. It was agreed that a Task & Finish Group be established to undertake this inquiry. Members of the Task & Finish Group were:
  - Councillor Dianne Rees (Chair)
  - Councillor Lynda Thorne
  - Councillor Heather Joyce
  - Karen Dell'Armi (Parent/Governor Co-optee)
  - Patricia Arlotte (Roman Catholic Co-optee).
- 5. The Inquiry took place during January and February 2017. The following report sets out the key findings and conclusions arising from this Inquiry, as well as a number of recommendations arising from the evidence gathered.

# **KEY FINDINGS**

Overall, the Inquiry concluded that there had been a lot of work undertaken at operation level in relation to tackling FGM in Cardiff. However, there were a number of key issues that Members agreed needed to be addressed. These are as follows:

# Strategic, Joined-Up Working

KF1. Members were satisfied that systems, processes and procedures were in place to deal with any FGM disclosures. However, it was not apparent during the Inquiry that partners were working together strategically. There did not appear to be a lead agency responsible for FGM, and whilst Members agreed there were many pockets of proactive, effective working practices, individually and across some partner organisations, there appeared to be a lack of coordinated working across all partners.

For example, whilst there was evidence of training, education and awareness raising within Health, Crown Prosecution Service, BAWSO, Cardiff Council and South Wales Police, there did not appear to be a coordinated package that could be used across all these organisations, delivering a consistent message. In addition, there was no evidence of a partnership group covering the Cardiff area, to synchronise work, pool resources, develop strategies and action plans etc.

# Data/information in relation to FGM

KF2. During the Inquiry, one of the main issues of concern was the availability of intelligence. Whilst it was acknowledged that good reporting mechanisms are in place, lack of data was an issue. Members were unable to ascertain a consistent, coordinated data set on the numbers of FGM cases, including the type of FGM and an age breakdown. Members felt that this data was critical in identifying the scale of the problem within Cardiff, and presented the Task Group with significant difficulties during their deliberations. In addition, Members were unable to identify whether numbers reported were duplications or whether they were old or new cases. This had also been an issue for community members who had voiced their concerns about the reality of the problem within Cardiff.

Health provided the Inquiry with the number of FGM cases that had been referred to the Welsh Government between October and December 2016. Within Cardiff, 20 cases had been identified, and these had come via the safeguarding MASH and the All Wales Clinical Pathway. No further details were available at the time.

The Crown Prosecution Service reported that there was one potential case of FGM (Type 2) being investigated in Cardiff. No prosecutions had taken place.

- KF3. Another issue of concern arising from the Inquiry was that of the transient population in the area, and the lack of data on population profiles. Members and witnesses all agreed that there had been issues with statistics, including census data. It was agreed that local statistics were needed.
- KF4. The Crown Prosecution Service (CPS) informed the Inquiry that an FGM task Group is being set up with the Police and Health to look at data sets and look at how the agencies can work together to improve data collection and avoid duplication. The CPS stated that Bristol already have good systems in place in collecting and reporting FGM cases and they would be looking at this as part of the Task Group work.

# Challenging Cultural/Belief Conventions

KF5. The Inquiry heard how FGM was very complex and linked intrinsically with a community's belief system and culture. Members heard case studies and anecdotal evidence from professionals and via community meetings held in Grangetown, which highlighted the difficulties faced by women and girls within their communities.

The Inquiry identified that currently, The Black Association of Women Step Out (BAWSO) is a key organisation in working within communities. BAWSO stated that the focus of their work in this area was under the wider umbrella of positive parenting, challenging the paradigms within the community, but not just focusing on FGM. BAWSO stated that newly arrived community members may not be aware that it is illegal, and those established communities view it as a manifestation of their wider culture.

- KF6. In addition, BAWSO reported that they had encountered different levels of desire to engage with them. For example, they reported that the Sudanese community were very open to engaging with them; but they had encountered difficulties with those from Sierra Leone and the Gambia.
- KF7. The Inquiry acknowledged the need to avoid stigmatisation or victimisation within communities. BAWSO stated that what was most important was that women did not want to be defined by FGM. It was imperative that a trusting environment is established and a sensitive approach. It agreed that communities need to be involved and updated regularly on legislation relating to FGM, especially those communities that are relatively "new" within Cardiff, and that community work needs to be bottom up, community led. Currently, it was agreed that it was more top down.

BAWSO informed the Inquiry that they had been engaged with 788 families in the past three years. This work ranged from awareness raising to 1-1 support.

# <u>Training</u>

- KF8. Members were informed of a wide range of training that had been undertaken with a range of professionals in Cardiff and Wales. This included:
  - Crown Prosecution Service (CPS) delivering training to Dyfed Powys Police; CPS lawyers all provided with aide memoirs linking behaviour and legislation;
  - All South Wales Police Officers trained in recognising signs of FGM;
  - FGM training within maternity services were in place;
  - A wider ranging training programme in Health planned for DOSH (Integrated Sexual Health); SARC (Sexual Assault Referral Centre); Gynaecology; Maternity; and safeguarding. Once this had been delivered, "train the trainer" sessions would be established.
  - Social Services Staff in assessment and safeguarding.
- KF9. In addition to other Health training programmes, the Inquiry identified the need for training for GPs. Whilst it was acknowledged that training would be rolled out based on areas of higher levels of Black and Minority Ethnic (BME) communities, it was also imperative to identify and work with GPs in areas where there were emerging new arrivals in communities (for example, Llanrumney), to ensure that the message is with GPs within the earliest timeframe possible.
- KF10.Members also highlighted the need for training within schools at both primary and secondary level. Members felt that FGM training across all those connected with the school, including attendance officers, youth workers and at teacher training level should be implemented.

# Awareness Raising/Education

- KF11. The Inquiry agreed that there had been a proactive, sustained training and awareness-raising programme in place over a number of years and this should be commended. This included:
  - Awareness raising within the Somali community, where it was reported that approximately 90% of this community had engaged in some form of education. The awareness-raising programme included details on how to report and who to report to.
  - BAWSO and the NSPCC youth projects in Mary Immaculate and Fitzalan Schools.
  - Posters within every GPs surgery in Wales (with NSPCC, Welsh Government and BAWSO);
  - "Voices" DVD used in schools etc;
  - Work with airports at key times of the year;
  - Work with Cardiff University medical students to make FGM part of their studies;
  - Work with trainee social workers to make FGM part of their studies.

Upcoming work will include:

- From 1 April 2017, BAWSO increasing awareness raising work within schools;
- CPS recommending that FGM and other forms of honour-based violence be included on the national curriculum, which was currently being reviewed and implemented in 2020.

In addition, BAWSO and the CPS also stated that they would like to have FGM community champions in place, who would be available to undertake peer-to-peer work with communities and bring together harder to reach individuals and groups.

# Reporting FGM Cases

KF12. The Inquiry identified the obligations and routes into reporting FGM (via the Section 47 pathway), and Members were satisfied that effective processes and procedures were in place to deal with FGM cases.

The Inquiry concluded that there are systems in place for the reporting / monitoring of "at risk" families and girls, and should a family (for instance) take a long "family holiday", this would be followed up. However, the Task Group would like to see a further move towards developing a more proactive, preventative approach to those at risk from FGM.

In addition, Health reported that, within maternity services, a mandatory question on FGM is asked across all ethnicities.

# Protocols/Procedures/Policies

- KF13. Much of the work governing FGM was already in place via legislation and national policy and practice, and Members were satisfied that locally, any cases of FGM would be dealt with effectively and sympathetically. However, Members were concerned about ongoing budget / financial pressures that may affect this. For example, the FGM Pilot Clinic had yet to receive funding, and BAWSO reported a reduction in charitable funding that would have a significant impact in relation to the work they do.
- KF14. The Inquiry Team were informed by the CPS that the protocol in relation to FGM was being updated, and the new protocol will have more detailed requirements, particularly regarding notification; decision-making; and reporting.
- KF15. The Inquiry concluded that there was a need for a clear pathway to be put in place that could be used to reach out to all professionals, and used widely as part of the education and awareness raising activities, as well as

ensuring that the community know where to go to get help, advice or support.

- KF16. The Inquiry Team were also informed that the CPS, as part of its FGM Task Group work would be to develop a Five Year Strategy covering FGM, and that an Action Plan would be part of this.
- KF17. The Inquiry was also informed of work currently being undertaken between Swansea Council and BAWSO in addressing FGM. Swansea Council had supported BAWSO both in terms of partnership working and funding.

# All Wales FGM Clinic

KF18. The Inquiry were informed that a dedicated FGM clinic had been approved to run within the CHAP (Cardiff Health Access Practice) at Cardiff Royal Infirmary. The Clinic would run once a week on a 12 month trial period, but, as yet, is not funded. £60,000 was needed for the pilot. The service would provide physical and psychological help. Members agreed that they would support the bid and that this will be one of the key recommendations arising from this Inquiry.

# Funding Issues

- KF19. Funding for the FGM Clinic had been highlighted as a particular concern during the Inquiry.
- KF20. In addition, funding was an issue for BAWSO. Some of its charitable funding had come to an end and currently, nobody is funding some of the proactive work they have undertaken. A lot of what they currently do is based on the goodwill of volunteers. Lack of funding has affected the amount of work they are currently able to undertake. Members were

particularly concerned about how this would affect the work required in new and emerging communities within Cardiff.

# RECOMMENDATIONS

It is recommended that the following recommendations are commended to the Cabinet and other key partners for consideration. The recommendations should be reported back to this Scrutiny Committee within 6 months, unless otherwise stated.

# Recommendations to the Cabinet:

- R1. It is recommended that the Council take a lead role in establishing a local partnership group to address FGM in Cardiff (*supported by KF1*). This group should be responsible for the strategic and operational overview of FGM. This will include:
  - Data collection and intelligence gathering (KFs 2-4).
  - Linking with partners and communities to play a more proactive role in:
    - Community engagement (KFs 5-7).
    - A coordinated training package across all professionals (KFs 8-9).
    - Coordinated Awareness Raising and Education Programme. approach to professionals; communities affected by FGM; wider community generally (*KF 11*).
    - Training and awareness raising/ education in all schools, including teacher training, attendance officers etc. (KFs 10-11).
    - Development of Protocols and Pathways (KFs 14-15).
    - Development of an FGM Strategy and Action Plan (KF 16).
    - Support for the FGM Clinic Trial (KF 18).
    - Work with partners to explore funding streams for delivering the above *(KFs 19-20).*

- Explore spreading the work amongst partners and other third sector organisations, to relieve the pressure on BAWSO, both in terms of financial and time constraints they currently find themselves with *(KF19).*
- R2. It is recommended that the Council play a key role in the Crown Prosecution Service / BAWSO led FGM Task & Finish Group to address improved data collection/reporting and local intelligence (*KFs 2-4*); and the FGM Strategy and Action Plan (*KF16*).

# Recommendation to the Crown Prosecution Service and BAWSO:

- R3. The FGM Task & Finish Group report back to this Scrutiny Committee within 12 months on its findings in relation to the following:
  - Identifying, developing and implementing a system for the collection of FGM data that can be used and shared across all partners. This should include breaking down the data into type of FGM procedure, age profiles, ethnic origin, number of re-referrals etc.
  - Work across all partners to develop statistics in relation to the local population, to identify the range of communities in Cardiff.
  - Evaluate the approach used in Bristol as a potential benchmark for kick starting this process.
  - Development of an FGM Strategy and Action Plan.

Supported by KFs 2-4; 16

# Recommendation to the Children & Young People Scrutiny Committee:

R4. It is recommended that this Scrutiny Committee write a letter of support for the FGM Clinic Pilot, based on the findings from this Inquiry *(KF18).* 

# EVIDENCE

### Definition Of FGM

The World Health Organisation (WHO) defines FGM as *all procedures (not operations) which involve partial or total removal of the external female genitalia or injury to the female genital organs whether for cultural or other non-therapeutic reasons* (WHO, 1996).

### Types of FGM

FGM (sometimes called Female Circumcision) is a traditional practice, which takes three main forms:

### Type 1 – Circumcision (Sunna)

This is the least severe form of FGM and involves the removal of the hood of the clitoris preserving the clitoris itself. This type of operation is also known as Sunna, which means 'tradition' in Arabic.

### Type 2 – Excision (Clitoridectomy)

It involves the partial or total removal of the clitoris together with parts of the whole of the labia minora (small lips which cover and protect the opening of the vagina and the urinary opening). After the healing process has taken place, a large scar tissue forms to cover the upper part of the vulva region.

### Type 3 – Infibulation (also called Pharaonic Circumcision)

This is the severest form of FGM. The term 'infibulation' is derived from the name given to the Roman practice of fastening a 'fibular' or 'clasp' through the large lips of their wives genitalia in order to prevent them from having illicit sexual intercourse. In infibulation, the clitoris, the whole of the labia minora and the internal parts of the labia majora (the outer lips of the genitals, which lubricate the inside of the skin folds to prevent soreness) are removed. The two sides of the Vulva are then sown together with silk, catgut sutures, or thorns leaving only a very small opening to allow for the passage of urine and menstrual flow.

## Type 4 – Unclassified

This includes all other operations on the female genitalia including pricking, piercing, and stretching of the vulva region, incision of the clitoris and/ or labia, cauterisation by burning the clitoris and surrounding tissues, incisions to the vaginal wall, scraping (anqurya cuts) or cutting (gishiri cuts) of the vagina and surrounding tissues.

## Legislation Governing FGM

FGM is illegal in the UK. In England, Wales and Northern Ireland, civil and criminal legislation on FGM is contained in the Female Genital Mutilation Act 2003 (the act). In Scotland, FGM legislation is contained in the Prohibition of Female Genital Mutilation (Scotland) Act 2005. The Female Genital Mutilation Act 2003 was amended by sections 70-75 of the Serious Crime Act 2015.

## UN Convention of the Rights of Child

Articles 6, 19, 36 and 39 all are relevant to the protection of Children from FGM.

## Children Act 2004

Section 11 of the Children Act 2004 places a duty on all professionals "to safeguard and promote the welfare of children". This includes councils, schools, the police and health professionals. All have a role in ensuring that women and girls are protected.

## The Social Services and Well-being (Wales) Act

This helps all services work together to make sure that children and young people enjoy healthy, happy lives and from April 2016 it places a duty on everyone to report when they have concerns that a child might be at risk or experiencing abuse or neglect.

## Criminal law in England and Wales

Under section 1 of the Female Genital Mutilation Act 2003, a person is guilty of an FGM offence if they excise, infibulate or otherwise mutilate the whole or any part of a girl's or woman's labia majora, labia minora or clitoris. To excise is to remove part or all of the clitoris and the inner labia (lips that surround the vagina), with or without removal of the

labia majora (larger outer lips). To infibulate is to narrow the vaginal opening by creating a seal, formed by cutting and repositioning the labia.

## Offences of FGM

It is an offence for any person (regardless of their nationality or residence status) to:

- Perform FGM in England and Wales (section 1 of the act).
- Assist a girl to carry out FGM on herself in England and Wales (section 2 of the act).
- Assist (from England or Wales) a non-UK person to carry out FGM outside the UK on a UK national or UK resident (section 3 of the act).

If the mutilation takes place in England or Wales, the nationality or residence status of the victim is irrelevant.

# Failing to protect a girl from risk of FGM

If an offence under sections 1, 2 or 3 of the act is committed against a girl under the age of 16, each person who is responsible for the girl at the time the FGM occurred could be guilty of an offence under Section 3A of the act.

# FGM taking place abroad

It is an offence for a UK national or UK resident (even in countries where FGM is not an offence) to:

- perform FGM abroad (sections 4 and 1 of the act)
- assist a girl to carry out FGM on herself outside the UK (sections 4 and 2 of the act)
- assist (from outside the UK) a non-UK person to carry out FGM outside the UK on a UK national or UK resident (sections 4 and 3 of the act)

An offence of failing to protect a girl from risk of FGM can be committed wholly or partly outside the UK by a person who is a UK national or UK resident. The extra-territorial offences of FGM are intended to cover taking a girl abroad to be subjected to FGM.

Any person found guilty of an offence under sections 1, 2, 3 of the act faces up to 14 years' imprisonment, a fine or both. Any person found guilty of an offence under section 3A of the act, faces up to 7 years' imprisonment, a fine or both.

Under provisions of the law which apply generally to criminal offences, it is also an offence to:

- Aid, abet, counsel or procure a person to commit an FGM offence.
- Encourage or assist a person to commit an FGM offence.
- Attempt to commit an FGM offence.
- Conspire to commit an FGM offence.

Any person found guilty of such an offence faces the same maximum penalty for these offences under the act.

## Civil law in England and Wales

Under section 5A and schedule 2 of the act provision is made for FGM protection orders. An FGM protection order is a civil law measure which provides a means of protecting actual or potential victims from FGM.

Applications for an FGM protection order can be made to the High Court or family court in England and Wales with the purpose of protecting a girl or woman against the commission of a genital mutilation offence or protecting a girl or woman where such an offence has been committed.

## Other legislative aspects

The act also:

- Guarantees lifelong anonymity for victims of FGM (section 4A of the act).
- Places a mandatory duty on health and social care professionals and teachers to notify the police where they discover FGM has been carried out on a girl under 18 years of age during the course of their work (section 5A of the act).
- Provides for statutory guidance on FGM (section 5C of the act).

#### FGM Protection Orders

Female Genital Mutilation (FGM) Protection Orders under the Female Genital Mutilation Act 2003 as amended by section 73, Serious Crime Act 2015 commence on 17 July 2015. FGM Protection Orders protect girls under 18 years but also vulnerable female adults over 18 years too.

Examples of the types of orders the court might make are:

- to protect a victim or potential victim from FGM from being taken abroad;
- to order the surrender of passports or any other travel documents, including the passport/travel documentation of the girl to be protected;
- to prohibit specified persons from entering into any arrangements in the UK or abroad for FGM to be performed on the person to be protected;
- to include terms in the order which relate to the conduct of the respondent(s) both inside and outside of England and Wales; and
- to include terms which cover respondents who are, or may become involved in other respects (or instead of the original respondents) and who may commit or attempt to commit FGM against a girl.

Orders may also be made against other people, not named as respondents in the application, recognising the complexity of the issues and the numbers of people who might be involved in the wider community.

Breach of an order is a criminal offence, and the respondent may be arrested if the police believe there is reasonable cause to suspect there is a breach of the order. The offence of breach of an FGM Protection is subject to a maximum penalty of five years' imprisonment. As an alternative to prosecution, a breach of an FGM Protection Order can be dealt with through the civil route as a contempt of court, which is punishable by up to two years' imprisonment.

Under the act, the following three categories of person can make an application for a FGM Protection Order:

• the person to be protected, without leave of the court;

- a relevant third party, who can make an application on behalf of a victim or potential victim, without the leave of the court; and
- any other person on behalf of the person to be protected, as long as they obtain he court's permission to make an application.

A court can also make an FGM Protection Order, without application being made to it, in certain family proceedings. In addition, a criminal court can also make an FGM Protection Order, without application, in criminal proceedings for a genital mutilation offence, where the person who would be a respondent to any proceedings for an FGM protection order is a defendant in the criminal proceedings. An FGM Order can also be made in such criminal proceedings to protect a girl at risk, whether or not they are the victim of the offence in relation to the criminal proceedings. For example, the younger sister of the victim of a genital mutilation offence could also be protected by the court in criminal proceedings.

The Female Genital Mutilation Protection Orders (Relevant Third Party) Regulations 2015 gives effect to this, enabling local authorities to act as relevant third parties from 17 July 2015. This enables Local Authorities to make an application without first needing to apply for the leave of the court to do so. This is similar to Forced Marriage Protection Orders.

#### All Wales Child Protection Procedures - ALL WALES PROTOCOL 2011

The All Wales Child Protection Procedures are an essential part of safeguarding children and promoting their welfare. The common standards they provide guide and inform child protection practice in each of the Local and Regional Safeguarding Children Boards across Wales. They outline the framework for determining how individual child protection referrals, actions and plans are made and carried out.

They are based on the principle that the protection of children from harm is the responsibility of all individuals and agencies working with children and families, and with adults who may pose a risk to children. Partnership working and communication between agencies is identified as key in order to identify vulnerable children and to help keep them safe from harm and abuse.

The All-Wales Child Protection Procedures are kept up-to-date by the All-Wales Child Protection Review Group (AWCPPRG). The group has a mandate and representation from, all of Wales' Local and Regional Safeguarding Children Boards and partner agencies. The group also produces supplementary protocols and practice guides, on an All-Wales basis, and provides a platform for sharing good practice across Wales.

In addition to the main All Wales Child Protection Procedures a number of additional procedures and protocols have been produced giving advice about procedures to be undertaken in specific circumstances. These include protocols issued at an all-Wales level and regional Child Protection Forum protocols. Protocols that have been produced on an All-Wales basis and include the All Wales protocol Female Genital Mutilation.

The Protocol sets out the procedures and practice guidelines to be used by all professional in dealing with suspected cases of FGM, in particular that:

- All agencies should work with the practicing communities to develop appropriate education and preventive programmes with a view to eradicating the practice of FGM.
- All staff that have responsibility for child protection work must be acquainted with the All Wales Child Protection procedures and with any local preventative programmes, which exist.
- Any information or concern that a child is at risk of, or has undergone FGM must result in a child protection referral to social services and/or the police.
- FGM places a child at risk of significant harm and will therefore be investigated (initially) under Section 47 of the Children Act (1989) by Social Services and the police child protection team.

#### FGM In Wales

FGM is a traditional practice native to certain regions in Africa – including Somalia, where 98% of women are affected – the Middle East and South-east Asia. Cardiff houses one of the highest numbers of people with Somali heritage in the UK. Dr

Mwenya Chimba, co-chair of the Wales FGM Forum, said more than 600 women are living with fully or partially removed genitals in Wales.

#### What Policy And Guidance Is Available

#### WALES

**FGM Safeguarding Protocol** – Developed the All Wales Protocol on FGM 2011 **Multi-Agency FGM Strategic Leadership Group** - the Strategic FGM Leadership Group which provides oversight and direction to this work in Wales and covers trafficking and FGM. It is chaired by KimAnn Williamson (CPS). The Group comprises individuals from the statutory and third sectors, who lead on specific tasks. The Group has developed a number of publications, leaflets and initiatives to raise awareness of FGM. The Group has developed a future work plan, which includes training and awareness raising.

All Wales FGM Training Panel – this panel is chaired by Dr Heather Payne (Senior Medical Officer, Welsh Government) and includes Linda Davies (Designated Nurse Safeguarding Children, Public Health Wales NHS Trust).

**CPS / NSPCC Protocol** - All police forces in England and Wales have signed up to a protocol with the Crown Prosecution Service in relation to the investigation and prosecution of FGM, and joint training on FGM for police officers and CPS investigators, supported by the College of Policing. The protocol states: "Our priority is creating systems for tackling FGM and forced marriage which put the victim at the heart of investigations, empowering them so they feel confident to come forward and supporting them so they can pursue their complaint fully. We are also continuing with our programme of working with communities to raise awareness and educate them about the harm of FGM and forced marriage and will be focusing on early investigations and the building of good-quality evidence with the CPS, so that all those concerned in the practices of FGM and forced marriage will know that they can no longer carry out or aid these shameful practices with impunity".

**Government statement opposing FGM** - This outlines what FGM is, the legislation and penalties involved, and the help and support available. The statement is often referred to as a 'health passport'.

**College of Policing APP** – National police guidance on FGM has been published by the College of Policing. The Authorised Professional Practice (APP) is designed to raise awareness of and demystify the practice of FGM for officers and those they work with so that it can be more proactively prevented and prosecuted. APP includes guidance on how officers can spot the signs of FGM; the reasons why it is practised; how it is carried out; talking to potential victims; using interpreters and the role of the police in tackling FGM. It gives officers and police staff a scenario to work through which includes FGM taking place in the UK and examples involving acts taking place outside the UK, carried out by a UK person.

**FGM Safeguarding Pathway and All Wales FGM Clinical Pathway** – see attached appendix 1 & 2.

#### NATIONAL

**Mandatory reporting of female genital mutilation** procedural information - This gives health and social care professionals, teachers and the police information on their responsibilities under the female genital mutilation (FGM) mandatory reporting duty which came into force 31 October 2015. It covers: when and how to make a report; next steps following a report; and failure to comply with the duty.

**Ending violence against women and girls (VAWG) strategy** - The Home Office published a strategy for tackling violence against women and girls in November 2010. Action plans updating the government's work towards this goal are published annually in March. The latest action plan was published in March 2014 and sets out cross-government progress.

A call to end violence against women and girls: action plan - (HM Government, 2014).

**Declaration to end FGM** - On 6 February 2014 the government published an anti-FGM declaration setting out practical steps including:

- hospitals to provide information on patients who have been subjected to FGM;
- the launch of a community engagement initiative which will involve the voluntary sector; and
- the appointment of a consortium of leading FGM campaigners to deliver a global awareness campaign.

**Multi-agency practice guidelines**: Female Genital Mutilation - Guidance to help frontline professionals in England and Wales to work together to better identify and protect children and adults at risk of female genital mutilation (FGM). It Outlines the issues and presents good practice when dealing with victims, and sets out the required information and multi-agency actions to be taken in all cases. It gives job-specific guidance for: health, education, police, and children's services, and presents step-bystep actions, advice on what not to do, a list of points to consider and guidance on the legal position. Also outlines initiatives to reduce the prevalence of FGM and lists specialist health services and organisations working on issues around FGM.

**Practical toolkit for frontline practitioners** - providing information on children experiencing domestic violence and aiming to help practitioners understand what legislation and guidance means for them and their work. **Recognising and preventing FGM** - (Home Office, 2014)

#### Black Association Of Women Step Out (BAWSO)

One of the main charities which delivers services around FGM is BAWSO. Established in 1995, BAWSO is an all Wales, Welsh Government Accredited Support Provider, delivering specialist services to people from Black and Ethnic Minority (BME) backgrounds who are affected by domestic abuse and other forms of abuse, including Female Genital Mutilation, Forced Marriage, Human Trafficking & Prostitution.

BAWSO is at the forefront in the fight to eradicate FGM. It established the FGM Health and Safeguarding project in 2010 (the Tackling Female Genital Mutilation Initiative [TFGMI]) which aims to develop and strengthen community-based preventive work to safeguard those at risk. Since the start of the project they have worked with over 2500 families to raise awareness about the issues in order to protect women and girls at risk and provide support to survivors. The community-based approach has been a success because the community are the key drivers of change to make Wales an FGM-free nation. They are involved in the design and delivery of activities.

As part of ongoing work to prevent FGM, they engage with young people and empower them to raise their voices to spark conversation about FGM related issues. The young people have developed scripts and performed in plays which condemn the practice, with support from National Theatre Wales. More recently they produced a leaflet and film for use to raise awareness in schools through a partnership of NSPCC, BAWSO, Welsh Government and Burning Red.

The eradication of FGM remains a priority despite funding challenges. More work needs to be done to safeguard girls at risk, as well as supporting survivors of FGM. Training was provided to professionals through a funded project, but the funding has now ended and any further training has to be paid for.

There is an increasing realisation that ending FGM has to be community-led working, together with a statutory-led response. Community-based organisations working with local authorities, safeguarding leads and statutory professional should be part of a comprehensive local response to implement strategies to end FGM. This includes:

- Awareness raising and prevention work
- Supporting engagement and relationships
- Providing advice and consultation
- Meeting the mental health needs of women and girls
- Support in accessing specialist support services
- Training professionals
- Developing resources.

#### Present Process

The maternity services and Sexual Health clinics provided by the health service in Wales use the All Wales FGM Clinical Pathway form to capture all the relevant details regarding FGM, and provide three separate pathways depending on the patient's circumstances:

- Pregnancy Pathway
- Paediatric Pathway
- Adult Pathway.

There are approximately 60 cases a year identified through the Clinical Pathway.

Referrals through the Multi-Agency Safeguarding Hub (MASH) for children who are at risk of FGM are captured by the system. The data collected shows that during the past year 33 children have been referred where there was a suspicion of FGM, with the following outcome:

- One was already a live case
- Four had a strategy discussion / meeting held
- 22 had a wellbeing assessment / initial assessment undertaken
- 6 had no further action taken.

The Department of Health has also developed a FGM Safeguarding pathway (see Appendix 1).

All referrals should be made to the 101 service who have been provided with the necessary processed to capture the information and refer the case to the MASH.

The NSPCC also has a dedicated help line for FGM (0800 028 3550).

#### <u>Training</u>

National Training Framework on violence against women, domestic abuse and sexual violence - The aim of the National Training Framework is to create a consistent

and quality assured approach to training on these issues. In order to meet this aim, the framework incorporates central and localised delivery, which offers national standards of delivery alongside a flexible approach to local implementation.

A local training needs analysis should be compiled immediately prior to drafting the training plan. The training needs analysis should consider the training requirements as outlined within each group of this Framework and map these against any existing training on offer locally. The training needs assessment should also outline the numbers of professionals who require training.

Where existing training fulfils only some of the learning outcomes for each group these courses should be developed to meet the requirements fully. Where existing training is identified which fully meets the requirements, the training needs assessment should specify the reach of that training and use this information when developing the training plan.

**The Home Office** provides a free e-learning package for professionals who need to find out more about identifying and responding to FGM.

**The Female Genital Mutilation programme (e-FGM)** is made up of five 20 to 30 minute e-learning sessions, which are designed to improve the knowledge and awareness amongst healthcare professionals of some of the issues which FGM has on women and children. The programme covers the following topics:

- An Introduction to FGM
- Communication Skills for FGM consultations
- Legal and Safeguarding Issues regarding FGM in the UK
- FGM: Issues, presentation and management in children and young women
- FGM: Issues, presentation and management in women and around pregnancy.

The project is supported by a number of key stakeholder organisations. They are: Health Education England (HEE), Department of Health (DH), Community Practitioners and health Visitors Association (CPHVA), School and Public Health Nurses Association (SAPHNA), Royal College of General Practitioners (RCGP), The Royal College of Midwives (RCM), Royal College of Obstetricians and Gynaecologists (RCOG), Royal College of Paediatrics and Child Health (RCPCH).

#### Awareness Raising

**Passengers travelling through Cardiff Airport** are being given information about FGM, as part of an awareness campaign organised by the multi-agency Wales FGM Strategic Leadership Group. The start of the summer holidays is recognised as being a particularly important time of year for detecting and preventing FGM, as children can be taken out of the country in order for FGM to be carried out abroad. KimAnn Williamson of the Crown Prosecution Service, who chairs the Wales FGM Strategic Leadership Group, said: "FGM can devastate the lives of victims, but too often this is a practice that is carried out in a secretive environment that makes it difficult to monitor and prevent. In Wales, all children identified as being at risk of FGM are reported to social services, so that safeguarding procedures can be put in place".

The NSPCC in Wales partnered with Welsh Government and the FGM Strategic Leadership Group to produce advice posters for schools to display ahead of the summer break.

**Statement opposing female genital mutilation** - This outlines what FGM is, the legislation and penalties involved and the help and support available. The statement is often referred to as a health passport.

#### Communities Tackling Female Genital Mutilation in the UK – Best practice Guide

The Tackling Female Genital Mutilation Initiative (TFGMI) has supported community based organisations for six years to actively develop models to tackle and prevent FGM. Throughout this time, models of best practice have emerged, new approaches have been developed and key principals for community engagement have been strengthened. The Best Practice Guide distils the learning of the TFGMI and highlights the importance of community engagement and outlines ways that organisations and local authorities can begin to undertake engagement and contribute to changing attitudes and ending the practice of FGM

#### Evidence Gathering Session 1 – 31 January 2017

Discussions at this meeting were undertaken in an informal, semi-structured format. The notes below highlight some of the key items discussed at the meeting, and have been set out under some key headings.

#### Data/information in relation to FGM

- Following introductions, LJ informed the Group that currently, there was one potential case of FGM (Type 2) being investigated by the CPS. Following an initial assessment and a peer review which came back with an inconclusive result, the case was being assessed by the only two experts in the UK on FGM.
- The Group asked whether LJ was aware of any other cases with the CPS in Wales to which she responded that there was one other case in Swansea.
- 3. The Group agreed that the main issue they have in relation to FGM is the availability of intelligence. Whilst it was acknowledged that good reporting mechanisms are in place, lack of data is still an issue.
- 4. The Group said that, within the area, a very conservative estimate of 600 females have been affected by FGM.
- 5. 0 14 is the average age range for girls to be "cut".
- 6. Another issue of concern to Members and the Group more widely was that of the transient population in the area, and the lack of data and population profiles, as current census data will only drill down to "Black African" and no further.
- MH drew the Group's attention to a quote in the Paving Report considered by the Children & Young People Scrutiny Committee on the 27 September 2016, where it was reported that:

There are approximately 60 cases a year identified through the Clinical Pathway.

Referrals through the MASH for children who are at risk of FGM are captured by the system, the data collected shows that during the past year 33 children have been referred where there was a suspicion of FGM, with the following outcome:

- \_ One was already a live case
- \_ Four had a strategy discussion / meeting held
- \_ 22 had a wellbeing assessment / initial assessment undertaken
- \_ 6 had no further action taken.

#### Protocols / Procedures / Policies

- LJ stated that the protocol in relation to FGM was being updated, and the new protocol will have more detailed requirements, particularly regarding notification; decision-making; and reporting.
- **9.** South Wales Police stated that they were contacted via intelligence; cases reported direct to SWP; or reports via children's services, education etc.

### <u>Training</u>

- 10. LJ also updated the Group that the CPS had delivered training to Dyfed Powys Police; lawyers had been given aide memoirs linking behaviour and legislation; and took the Group through the changes in legislation since 2004.
- 11. All South Wales Police Officers are trained in recognising signs of FGM.
- 12. EB reported that, within health, every service would receive training and awareness raising in relation to FGM. Her colleague, Linda Hughes-Jones would be in a better position to report on this. Linda also reported quarterly to Welsh Government, so would have some data for the Group on this issue.

#### Reporting FGM Cases

- 13. Children's Services informed the Group that, if a potential case of FGM is brought to their attention, a Section 47 would be initiated. NJ also updated the Group on the training and awareness raising that is ongoing, particularly in the areas of assessment and safeguarding.
- 14. The Group talked through the obligations and routes into reporting FGM, highlighting the Section 47 pathway and Members were satisfied that effective processes and procedures were in place to deal with FGM cases.
- 15. The Group agreed that there are systems in place for the reporting/monitoring of "at risk" families and girls, and should a family take (say) a long "family holiday", this would be followed up. GPs also have a duty to report any suspicions.
- 16. EB reported that, within maternity services, a mandatory question on FGM is asked across all ethnicities.

#### Ongoing Issues in relation to FGM

- 17. NJ reported that a particular problem is that women (rather than girls) are having reversal procedures, then finding that they are having it re-done.
- 18. Cllr Thorne stated that she had chaired a community meeting (with two more planned) where she had met with five women. She informed the group that she was surprised to find out that women were primarily responsible for "pushing" FGM within the community. She was also told, anecdotally, that some GPs are still performing the procedure.
- 19. The Group talked around the issue of the very strong cultural (and sometimes religious) beliefs around FGM TG told the group about contact she had had with a woman, who had shown her letters from her mother, highlighting the kinds of pressure she felt under not to "let the family down". The Group also agreed that there were a wide range of cultural reasons why FGM was prevalent in their society.

**20.** A major problem in relation to FGM is getting women to come forward, and therefore the authorities being made aware of the issue.

#### Awareness Raising/Education

- 21. The Group discussed the awareness raising and training that had taken place. They agreed that there had been a proactive, sustained training and awareness-raising programme, particularly within the Somali community, where it was reported that approximately 90% of this community had engaged in some form of education. The awareness-raising programme included details on how to report and who to report to.
- 22. The aim of the programme is to encourage and promote preventative measures, but at present, there was no measurable outcome to this work.
- 23. The Group highlighted the role of BAWSO and the NSPCC in undertaking the training, education and awareness raising programmes, and highlighted youth projects in Mary Immaculate and Fitzalan Schools.
- 24. KDA enquired to whether these education and awareness raising would be available to primary school staff, and was informed that attendance officers for these schools had been trained in FGM.

#### Positive Message

25. A key message that Members wanted to pass to the Group was that they wanted to praise the work that had been done to date and to support this ongoing work.

#### All Wales FGM Clinic

26. EB took the Group through the latest position in relation to the bid for an All Wales FGM Clinic. EB stated that, to date, the Health Board had not accepted the bid for 2017/18 and therefore, the bid was still awaiting funding. EB stressed that the need for such a facility was critical in high prevalent areas in Cardiff. The Group and Members of the Task Group all agreed that they would support the bid and that this will be one of the key recommendations arising from this Inquiry.

#### Evidence Gathering Session 2 – 16 February 2017

Discussions at this meeting were undertaken in an informal, semi-structured format. The notes below highlight some of the key items discussed at the meeting, and have been set out under some key headings.

#### Data/information in relation to FGM

The Group discussed the data provided by Linda Hughes-Jones (UHB) on the number of FGM cases that had been referred to the Welsh Government between October and December 2016, which was 40 (of which, half were from Swansea). It was explained that these cases would have come via the safeguarding MASH and the All Wales Clinical Pathway.

KAW outlined her role in relation to FGM. As her colleague had stated at the last meeting, there was very little case work, but this is also the picture nationally. KAW stated that an FGM task Group is being set up with the Police and Health to look at data sets and look at how the agencies can work together to improve data collection and avoid duplication. KAW stated that Bristol already have good systems in place in collecting and reporting FGM cases and they would be looking at this as part of the Task Group work.

BAWSO also reported that disclosures are increasing, but this is due to the increased prominence and profile of FGM.

In relation to data and information, all agreed that there had been issues with statistics, including census data. It was agreed that local statistics were needed.

#### Protocols/Procedures/Policies

The Group discussed the Referral Pathway, and the need for a clear pathway to be put in place, that could be used to reach out to all professionals, and used widely as part of the education and awareness raising activities, as well as ensuring that the community know where to go to get help, advice or support. KAW stated that another aim for the Violence Against Women T&F group would be to develop a 5 Year Strategy, and that an Action Plan would be part of this.

PA asked whether there was a pathway/flowchart that shows the "journey" from reporting an FGM case, and JC responded by stating that FGM was a child protection/safeguarding issue, and therefore is treated as such.

MC and LE highlighted the work BAWSO are doing in Swansea and that the Council is actively engaged with BAWSO in terms of partnership working and funding.

#### <u>Training</u>

EB stated that FGM training within maternity services were in place, and they are currently planning "train the trainer" sessions.

It was agreed that, currently, there is a gap in health in relation to this issue and awareness raising and training, but the pathway will greatly assist in this issue. EB stated that training in the following were being planned – DOSH; SARC; Gynaecology; Maternity; and Safeguarding. Once this had been delivered, the train the trainer sessions would be established.

HJ raised the issue of training for GPs. The Group talked around concentrating efforts in areas of high numbers of BME residents, but it was generally agreed that it was important to identify and work with more new arrivals in communities, to ensure that the message is with GPs at the earliest timeframe.

#### Reporting FGM Cases

In addition, JC reminded the Group that in relation to FGM, everyone is duty bound to report.

#### Ongoing Issues in relation to FGM

LT updated the Group on the latest round of Community meetings that she had arranged. She told the group that she had met with a group of older Somali women, who stated that many of them had been subject to the procedure, but it was not done anymore. LT said that the women were concerned about potential duplicate reporting of numbers of FGM cases and wanted to know whether the cases reported to Welsh Government were current or past cases.

MC stated that there were still some parts of the community that still practice FGM and that BAWSO's role was to offer support. There was no one approach to this, and the picture is varied across each community. She said that the Sudanese community were very open to engaging with them; but they had encountered difficulties with those from Sierra Leone and the Gambia.

The Group enquired whether there was much interaction between the communities, and MC responded that, at ground level, they did.

The Group went on to explore the issue raised by HJ about the feeling of stigmatisation or victimisation within communities. MC stated that communities need to be involved and updated regularly on legislation relating to FGM, especially those communities that are relatively "new" within Cardiff. MC stated that community work needs to be bottom up, community led. Currently, it was more top down.

Members asked BAWSO about their work with Swansea, and it was discovered that the work had originally started in Cardiff in 2010 and replicated in Swansea. BAWSO stated that the focus of their work in this area was under the wider umbrella of positive parenting, challenging the paradigms within the community, but not just focusing on FGM. BAWSO stated that newly arrived community members may not be aware that it is illegal, and those established communities view it as a manifestation of their wider culture. What was most important was that women have stated that they do not want to be defined by FGM.

LE explained that FGM was very complex and linked intrinsically with a community's belief system and culture. It was imperative that a trusting environment is established and a sensitive approach.

#### Awareness Raising/Education

KAW and MC highlighted some work she had been involved in – posters within every GPs surgery in Wales (with NSPCC, Welsh Government and BAWSO); the "Voices" DVD and showing this in school assemblies etc; working with airports at key times of the year; working with Cardiff University medical students to make FGM part of their studies; working with school liaison officers; and working with trainee social workers on this issue.

Both agreed that they would like to have FGM community champions in place, who would be available to undertake peer-to-peer work with communities and bring together harder to reach individuals and groups. BAWSO stated that they think the visibility of the FGM Clinic will also go some way to address this.

MC took the Group through the work they had done in schools. This had included a lot of awareness raising activities, using a range of approaches. It is the intention of BAWSO to undertake this work again from 1 April 2017.

KAW stated that the CPS had recommended that FGM and other forms of honour based violence be included on the national curriculum, which was currently being reviewed and implemented in 2020.

BAWSO informed the Group that they had been engaged with 788 families in the past three years. This work ranged from awareness raising to 1-1 support. It was agreed that a breakdown of this work would be shared with Members of the T&F Group.

#### All Wales FGM Clinic

The Group discussed the FGM Clinic, and EB updated the Group that the clinic was proposed to run once a week on a 12 months trial period, but, as yet, not funded. £60,000 was needed for the pilot, and the service would provide physical and psychological help.

### Funding Issues

Funding was an issue for BAWSO. Funding had come to an end and currently, nobody is funding some of the proactive work they have undertaken. A lot of what they currently do is based on the goodwill of volunteers. Lack of funding has affected the amount of work they are currently able to undertake.

### INQUIRY METHODOLOGY

- M1. The Children & Young People Scrutiny Committee applies a project management approach to its inquiries; including mechanisms to consistently prioritise topics suggested for scrutiny, scoping reports and project plans. The aim of these is to ensure there is a dialogue with the services involved in the scrutiny process with the ultimate aim of improving overall service delivery and enabling effective scrutiny.
- M2. The process for the Inquiry was agreed via a Scoping Report agreed by Members. The key milestones were as follows:

Meeting 1	Context briefing
	Agree the scope of Inquiry, research and witnesses.
	Review Paving Report considered by C&YP Scrutiny Committee which provides background context to the main issues.
Meeting 2	Evidence Gathering Session – meeting with witnesses:
	<ul> <li>DI Cath Cooke (SWP);</li> <li>DS Tessa Gould (SWP);</li> <li>Leanne Jonathan (CPS); Emily Brace</li> <li>(FGM Clinical Lead, Maternity);</li> <li>Natasha James (CCC, Safeguarding).</li> </ul>
Meeting 3	<ul> <li>Evidence Gathering Session – meeting with witnesses:</li> <li>Emily Brace (FGM Clinical Lead, Maternity);</li> <li>Jan Coles (CCC, CSE Lead Manager);</li> <li>Mwenya Chimba (BAWSO);</li> <li>Loyce Eades (BAWSO);</li> <li>KimAnn Wiliamson (CPS).</li> </ul>
Meeting 4	To review evidence received to date and any written evidence.
Review Meeting	<ul> <li>Consider content, findings, conclusions &amp; recommendations for the draft report.</li> </ul>
Meeting 5	Key findings and Recommendations
Draft report	Members to consider draft report, including agreeing key findings and recommendations.
	Sign Off.

### LEGAL IMPLICATIONS

1. The Scrutiny Committee is empowered to enquire, consider, review and recommend but not to make policy decisions. As the recommendations in this report are to consider and review matters there are no direct legal implications. However, legal implications may arise if and when the matters under review are implemented with or without modification. Any report with recommendations for decision that goes to Cabinet / Council will set out any legal implications arising from those recommendations. All decisions taken by or on behalf of the Council must (a) be within the legal power of the Council; (b) comply with any procedural requirement imposed by law; (c) be within the powers of the body or person exercising powers on behalf of the Council; (d) be undertaken in accordance with the procedural requirements imposed by the Council e.g. standing orders and financial regulations; (e) be fully and properly informed; (f) be properly motivated; (g) be taken having regard to the Council's fiduciary duty to its taxpayers; and (h) be reasonable and proper in all the circumstances.

### FINANCIAL IMPLICATIONS

2. The Scrutiny Committee is empowered to enquire, consider, review and recommend but not to make policy decisions. As the recommendations in this report are to consider and review matters there are no direct financial implications at this stage in relation to any of the work programme. However, financial implications may arise if and when the matters under review are implemented with or without any modifications.

### CHILDREN & YOUNG PEOPLE SCRUTINY COMMITTEE TERMS OF REFERENCE

The role of the Committee is to scrutinise, measure and actively promote improvement in the Council's performance in the provision of services and compliance with Council policies, aims and objectives in the area of children and young people, including:

- School Improvement
- Schools Organisation
- School Support Services
- Education Welfare & Inclusion
- Early Years Development
- Special Educational Needs
- Governor Services
- Children's Social Services
- Children & Young Peoples Partnership
- Youth Services and Justice
- Play Services.

To assess the impact of partnerships with, and resources and services provided by, external organisations including the Welsh Government, Welsh Government Sponsored Public Bodies, joint local government services and quasidepartmental non-government bodies on the effectiveness of Council service delivery.

To report to an appropriate Cabinet or Council meeting on its findings and to make recommendations on measures, which may enhance Council performance and service delivery in this area.

### Agenda Item 5

Item 5



# A Report of the: Children & Young People Scrutiny Committee

**School Term Times** 

March 2017



The City and County of Cardiff

### CONTENTS

CONTENTS
CHAIR'S FOREWORD
TERMS OF REFERENCE4
CONTEXT
WELSH GOVERNMENT CONSULTATION6
ENGLISH AUTHORITIES9
NEWPORT CITY COUNCIL INSET DAYS10
GENERAL NUT COMMENTS10
EVIDENCE REVIEW11
SURVEY OUTCOME13
FINANCIAL IMPLICATIONS15
LEGAL IMPLICATIONS15
RECOMMENDATIONS16

Background information - Survey responses

# **CHAIR'S FOREWORD**

I'm pleased to present this Task and Finish report on changes to school holidays to the new Administration. I'd like to thank all members of the group and scrutiny officers who assisted us.

This report into school term times is as a result of a resolution passed at the Full Council meeting in July 2016. The Task and Finish group decided to consult all 127 Cardiff schools, 74 (58%) responses were received. The majority of replies were a joint response from the Head Teacher/Chair of Governors, with others from individual staff members. The survey was also discussed at a Primary Head Teachers Association meeting.

The main question consulted on was:

"Do you wish for the Council's Cabinet to seek Welsh Government approval to change the School Term time dates to shorten the summer break in order to create an additional week's holiday elsewhere during the school calendar."

It's fair to say that the 73% response in favour of this question was a surprise to the Task and Finish Group.

The report gives examples of what other Council's in Wales and the UK have done regarding changing dates of school holidays.

The new Administration Cabinet are invited to consider this report, but whatever the decision, it does seem that there is a clear majority view among Cardiff schools that a reduction of the school summer holidays by one week, and adding that week to another holiday is something that schools wish to be considered.



Councillor Richard Cook Chair, Children & Young People Scrutiny Committee

# **TERMS OF REFERENCE**

The Council at its meeting on 28 July 2016 debated a motion, proposed by Cllr Ed Bridges and seconded by Bill Kelloway, on School Holidays. Following the debate Council approved the Motion following an amendment, proposed by Cllr Weaver and seconded by Cllr Mitchell. Motion 1 as amended was carried as follows:

The Council notes:

- The disproportionately expensive cost of holidays during the traditional school holiday period, and the impact these costs have on families in our city.
- That families want to observe designated school holiday periods, but that the
  excessive cost of taking breaks during these periods can prove prohibitive –
  meaning families often have to choose between taking no holiday at all, or taking
  pupils out of school during term time.
- Moves by other councils in the UK to examine existing school term arrangements with a view to shortening the summer break in order to create an additional week's holiday elsewhere during the school calendar when families can take holidays at a cheaper rate.
- The Council resolves to ask the Members of the Children & Young People Scrutiny Committee to consider, as part of their future work planning, whether they wish to undertake a detailed analysis of the issue.

The Children & Young People Scrutiny Committee agreed at its meeting on 27th September to undertake an inquiry into amending school term times in line with the request by Council on 28th July. The first meeting of the task group was held on 14th November 2016.

Members of the Task Group agreed that prior to providing any response to the Cabinet, it would be prudent to seek the views of Head Teachers, Teachers, and School Governing Bodies, firstly on whether or not to investigate the possibility of amending school term dates and then to provide a robust evidence base on which to consider their decision.

Members of the Task & Finish Group were:

- Councillor Richard Cook
- Councillor Jim Murphy
- Councillor Lynda Thorne (Chair)
- Councillor Joe Boyle
- Councillor Paul Chaundy
- Councillor Iona Gordon
- Ms. Carol Cobert, Church in Wales Co-Optee.

# CONTEXT

- 1. Section 42 of the Education (Wales) Act 2014 (the 2014 Act) made changes to term date setting for maintained schools in Wales by inserting new sections 32A 32c into the 2002 Act. As a result, local authorities retain the right to set term dates for community, voluntary controlled, and community special and maintained nursery schools. Also relevant governing bodies retain the right to set term dates for their schools. A local Authority is under a duty to co-operate and co-ordinate with each relevant governing body in its area and every other local authority in Wales when setting term dates so that those dates are the same or as similar as can be. Similarly a relevant governing body is under a duty to co-ordinate and co-operate with every other relevant governing body in its local authority area and the local authority in whose area it is situated when setting term dates so that those dates are the same or similar as can be.
- 2. If despite efforts, term dates are not agreed the section 32B(1) of the 2002 Act gives Welsh Ministers the power to direct local authorities and relevant governing bodies on what their term dates must be.
- 3. Local authorities are required to inform the Welsh Minister of the term dates set for all maintained schools within their respective areas by the final working day of August. Notification of their 2017/18 term dates was submitted by all 22 local authorities by 28 August 2015.
- 4. The term dates notified by local authorities fell into two groups. Group A comprised of dates agreed by 16 Local Authorities and Group B comprised of the other six Local Authorities, which included five Authorities in North Wales and Powys. As a result the Welsh Ministers found it necessary to consider using their powers to direct Local Authorities and relevant governing bodies what term dates must be so that term dates are harmonised across Wales.

### WELSH GOVERNMENT CONSULTATION

5. The Welsh Misters carried out a 12 week consultation from the 9 November 2015 to 1 February 2016 in respect of the harmonising school term dates for all maintained schools in Wales for the school year 2017/18. Seeking views on the term dates that Welsh Ministers proposed to set for all maintained

schools in Wales for 2017/18 and draft Direction. The dates consulted on were:

First day of the year	Monday 4 September 2017
Autumn half term holiday	Monday 30 October 2017 to Friday 3 November 2017
Christmas Holiday	Monday 25 December 2017 to Friday 5 January 2018
Spring half Term	Monday 19 February 2018 to Friday 23 February 2018
Easter Holiday	Friday 30 March 2018 to Friday 13 April 2018
Summer half term	Monday 28 May 2018 to Friday 1 June 2018
Final day of school	Tuesday 24 July 2018

- 6. A total of 55 responses were received, only nine of which were from local authorities, although it can be assumed that had all 22 local authorities responded their responses would be in line with the notification they originally submitted. Cardiff Council did not respond to the consultation.
- 7. However, it should be noted that Anglesey local authority responded that the authority neither agreed nor disagreed with the proposed dates, even though the authority previously notified the Welsh Government that it proposed to set term dates in Group A, suggesting that the local authority had changed its position.
- 8. In deciding whether to direct what term dates must be for 2017/18, The Minister has taken into account the notifications submitted by all 22 local authorities and information from 127 Voluntary Aided (VA) and Foundation schools. They retain responsibility for setting term dates and the Minister is satisfied they have undertaken significant work to ensure dates are as similar as possible.

- 9. The Minister was also mindful, that due to their hard work in co-operating they were able to ensure that three sets of school holidays are the same across Wales, and has noted that apart from Anglesey the two sets of term dates selected by local authorities and VA and foundation schools fall into a clear geographical spread between the South Wales authorities, and the North Wales authorities and Powys, and as such considered that this would reduce any impact on parents in terms of childcare.
- 10. There were however some differences across the two groupings, which can be seen in the tables below:
  - Group A Blaenau Gwent, Bridgend, Caerphilly, Cardiff, Carmarthenshire, Ceredigion, Monmouthshire, Neath Port Talbot, Merthyr Tydfil, Newport, Pembrokeshire, Rhondda Cynon Taff, Swansea, Torfaen, Vale of Glamorgan and Isle of Anglesey along with 90 voluntary aided and foundation schools which aligned with their respective local authorities within Group A.

First day of school year: Monday 4 September 2017. Autumn half term: Monday 30 October 2017 - Friday 3 November 2017. Christmas holiday: Monday 25 December 2017 - Friday 5 January 2018. Spring half term: Monday 19 February 2018 - Friday 23 February 2018. Easter holiday: Friday 30 March 2018 - Friday 13 April 2018. Summer half term: Monday 28 May 2018 - Friday 1 June 2018. Last day of school: Tuesday 24 July 2018.

• Group B – Conwy, Denbighshire, Flintshire, Gwynedd, Powys, Wrexham and 35 VA and foundation schools which aligned with their respective local authority.

First day of school year: Friday 1 September 2017. Autumn half term: Monday 30 October 2017 – Friday 3 November 2017. Christmas holiday: Monday 25 December 2017 - Friday 5 January 2018. Spring half term: Monday 12 February 2018 - Friday 16 February 2018. Easter holiday: Monday 26 March 2018 - Friday 6 April 2018. Summer half term: Monday 28 May 2018 - Friday 1 June 2018. Last day of school: Friday 20 July 2018.

- 11. The Minister decided not to use powers to direct local authorities and the governing bodies of Voluntary Aided and Foundation schools what term dates must be.
- 12. The Minister's expectation was that local authorities and VA and foundation schools set their term dates for 2017/18 in line with those they originally

notified to the Welsh Government. The Minister therefore expected Anglesey to review their dates in view of their consultation response and with a view to aligning with its neighboring authorities in Group B.

13. The Minister's decision not to issue a direction on term dates for 2017/18 will not impact on future term date setting arrangements. Local Authorities and relevant schools remain under a statutory duty to co-ordinate and co-operate which each other to ensure that term dates are the same or as similar as possible for 2018/19. The Minister wrote to Local Authority's and schools reminding them to submit notifications of the term dates they propose to set for 2018/19 to the Welsh Government by the last working day of August 2016.

## **ENGLISH LOCAL AUTHORITIES**

- 14. Section 32 of the Education Act 2002, states that, a Council has a duty to set school terms and holiday dates for community, voluntary controlled, community special schools and maintained nurseries, in its area. Governing Bodies set the dates for voluntary aided schools and Academy trusts for academies and free schools.
- 15. In previous years, the Local Government Association has coordinated the preparation of a standard school year draft for each year. However, the LGA has decided to stop coordinating the development of draft models for standard school year.
- 16. English Local Authorities now have to co-ordinate their term dates across their schools and with neighbouring local authorities. A number have proposed changing the length of the summer break, including

**Barnsley Metropolitan Borough Council** - Barnsley Metropolitan Borough Council agreed that the Borough's term times and holiday dates for 2017 to 2018, will see a shorter summer break and a two-week break at October halfterm. This follows consultation with neighbouring South Yorkshire authorities, and trade union/teacher associations as well as further feedback and comments received from head teachers. Following the Call-in period questions were raised about the consultation exercise. Due to the different views of stakeholders, the Council decided to conduct a wider public consultation during 2017/18 on proposals for any future changes. In the meantime the Council will maintain the standard pattern of school holidays.

**Brighton & Hove Council** - The term dates for schools will include an extended autumn half term in the academic year 2017/18. The first extended

autumn half term will run from 16 October to 27 October 2017. The same holiday pattern is planned for the 2018 to 2019 school year. The pilot arrangements and changes will be reviewed.

**Kent County Council** – to undertake further consultation on elongating the half term breaks and shorten the summer breaks for 2018/19 and 2019/20.

**Lincolnshire – Tall Oaks Academy Trust** – Two schools have altered the structure of their year to create additional weeks of holiday in term time. In 2015 they adopted a four-week summer holiday which allowed them to add extra weeks holidays to the school's terms in September and November and also two weeks in May.

### **NEWPORT CITY COUNCIL – INSET DAYS**

17. Eveswell Primary School's Governing Body has agreed to coordinate all 5 inset days into one week in June (adding an extra week to the Whitsun half term break). This allows parents to book cheaper holidays and therefore holidays will not affect attendance at other times in the year.

# GENERAL NATIONAL UNION of TEACHERS COMMENTS

- 18. Some MPs and commentators have suggested that the school summer break (usually of five-six weeks) is too long. Yet children need time to re-charge their batteries, play and spend time with their families. The summer break is also essential for the completion of larger building and maintenance projects, including removal of asbestos, which for health and safety reasons cannot take place during term time.
- 19. In fact schools in Britain have shorter summer holidays than many other countries. The summer breaks is eight weeks long in Belgium, France and Norway; nine weeks in Canada; ten weeks in Finland, Hong Kong, Ireland, Poland and Sweden; 11 weeks in Iceland and 12 weeks in the USA. The summer break in Finland is four weeks' longer than that in England and Wales, yet the country's education system is considered to be among the best in the world. Behind Mexico the UK has the least number of public holidays of any nation in the world.

- 20. Private schools in the UK have longer summer holidays yet, there is no suggestion that this is disadvantageous for their pupils.
- 21. Some have argued that a six-week summer break is inconvenient for parents, but the solution is not longer time spent in school but better holiday provision for children.
- 22. Compressing the summer break into four weeks, as some have suggested, would cause problems for millions of families scrambling to book holidays. There would be even higher prices at peak periods and a greater likelihood that parents would simply take their children out of school during term time.
- 23. In Wales, responsibility for the setting of school holidays will, as a result of the Education (Wales) Bill, be devolved to the Welsh Government. The Education Minister in Wales has stated that there are no plans to change the existing structure.

### **EVIDENCE REVIEW**

- 24. The Committee agreed at its meeting on 27 September to undertake an inquiry into amending School term Times in line with the request by Council on 28 July. The first meeting of the task group was held on 14 November 2016, and in attendance were Richard Cook, Joe Boyle, Lynda Thorne, Heather Joyce, Jim Murphy and Carol Cobert.
- 25. The Members agreed that Cllr Lynda Thorne would be Chair for this Task & Finish group inquiry. Members considered that the key issue for Members to agree at this meeting was whether the group can clearly work towards whether they wish to undertake a detailed analysis of the issue.
- 26. A representative from the Education and Lifelong Learning Directorate stated that any change to Cardiff's Schools term time dates will require significant consultation across the whole of Cardiff, and any decision would have to have agreement across all school, other bordering local authorities and Consortium Local Authorities. Finally, should Cardiff Council wish to implement their own term time dates then this would have to be approved by the Welsh Government.
- 27. Members reflected on the information provided, and felt that they were unable to provide a full and detailed response to Cabinet. Members commented that prior to providing any response to the Cabinet, it would be prudent to seek the

views of Head Teachers, Teachers, and School Governor Bodies on whether or not to investigate the possibility of amending school term dates to provide a robust evidence base for their consideration.

- 28. The Members agreed to undertake a survey of head teachers, teachers, and school governor bodies to canvas their views on the potential for a change in the school term dates. The output of these views could then be used by the Task Group to, agree a way forward for this investigation and form a basis of the Committee's recommendations to Cabinet.
- 29. Members identified a number of questions, which they felt would provide them with sufficient evidence to form an opinion on their way forward with the investigation.

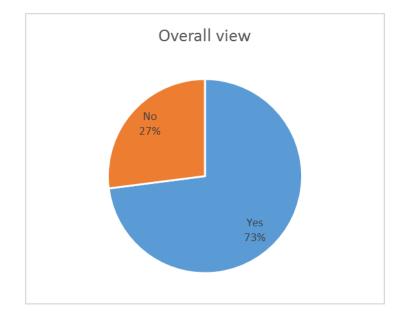
The questions that were agreed were:

- Do you wish for the Council's Cabinet to seek Welsh Government approval to change the School Term time dates to shorten the summer break in order to create an additional week's holiday elsewhere during the school calendar..... YES / NO.
- 2) Which of these options do you consider would best achieve a change in term dates to reduce the summer term holiday to 5 weeks, choose all that you feel apply.
- a) Move one weeks summer holiday to the Christmas Holiday.....YES/NO
- b) Move one weeks summer holiday to Autumn Half term.... .YES/NO
- c) Move one weeks summer holiday to Spring Half term..... YES/NO
- d) Move one weeks summer holiday to summer half term.... .YES/NO
- Do you wish for the Council's Cabinet to agree to consider reorganising Schools Inset Days so that pupils do not have to attend school on Eid al-Adha and Diwali YES / NO
- 30. The questionnaire was sent to all to head teachers, and the school governor body to respond, Welsh versions of the letter and survey form were also sent to all schools.

## SURVEY OUTCOME

- 31. The survey was open for responses from the 13 January 2017 to the 20 February 2017. A total of 74 responses were received from the 127 Schools contacted. The survey was also discussed at a Primary Head teachers' Association meeting. Most of the responses were from the Head Teacher and Chair of Governors combined, however where a collection of responses from some schools, so the consensus view was used for these schools. The resultant analysis of all returned survey forms was:
  - Do you wish for the Council's Cabinet to seek Welsh Government approval to change the School Term time dates to shorten the summer break in order to create an additional week's holiday elsewhere during the school calendar. YES

NO.



- 2) Which of these options do you consider would best achieve a change in term dates to reduce the summer term holiday to 5 weeks, choose all that you feel apply.
  - a) Move one weeks summer holiday to the Christmas Holiday YES NO
  - b) Move one weeks summer holiday to Autumn Half term YES

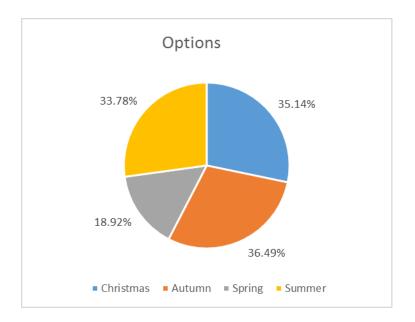
NO

c) Move one weeks Summer holiday to Spring Half term YES

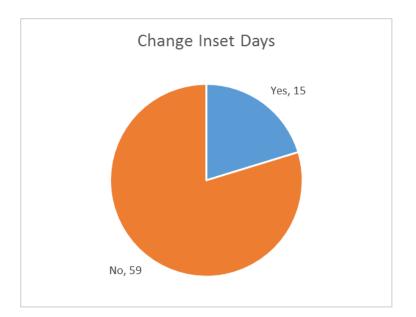
NO

d) Move one weeks Summer holiday to summer half term YES





2) Do you wish for the Council's Cabinet to agree to consider reorganising Schools Inset Days so that pupils do not have to attend school on Eid al-Adha and Diwali YES NO



# FINANCIAL IMPLICATIONS

The Scrutiny Committee is empowered to enquire, consider, review and recommend but not to make policy decisions. As the recommendations in this report are to consider and review matters there are no direct financial implications at this stage in relation to any of the work programme. However, financial implications may arise if and when the matters under review are implemented with or without any modifications.

# **LEGAL IMPLICATIONS**

The Scrutiny Committee is empowered to enquire, consider, review and recommend but not to make policy decisions. As the recommendations in this report are to consider and review matters there are no direct legal implications. However, legal implications may arise if and when the matters under review are implemented with or without modification. Any report with recommendations for decision that goes to Cabinet / Council will set out any legal implications arising from those recommendations. All decisions taken by or on behalf of the Council must (a) be within the legal power of the Council; (b) comply with any procedural requirement imposed by law; (c) be within the powers of the body or person exercising powers on behalf of the Council; (d) be undertaken in accordance with the procedural requirements imposed by the Council e.g. standing orders and financial regulations; (e) be fully and properly informed; (f) be properly motivated; (g) be taken having regard to the Council's fiduciary duty to its taxpayers; and (h) be reasonable and proper in all the circumstances.

# **RECOMMENDATION TO CABINET**

#### **RECOMMENDATION TO CABINET**

The Committee recommends:

That Cabinet considers the overall results from the responses received from Cardiff's Schools and :

- Decides whether it should undertake formal consultation with the view to seeking the Welsh Government's approval to change the School Term Dates for Cardiff's Schools.
- Inform Schools Governing Bodies that they may wish to amend their Inset days to link with Eid al-Adha and Diwali.

Scrutiny Services, Cardiff County Council Room 263, County Hall, Atlantic Wharf, Cardiff CF10 4UW Tel: 029 2087 2953 Email: scrutinyviewpoints@cardiff.gov.uk www.cardiff.gov.uk/scrutiny © 2017 Cardiff County Council

# CARDIFF COUNCIL CYNGOR CAERDYDD



# **CABINET MEETING: 6 JULY 2017**

# SHARED REGULATORY SERVICES – REVIEW OF JOINT WORKING AGREEMENT

### **REPORT OF DIRECTOR CITY OPERATIONS**

AGENDA ITEM: 6

# PORTFOLIO: CLEAN STREETS, RECYCLING & ENVIRONMENT (COUNCILLOR MICHAEL MICHAEL)

#### Reason for this Report

1. To recommend changes to the Joint Working Agreement between the partner councils for the provision of Regulatory Services

#### Background

- 2. In April 2015, Bridgend County Borough Council, the City Council of Cardiff, and the Vale of Glamorgan County Borough Council signed a joint working agreement for the provision of regulatory services across the three Council areas. The document created the Shared Regulatory Service (SRS) and the Shared Regulatory Services Joint Committee.
- 3. At the time of creating the Joint Working Agreement, some of its provisions were conceptual in nature and over the last 18 months, it is evident that some aspects of the agreement require amending to allow the more effective operation and management of the service.
- 4. Any changes to the Joint Working Agreement are subject to Clause 26 of the Agreement which states:

"This Agreement cannot be varied without the approval and prior written consent of all Participants. Where the Participants agree to make changes to this Agreement, a Deed of Variation shall be entered into between the Participants and appended to this Agreement"

#### lssues

5. The first eighteen months of the SRS has been dominated by the move toward, and development of, the new Operating Model agreed by the three Councils in Autumn 2014 and formally initiated in April 2015. Creating a shared service has involved significant change. Many of the

changes are provided for within the Joint Working Agreement, and those changes have been implemented successfully. In December 2015, an audit of the shared service concluded that that the effectiveness of the internal control environment was sound and substantial assurance can be placed upon the management of risks.

- 6. However, there are aspects of the Joint Working Agreement that require updating and amending. Some of the changes proposed in this report are administrative in nature, while others advocate a change in the current operating practices. These changes have been considered by the officer Management Board for the Shared Service, all three Section 151 officers, and agreed as appropriate by the Joint Committee. The proposed changes are set out below in paragraphs 7 -11
- 7. Clause 11.9.2 of the Joint working Agreement states:

in the case of expenditure which is less than 5% in excess of the Approved Budget (as indicated in accordance with clause 7.8.1.1) without the prior written consent of each s.151 Officer for each of the Participants liable to contribute towards such expenditure. For such purposes the S151 Officers shall respond to written requests to consent to such additional expenditure within 10 working days of receiving the same and shall state whether they consent to the incurring of such additional expenditure or not.

Consequently, written consent needs to be provided by all participants for spend in excess of the budget. Obtaining written permission in the event of a spend of up to 5% within 10 working days from the s151 officers of the participating authorities is reasonable and prudent. However, it is proposed that this clause is further qualified with the following clause

The Head of the Shared Regulatory Service, in consultation with Lead S151 Officer, may in the case of an unexpected event incur expenditure of up to £100,000 in excess of Agreed Budget, without the provision of prior consent. Details of the expenditure will be reported back to the participant's S151 Officers within 5 working days of the commitment being known and reported to the next Board and Committee meetings.

Schedule 5, Clause 3 of the Joint Working Agreement relates to budget approval and monitoring by the Joint Committee. It is proposed to insert two new clause as follows:

Clause 3.1A Notification of any proposed saving requirement to be made by the Service must be provided to the Head of Service and the Lead S151 Officer at least 12 months in advance of the year to which they relate. Indications of the following 3 year savings requirement should be provided to the Head of Service prior to the start of each financial year.

Clause 3.1B In the event of financial changes that are outside of the control of the Shared Regulatory Service such as, but not restricted to changes in legislation, inflation or pension fund contributions, that the

Shared Regulatory Service shall commence consultation with the Participants on funding these changes as soon as possible.

- 8. There are a number of references to legislation within the JWA. For example, Schedule 1, Regulatory Services functions, sets out a lengthy list of statutes and statutory instruments authorising and governing the functions that comprise the core services of the collaborative service. Unfortunately, some of the said statutory references are incorrect, or have been superseded; these issues have been highlighted in some external audits of the service. It is proposed that Schedule 1 is updated and the proposed deed of variation includes wording designed to avoid having to refer to the Councils each time amendments of this nature are needed. The amended Schedule 1 also includes new areas of legislation that the SRS administers on behalf of the partner Councils, such as the provisions of the Housing Act (Wales) to deal with unlicensed landlords, currently funded through Welsh Government grant.
- 9. If any future legislation is enacted in the realms of Public Protection, outside the existing scope of Schedule 1, such as the forthcoming Public Health Bill, the Councils will need to determine whether this is assigned to the SRS and any financial implications.
- 10. There is currently no specified conduit for each executive to be apprised of the work of, and the decisions taken by, the Joint Committee. It is proposed to insert a new Clause 5.6 into the agreement, which provides for each authority to take an annual report to their Cabinets, for information purposes, apprising Cabinets of the functions carried out by the Joint committee over the proceeding financial year, its performance and financial position
- 11. Schedule 4 of the JWA outlines the functions delivered by the Shared Service. It is proposed to make some minor administrative amendments to provide greater clarity on the range and scope of the services provided. These include, an update on the range of Authority specific services indicating the SRS role in acting as a "Responsible Authority" for the purposes of the Licensing Act 2003; The rapid response regime originally operated previously only in Cardiff is now extended to operate across the region and a fuller acknowledgement of the "Primary Authority" function in providing support to local businesses. There are no additional financial implications arising from these amendments.

#### Local Member consultation

12. There are no implications for Ward Members resulting from this report. (Scrutiny is undertaken at each partner council)

#### Reason for Recommendations

13. Amendments to the Joint Working Agreement will improve the functioning and governance of the Shared Regulatory service. Such changes require ratification by each Council.

14. To allow minor administrative changes to the Joint working Agreement without seeking ratification by Cabinet and full Council.

#### Financial Implications

- 15. Paragraph 7 sets out the changes of the Joint Working Agreement in respect to preparation of annual budget and changes to an approved budget.
- 16. As per the proposed changes of the Joint Working agreement, notification in respect of the 2018/19 budget, intentions should have been presented by the respective Local Authority to the Head of Service prior to the 1 April 2017. In the absence of any definitive decisions, a range of budget scenarios have been presented to the Head of Service in order for planning considerations to be given enough time to be implemented if decided upon. Consideration will also be given to savings proposals for the two years beyond 2018/19so that there is clarity in respect of the direction of the service
- 17. There are two aspects of Council contributions to the SRS, which are core and LA specific. Core contributions reflect the service provided across the region of Cardiff, Vale of Glamorgan and Bridgend. A reduction in this service will reduce each LA contribution proportionately on a population basis. It should be noted that the population basis will change on a year to year basis so contributions will differ as a result of that whether or not the overall budget is changed.
- 18. LA specific services relate primarily to services which need to be selffunding such as Houses in Multiple Occupation and Licensing. However, the Night time noise service is one which has a specific LA contribution.
- 19. Any changes but not restricted to legislation, pensions or inflation contributions will all form part of the overall budget planning process for Cardiff Council. The result of which could amend the budget planning assumptions for SRS as well as other services funded by Cardiff Council
- 20. Any changes in the approved budget will require a mitigation / recovery plan which will determine how the additional expenditure will be recovered and the identification of that funding source will be a primary consideration of the Lead S151 Officer (currently Vale of Glamorgan) and the S151 officers of the other contributing authorities

#### Legal Implications

21. The Joint Working Agreement allows for variations (see clause 26 to the Joint Working Agreement), subject to the approval and prior consent of all Participants. Where the Participants agree to make changes to the Joint Working Agreement, a Deed of variation shall be entered into between the Participants and appended to the Joint Working Agreement.

- 22. It is a matter for each partnering Council to seek the necessary approvals of the proposed amendments to the Joint Working Agreement, in accordance with its own Council's governance.
- 23. In considering this matter the decision maker must have regard to the Council's duties under the Equality Act 2010. Pursuant to these legal duties Councils must, in making decisions, have due regard to the need to (1) eliminate unlawful discrimination, (2) advance equality of opportunity and (3) foster good relations on the basis of protected characteristics. Protected characteristics are: (a). Age, (b) Gender reassignment (c) Sex (d) Race including ethnic or national origin, colour or nationality, (e) Disability, (f) Pregnancy and maternity, (g) Marriage and civil partnership, (h) Sexual orientation (I) Religion or belief including lack of belief.

It is understood that an Equality Impact Assessment ("EIA") has been carried out when the Shared Regulatory Services was originally created and has been updated as the project has progressed. The purpose of the Equality Impact Assessment is to ensure that the Council has understood the potential impacts of the proposal in terms of equality so that it can ensure that it is making proportionate and rational decisions having due regard to its public sector equality duty. The decision maker must have due regard to the Equality Impact Assessment in making its decision and the assessment should continue to be regularly updated as the project progresses.

24. The Council has a duty to improve under the Local Government (Wales) Measure 2009. The report outlines achievements in 2015/16.

#### HR Implications

25. There are no HR implications for this report.

#### RECOMMENDATIONS

Cabinet is recommended

- 1. to approve, and recommend to Council for approval, the proposed changes to the Joint Working Agreement between the partner councils for the provision of Regulatory Services.
- 2. to agree that the Senior Responsible Officer for the Shared Regulatory Service be authorised to approve administrative changes to the Joint Working Agreement as long as there are no extension of delegations to the Shared Service or additional financial implications.

#### ANDREW GREGORY

Director 30 June 2017

#### The following background papers have been taken into account

- The Shared Regulatory Services Business Plans 2015/16 and 2016/17
- The Joint Working Agreement executed on 10th April 2015
- Equality Impact Assessment (EIA) 16<sup>th</sup> November 2015
- Deed of Variation

# CARDIFF COUNCIL CYNGOR CAERDYDD



# CABINET MEETING: 6 JULY 2017

# SCHOOL ORGANISATION PROPOSALS: THE PROVISION OF ADDITIONAL ENGLISH-MEDIUM PRIMARY SCHOOL PLACES AT RADYR PRIMARY SCHOOL

# REPORT OF DIRECTOR OF EDUCATION AND LIFELONG LEARNING

AGENDA ITEM: 7

# PORTFOLIO: EDUCATION, EMPOLYMENT & SKILLS (COUNCILLOR SARAH MERRY)

#### Reason for this Report

1. This report is to inform the Cabinet of any objections received to the statutory notice to increase the capacity of Radyr Primary School from 376 places to 420 places to allow the school to admit up to 60 pupils from September 2017.

#### Background

- 2. At its meeting on 19 January 2017 the Cabinet, in accordance with the terms of the School Standards and Organisation (Wales) Act, approved a recommendation for the publication of the statutory notice detailed in paragraph 1.
- 3. Copies of the consultation document and the statutory notice can be found at Appendix 1.
- 4. The notice was published on the Council website and displayed in the local area on 28 February 2017. Additional stakeholders identified in the Welsh Government School Organisation Code as needing to receive either a hard copy of the notice or be emailed a link to the Council website were notified of publication of the notice.

#### lssues

- 5. One objection to the statutory notice was received.
- 6. The new School Organisation Code came into force in October 2013. Following this the Council's Cabinet now has responsibility for the determination of school organisation proposals including those which

receive objections (save for those that are required to be considered by the Welsh Government).

7. In accordance with this, the Cabinet must decide whether to approve, reject or approve with modifications, the proposal. The Council must not approach the decision with a closed mind and any objections must be conscientiously considered.

#### **Objections Received**

- 8. The objection was raised by a parent of a pupil at Radyr Primary School who expressed the view that Radyr Primary School is already an overcrowded school with children in 'cramped unsafe conditions' and that extra pupil numbers will impact negatively on the existing children attending the school.
- 9. The objector is concerned that Radyr Primary School is in "Special Measures"; that the Council is investing in a "low performing primary" school; and that the existing pupils have no play area and no field.

#### Council's response to the objections

#### Performance of Radyr Primary School

- 10. Radyr Primary School is not in Special Measures. Radyr Primary School was last inspected in June 2011. The school's performance was judged to be good with prospects for improvement judged to be adequate. As a result of the recommendations from Estyn, an action plan was drawn up by the school and the school's progress monitored.
- 11. In October 2012, the school was judged to have good progress and was removed from the list of schools requiring Estyn monitoring.
- 12. As set out in Estyn's response to the public consultation (10 October 21 November 2016) (a copy of the full response can be seen at Appendix 2), Estyn are of the view that the proposal is likely to at least maintain the current standards of education in the area.
- 13. In the most recent Welsh Government categorisation of schools the school was categorised as Yellow (an effective school which is already doing well and knows the areas it needs to improve) and it is not expected that the proposal would impact on this.
- 14. During the consultation the Governing Body and Headteacher expressed their desire for the school to become two form entry and their belief that the school has the physical space and resources in place to fully support the proposed increase in pupil numbers. (Copies of the responses are at Appendix 3).
- 15. The current uncertainty of pupil numbers at Radyr Primary School has caused challenges for the School in the areas of budget planning and staff resourcing. A permanent two form intake will mean that there are

no mixed year group classes which will assist in school management planning.

- 16. Whilst concerns have been expressed about the expansion of Radyr Primary School, the school is well placed to meet demand for English-medium community places from the local area and the Council will work with the school to ensure that standards are maintained.
- 17. Changes to any existing accommodation and any new accommodation can cause some disruption, however experience shows that this can be kept to a minimum and children's education does not suffer.

#### Overcrowding at Radyr Primary School

- 18. The Headteacher and the Governors of Radyr Primary School fully support the expansion of the school. In their response to the public consultation, the Governing Body formally noted their desire for the school to become two-form entry: "We believe that the school has the physical space and resources in place to fully support a school of 60 pupils per year group".
- 19. The Headteacher's formal response include the following: "The school has over the years adapted the physical space and resources to fully support a school of 60 pupils and the only necessary accommodation would be an extra classroom. As Radyr is fortunate to have a very large field area and open space a further classroom would not impact on the available playground space for the children."
- 20. As set out in the response from the Governing Body and the Headteacher, the school has the physical space and resources in place to fully support a school of 60 pupils in each year group.
- 21. The School has already made changes to the space and accommodation in order to ensure it has suitable physical space along with appropriate levels of resources to provide for 60 children per year group. The school has a large field and open space and do not feel that an additional classroom would impact on the available playground space for the children.
- 22. In the event of the proposal being progressed to implementation, officers will work with the school to ensure there is sufficient, suitable accommodation available to support the school in the effective delivery of national curriculum requirements.

#### **Requirements of the School Organisation Code**

23. As set out in the School Organisation Code, the following factors should be taken into account by relevant bodies when exercising their function of approving/determining proposals.

#### Quality and Standards

- 24. The Council works closely with the governing bodies of schools to ensure that standards in schools are high, that teaching is good and that leadership and governance is strong. The Council works closely with two organisations in order to monitor the performance of schools and to support school improvement.
- 25. Estyn is the office of Her Majesty's Chief Inspector of Education and Training in Wales. It is a Crown body, established under the Education Act 1992. Estyn is independent of the National Assembly for Wales but receives its funding from the Welsh Government under Section 104 of the Government of Wales Act 1998. Estyn inspects quality and standards in education and training providers in Wales.
- 26. Central South Consortium Joint Education Service (CSCJES) was established in September 2012. The Local Authority has commissioned the Consortium to support and challenge schools in Cardiff.
- 27. When proposing changes of this type to schools Local Authorities are required to refer to the most recent Estyn reports, other evidence from performance monitoring and any other information available on school effectiveness.
- 28. Local Authorities must also demonstrate the likely impact of the proposals on the quality of :
  - outcomes (standards and wellbeing)
  - provision (learning experiences, teaching, care support and guidance and learning environment)
  - leadership and management (leadership, improving quality, partnership working and resource management).

#### Estyn

- 29. Schools are inspected as part of a national programme of school inspection. The purpose of an inspection is to identify good features and shortcomings in schools in order that they may improve the quality of education offered and raise standards achieved by their pupils (Estyn).
- 30. The relevant Estyn Inspection reports provide grades against Key Questions and provide school with recommendations for improvement.
- 31. For Estyn inspections carried out before September 2010, there were seven key questions each with the following grades which could be awarded:

Grade 1 good with outstanding features Grade 2 good features and no important shortcomings Grade 3 good features outweigh shortcomings Grade 4 some good features, but shortcomings in important areas Grade 5 many important shortcomings

- 32. In September 2010 a new common inspection framework was introduced and Estyn inspections carried out after September 2010 provides judgements against three Key Questions.
- 33. Each key question is provided with a judgement:
  - Excellent -many strengths, including significant examples of sectorleading practice
  - Good many strengths and no important
  - Adequate strengths outweigh areas for improvement
  - Unsatisfactory important areas for improvement outweigh strengths
- 34. Inspectors also provide an overall judgement on the school's current performance an on its prospects for improvement.
- 35. Radyr Primary School was last inspected in June 2011. The school's performance was judged to be good with prospects for improvement judged to be adequate.
- 36. In October 2012, the school was judged to have made good progress and was removed from the list of schools requiring Estyn monitoring.

#### Welsh Government categorisation of schools

- 37. In January 2015, the Welsh Government introduced a new categorisation system that considered each school's standards alongside the school's capacity to improve so as to understand the level of support that organisations such as CSC need to give each other in order that they achieve their targets.
- 38. The categorisation system is described below:

Table 1: Welsh Government Categorisation System				
Category	What the category means			
Green	A highly effective school which is well run, has a strong leadership and is clear about its priorities for improvement.			
Yellow	An effective school which is already doing well and knows the areas it needs to improve.			
Amber	A School in need of improvement which needs help to identify the steps to improve or to make change happen more quickly.			
Red	A school in need of greatest improvement and will receive immediate, intensive support.			

39. To determine the colour coded category as explained in the table above, schools are placed in one of four groups for standards (1-4) and for bringing about improvement (A-D) with one being the highest grouping for standards and A being the highest for improvement capacity. Updated categorisations are published every year in January.

#### Radyr Primary School

40. The Welsh Government has categorised the school as Yellow.

School	Standards Grade	Improvement Capacity	Category of Support
Radyr Primary School	1	В	Yellow

41. For further information about the new categorisation scheme, please see Welsh Government's parents' guide to the National School Categorisation System:

http://gov.wales/docs/dcells/publications/150119-parents-guide-en.pdf

42. Details of the Estyn judgements, recommendations, WG categorisation and the Foundation Phase/Key Stage 2 outcomes can be seen at Appendix 4.

#### Outcomes (standards and wellbeing)

- 43. The Council has in place policies to support school improvement e.g. 'High Achievement for All' and Achievement for Inclusion'. It is working to respond to the key principles of the 'School Effectiveness Framework' to secure better learning outcomes and well-being for all children.
- 44. It is not anticipated that there will be any impact on the quality of standards of education or the delivery of the Foundation Phase and Key Stage 2 at Radyr Primary School as a result of this proposal.

#### Provision

45. The proposal would provide appropriately for demand for Englishmedium primary school places in the Radyr and Morganstown areas.

#### Leadership and Governance

- 46. The Council would continue to work with the leadership of Radyr Primary School to continue to ensure a rigorous whole school approach to improvement planning and secure good relationships with parents and other partners in order to ensure pupils receive a high quality education.
- 47. Careful planning would take place during the proposed period of change to avoid any risk of distraction or disruption to leadership and governance that could impact on educational outcomes.

48. The Council has no information to suggest that the Quality and Standards of existing school would be negatively affected by the proposals. The expectation would be that investment in new school facilities would add value and have potential to better support delivery of relevant curriculums and children's learning experiences.

#### Need for places and the impact on accessibility of schools

- 49. The catchment area of Radyr Primary school falls entirely within, and serves part of the Radyr and Morganstown ward. The Radyr and Morganstown ward is also served by Bryn Deri Primary School.
- 50. The Radyr Primary School catchment area lies within the catchment area of Radyr Comprehensive School. Projected demand for English-medium community school places varies in each of the primary school catchment areas within the secondary school catchment, however, the combined demand is at a high level.

#### Recent demand for places

- 51. A growth in the pre-school population has been evident in recent years in the Radyr and Morganstown area.
- 52. School census data (PLASC) confirms that the number of pupils attending English-medium Reception places at any school, resident within the catchment area of Bryn Deri Primary School, exceeded 30 places by 8 pupils in January 2013 and by 4 pupils in January 2014.
- 53. The number of pupils attending English-medium Reception places, resident within the catchment area of Radyr Primary School, exceeded 45 places by 10 pupils in January 2014 and by 2 pupils in January 2015. Initial data analysis suggests that the number of pupils attending Reception at an English-medium primary school also exceeded 45 in January 2016 by 26 pupils.
- 54. In September 2012, to assist in meeting the demand for places in the local area, the Council agreed with the Governing Body of Radyr Primary School to allow the admission of up to 15 additional pupils to the school, utilising spare accommodation in the school.
- 55. In order to continue to accommodate pupils in Radyr and Morganstown in local English-medium schools, and to prevent late applicants being unable to obtain local school places in neighbouring schools, the Council has allowed the admission of up to 60 pupils at entry to Reception in the successive intakes since September 2012.
- 56. The combined demand for English-medium community school places in the Bryn Deri and Radyr catchment areas, and take up of places at the two schools, in recent years is set out below:

Table 4: Pupils enrolled in EM community Reception classes							
	Primary So	chool catch	Pupils admit school	ted to			
Academic	Bryn Deri	Radyr	Bryn Deri Primary	Bryn Deri	Radyr		
Year	Primary	Primary	& Radyr Primary combined	Primary	Primary		
			catchment				
2011/2012	26	29	55	30	38		
2012/2013	38	39	77	30	60		
2013/ 2014	34	55	89	30	60		
2014/ 2015	28	47	75	30	56		
2015/ 2016	25	71	96	30	60		

#### School Class Organisation

- 57. Schools that are highly/ fully subscribed and which also have a Published Admission Number that is not a multiple of 30 pupils are expected to operate mixed age classes. In the case of Radyr Primary School, the Published Admission Number of 45 provided a suitable balance with the demand for places in the area for a number of years and the school was able to balance numbers of pupils in each year group with other year groups, in order to operate as a 1.5 Form entry school.
- 58. Having admitted 60 pupils in September 2012 to meet the demand for places that could not be accommodated elsewhere, and demand for places having remained at a high level, the Council has required the school to admit in excess of 45 pupils each year since and the school has not been able to return to a 1.5 form entry organisation.
- 59. As a consequence of this, the school would require an additional classroom for September 2017 in order for the Council to comply with admitting pupils up to the Published Admission Number of 45 places at an approximate cost of £400,000.

#### Future demand

60. Projected demand based upon NHS data received in 2015 indicates that the number of English-medium community pupils entering Reception will remains at high levels until at least September 2018, the latest year for which data are available.

Table 5 : Future demand for places in EM community Reception classes							
	Primary School catchment area:						
Academic	Bryn Deri	Bryn Deri Radyr Bryn Deri & Radyr combined					
Year		catchment					
2016/ 2017	34	69	103				
2017/ 2018	37	54	91				
2018/ 2019	30	80	110				

- 61. The above projections take account of a positive Cohort Survival Ratio in the area, indicative of pupils moving into the area in the years between the age of 0-4. This ratio is evident in the annual NHS population data update for the Bryn Deri and Radyr catchment areas.
- 62. Projected demand for school places takes account of data supplied by the NHS and the recent take-up of places. The Council is aware of a number of sites approved for housing and/ or under consideration by housing developers that, if progressed, would increase the demand for school places in the local area.
- 63. Whilst any additional housing, if agreed for development, will be expected to include provision for education, any new housing in the locality could create additional demand for school places in addition to that included in projections, at least in the short term. In the event of this being the case consideration would need to be given to how this demand would be met.

#### Local Member consultation (where appropriate)

64. The Local Member was consulted as part of the consultation and is fully supportive of the proposed expansion.

#### Reason for Recommendations

65. To address the shortfall of English-medium primary school places in the Radyr and Morganstown areas by increasing the capacity of Radyr Primary School to allow the school to admit 60 pupils from September 2017.

#### Financial Implications

- 66. This report seeks authority for Radyr Primary School to admit up to 60 pupils from September 2017. As outlined in the report, the school has admitted in excess of its Published Admission Number in recent years and in most years has admitted close to 60 pupils. The revenue funding provided to schools, via the School Funding Formula, is largely predicated on the basis of expected pupil numbers and, therefore, Radyr Primary School has received a share of funding based on the increased level of pupil numbers. As a consequence of formally increasing the potential intake from September 2017, it is not anticipated that there will be a requirement to increase the revenue funding provided to the school and that any additional revenue costs incurred will be met from within the school budget.
- 67. The report refers to the potential need to add an additional classroom to the school site to accommodate the additional numbers. The capital costs associated with this additional classroom, which could total approximately £400,000, will be met from within the Council's annual School Suitability & Sufficiency Budget, approved as part of the Council's 2017/18 Capital Programme. In addition, any revenue costs associated

with the hire of temporary accommodation will need to be met from within revenue budget for the hire of demountable the Council's accommodation. Furthermore. should any of the transport recommendations, outlined in Appendix 6, be implemented, these will need to be subject to a detailed costing exercise and any expenditure incurred will need to also be met from within the existing Suitability & Sufficiency budget. This will entail a review of other commitments against that budget and consideration as to which are the priority works, resulting in a potential phased approach to their implementation, in line with resource availability.

#### Legal Implications

- 68. Under the Education Act 1996, the Council has a responsibility for education and must provide sufficient school places for pupils of compulsory school age.
- 69. A local authority can make proposals to make regulated alterations to a community school which include enlargement of the premises to increase its capacity under section 42 and Schedule 2 of the Schools Standards and Organisation (Wales) Act 2013. The Council is required prior to publishing its proposals to undertake a consultation on those proposals in accordance with section 48 of that Act and the School Organisation Code. The recommendation seeks authority to carry out that statutory consultation.
- 70. Any proposals must be the subject of full and fair consultation and due regard must be had by the Cabinet to the responses before a final decision is taken.
- 71. The Council has to satisfy its public sector duties under the Equality Act 2010 (including specific Welsh public sector duties). Pursuant to these legal duties Councils must in making decisions have due regard to the need to (1) eliminate unlawful discrimination, (2) advance equality of opportunity and (3) foster good relations on the basis of protected characteristics. Protected characteristics are: age, gender reassignment, sex, race including ethnic or national origin, colour or nationality, disability, pregnancy and maternity, marriage and civil partnership, sexual orientation, religion or belief including lack of belief
- 72. As such the decision on whether to proceed to publish intention to implement the proposal has to be made in the context of the Council's public sector equality duties.
- 73. The report identifies that the Equality Impact Assessment has been updated to take into account the consultation and is included in the Statutory Screening Tool at Appendix 5. The purpose of the Equality Impact Assessment is to ensure that the Council has understood the potential impacts of the proposal in terms of equality so that it can ensure that it is making proportionate and rational decisions having due regard to its public sector equality duty. The decision maker must have due regard to the Equality Impact Assessment in making its decision.

- 74. As such the decision on whether to proceed to publish intention to implement the proposal has to be made in the context of the Council's public sector equality duties.
- 75. In accordance with the Welsh Language (Wales) Measure 2011 and the Welsh Language Standards included within the Council's Compliance Notice issued by the Welsh Language Commissioner, the Council must also consider the consultation must also consider (a) opportunities for persons to use the Welsh language, and (b) treating the Welsh language no less favourably than the English language.
- 76. The decision maker must also have regard to certain other matters when making its decision as outlined in the Statutory Screening tool (including where appropriate a Strategic Environmental Assessment). The decision maker is therefore referred to the Screening Tool attached at Appendix 5.

#### HR Implications

- 77. HR People Services will work with the Governing Body of Radyr Primary in readiness for its permanent expansion. In line with the SOP HR Framework the Headteacher and the Governing Body will be encouraged to undertake a review of their staffing structure to ensure that they are sufficient for expansion as the numbers on roll increase. This will have to be balanced against the forecasted school budget. However, it is likely that the permanent expansion of the school will result in the creation of additional permanent vacancies.
- 78. HR People Services will also provide recruitment support in line with the Council's Redeployment and Redundancy Policy which the Governing Body has adopted. This means that any new vacancies arising as a consequence of an increase in the numbers on role, will provide opportunities for staff on the school redeployment register.

#### Equality Impact Assessment

79. An Equality Impact Assessment on this proposal has been carried out. The assessment concluded that this proposal would not adversely affect a particular group in society. If the proposal were to proceed, further equality impact assessments would be undertaken including an assessment on any additional accommodation. (Details of the Equality Impact Assessment can be seen at Appendix 5)

#### Sustainability Assessment

80. A Strategic Environmental Assessment (SEA) of the proposal has been carried out in accordance with European Legislation. The assessment confirms that the proposal is compatible with the environmental objective identified by Cardiff's 21<sup>st</sup> Century: A Strategic Framework for a School Building Improvement Programme. If the proposal were to proceed, an environmental assessment would be carried out as part of the planning application process. (Details of the Sustainability Assessment can be seen at Appendix 5)

#### Transport Matters

81. A Highway Impact Report to assess the potential impact of the proposal has been undertaken (See Appendix 6). The assessment sets out a number of recommendations that would need to be considered in the event of the proposal being progressed to implementation.

#### **Community Impact**

82. The following are taken into account when considering a proposal: Public Open Space, parkland, noise and traffic congestion. Officers will work with school and any community groups to ensure that any proposal(s) brought forward would avoid negative impacts wherever possible.

#### Urgent Decision Exempt from Call-in

- 83. This decision has been certified by the Monitoring Officer as urgent because any delay likely to be caused by the call-in process could seriously prejudice the Council and is in the public interest under section 13 of the Scrutiny Procedure Rules as urgent and the call-in procedure does not apply to it.
- 84. The reason for this is, that the decision has a direct impact upon the decisions about whether or not to admit 15 additional pupils for the school year September 2017/18 which begins on Monday 4 September 2017. The decision is to be considered by Cabinet on 6 July 2017 and any call in would result in the decision not being implemented until after the start of the school term. The delay caused by any call-in to the decision would be that those pupils who would be admitted to the school if the proposal is accepted would not be able to start school at the same time as their other classmates; this would have a substantial prejudicial effect, as this affects the Reception age group and is the start of their compulsory school education Their parents would have to apply to admit them to alternative schools, and may then chose to transfer them which would be disruptive for these pupils, or they may chose for them to remain at alternative schools which would have an impact upon the school's budget and resources.
- 85. The Council is not able to implement, or authorise, any additional admissions prior to the Cabinet decision in relation to this report, because to do so would not be in accordance with Welsh Government's School Organisation Code which requires a determination by Cabinet and because to do so would commit the Council to providing additional resources to the school before Cabinet has made a decision.
- 86. The Chair of the Children & Young People's Scrutiny Committee has been consulted on this matter and has agreed that this report should be certified as urgent.

#### RECOMMENDATIONS

The Cabinet is recommended to:

- 1. Approve the proposals as set out in paragraph 1 without modification
- 2. Authorise officers to take the appropriate actions to implement the proposals as set out in paragraph 1.
- 3. Authorise officers to publish a summary of the statutory objections and the Authority's response to those objections (referred to as the "Objection Report") within 7 days of the determination of the proposal;
- 4. Authorise officers to publish the decision within 7 days of determination of the proposal.
- 5. Delegate the approval of any necessary contracts to the Director of Education and Lifelong Learning in consultation with the Corporate Director Resources & Section 151 Officer, Director of Legal Services and the Cabinet Members for Corporate Services & Performance and Education & Skills.

#### NICK BATCHELAR

Director 30 June 2017

The following appendices are attached:

- Appendix 1 Consultation Document and Statutory Notice
- Appendix 2 Estyn response to public consultation
- Appendix 3 Radyr Primary School Governing Body and Headteacher responses to public consultation
- Appendix 4 Quality and Standards information
- Appendix 5 Statutory Screening Tool
- Appendix 6 Highway Impact Report

This page is intentionally left blank

# 21st Century Schools Consultation Document 2016

The provision of additional English-medium primary school places at Radyr Primary School

10 October - 21 November 2016



This document can be made available in Braille. Information can also be made available in other community languages if needed. Please contact us on 029 2087 2720 to arrang Plage 129



# **Table of Contents**

- 1. Introduction
- 2. How can you find out more and give your views?
- 3. Your views matter
- 4. Explanation of terms used in this document
- 5. Background to the proposal
- 6. The proposal
- 7. Facilities included in a school
- 8. Schools serving the area at present
- 9. School Primary school provision catchment map
- 10. School capacities, condition and suitability of school buildings
- 11. Demand for English-medium places within the Radyr Primary School catchment area
- 12. Recent demand for places
- 13. School Class Organisation
- 14. Future demand
- 15. Alternative options
- 16. How would other schools be affected?
  - English-medium primary schools
  - Welsh-medium primary schools
  - Faith based primary schools
- 17. How would nursery provision be affected?
- 18. Quality and standards
  - Estyn
  - Welsh Government categorisation of schools
  - Standards
  - Provision
  - Leadership and Governance
- 19. How would SEN and EAL provision be affected?
- 20. What are the benefits of the proposal?
- 21. Potential disadvantages of the proposal
- 22. Risks associated with the proposal
- 23. Admissions and catchment area arrangements
- 24. How would secondary catchments/schools be affected?
- 25. Financial matters
- 26. Human Resources Matters
- 27. Transport Matters
- 28. Learner Travel Arrangements
- 29. Impact of the proposal on the Welsh Language
- 30. Equality Matters
- 31. Sustainability Matters
- 32. Considering Community Impact
- 33. Next Steps, how to make your views known and feedback form
  - What happens next?
    - Key Dates
    - Consultation period
    - Statutory Notice
    - Determination of the proposals
    - Decision Notification
- 34. Frequently Asked Questions
- 35. Consultation Response Form

# Introduction

This consultation is an opportunity for people to learn about the school organisation proposal put forward in your area. It is your chance to ask questions and make comments that will be considered when the Council decides how to proceed.

Our consultation process follows Welsh Government guidelines outlined in the School Organisation Code 2013 and therefore a range of individuals and groups are being asked for their views about the proposal.

However, before any decisions are made the Council needs to ensure that it offers a number of opportunities for individuals and interested groups to make their views and opinions on the proposal known.

Table 1 below sets out details of the groups the Council is consulting:

Table 1: Groups the Council is consulting with				
Children and young people	Welsh Ministers			
Parents/carers	Police & Crime Commissioner			
School staff	Central South Consortium Joint			
	Education Service (CSCJES)			
School Governing Bodies	Welsh Language Commissioner			
Local residents	Rhieni dros Addysg Gymraeg (RhAG)			
Local Members/Assembly Members	Trade Unions			
(AMs)/ Regional Assembly				
Members/Member of Parliament (MPs)				
Diocesan Directors of Education	Childcare providers			
Neighbouring Authorities	Mudiad Meithrin			
Neighbouring Primary and Secondary	Wales Pre-School Providers Association			
schools within Cardiff				
Estyn	Clybiau Plant Cymru Kids Club			
Communities First Partnership	National Day Nurseries Association			
Community Council's				

#### How can you find out more and give your views?

A public meeting and drop in session have been arranged where the proposal will be explained. These are provided so you can ask questions and make comments that will be recorded. You may also provide your views in writing.

Table 2: Consultation Meeting Dates					
Nature of Consultation	Date/Time	Venue			
Staff Meeting	20 October 2016 3:30pm	Radyr Primary School			
Governors Meeting	20 October 2016 5:30pm	Radyr Primary School			
Public Meeting	20 October 2016 7 – 8:30pm	Radyr Primary School			
Drop in session	02 November 2016 11am – 1pm	Radyr Library			

Details of the consultation meeting dates are given in Table 2 below:

In addition, workshop sessions will be arranged with Radyr Primary pupils to provide an opportunity for pupils to ask questions and learn more about the proposal and give their views.

#### Your Views Matter

Your views matter and we want you to tell us what you think about the proposal.

You can do this by:

- attending one of the meetings or drop in sessions above.
- completing the consultation response form which can be found on page 26 of this document.
- completing the online response form at <u>www.cardiff.gov.uk/21stCenturySchools</u>.
- contacting the School Organisation Planning Team on (029) 2087 2720, by email to <u>schoolresponses@cardiff.gov.uk</u> or by post to Room 219, County Hall, Atlantic Wharf, Cardiff, CF10 4UW.

The closing date for responses to this consultation is 21 November 2016. Unfortunately responses received after this date will not be considered by the Council.

#### Explanation of terms used in this document

Please note the following terms used throughout this document:

**Community Schools** – a state primary or secondary school for which a local education authority has staffing, premises, and admissions responsibilities.

LA – Local Authority which means the City of Cardiff Council.

**FE** - a Form of Entry refers to a class of 30 children in each year group. A 2FE school is therefore two classes of 30 children in each year group.

**WG** – Welsh Government

**Number on roll data** - the number of pupils attending school excluding nursery age pupils.

**PLASC** - Pupil Level Annual School Census. In January of every year, verified information is collected by schools for submission to the Welsh Government. This includes the number of pupils enrolled in each school, their age groups, home addresses, ethnicity, and data on Welsh language, Free School Meals eligibility, Special Educational Needs and first language.

**CSCJES** – Central South Consortium Joint Education Service. The regional School Improvement Service for the five local authorities of Bridgend, Cardiff, Merthyr Tydfil, Rhondda Cynon Taff and the Vale of Glamorgan.

**Foundation Phase** – The first years of school (ages 3-7)

**Key Stage 2** – The second phase of primary education (ages 7-11)

**SEN** - Special Educational Needs

**FSM** - Free School Meals

**EAL** - English as an Additional Language

**School Action** - When a class or subject teacher identifies that a pupil has SEN they provide interventions that are additional to or different from those provided as part of the school's usual curriculum.

**School Action Plus** - When the class or subject teacher and the SEN Co-ordinator are provided with advice or support from outside specialists, so that alternative interventions additional or different to those provided for the pupil through School Action can be put in place.

**Statemented** - A child has SEN if he or she has learning difficulties which requires special educational provision to be made for him or her. A learning difficulty means that the child has significantly greater difficulty in learning than most children of the same age, or that the child has a disability that needs different educational facilities from those that the school generally provides for children.

**EIA** – An Equality Impact Assessment (EIA) is a process designed to ensure that a policy, project of scheme does not discriminate against any disadvantaged or vulnerable people.

**Statutory Notice** – a statutory notice is the formal publication of a finalised proposal, if approved by the Council's Cabinet and will only be considered once the Cabinet have received a report on all the responses from the consultation. This is a legal requirement as outlined in the School Organisation Code 2013.

**Determine** – when the Council's Cabinet makes its final decision on a proposal, it is said that the proposal has been "**Determined**".

### Background to the proposal

There has been an increased demand for English-medium primary school places in the Radyr and Morganstown areas in the past five years. The area is served by two English-medium community primary schools, Bryn Deri Primary School and Radyr Primary School.

As a temporary measure to meet demand, additional places were provided using a combination of existing and temporary accommodation at Radyr Primary School in September 2012, September 2013, September 2014, September 2015 and September 2016.

Projections indicate that this demand for places will continue to exceed the capacity of local schools in future years and therefore a permanent solution is required. In response to this and in accordance with statutory requirements, the Council is now consulting on a proposal to provide additional English-medium primary school places, with implementation commencing from 2017.

The information within this document will outline the proposal to provide additional English-medium primary school places.

## The Proposal

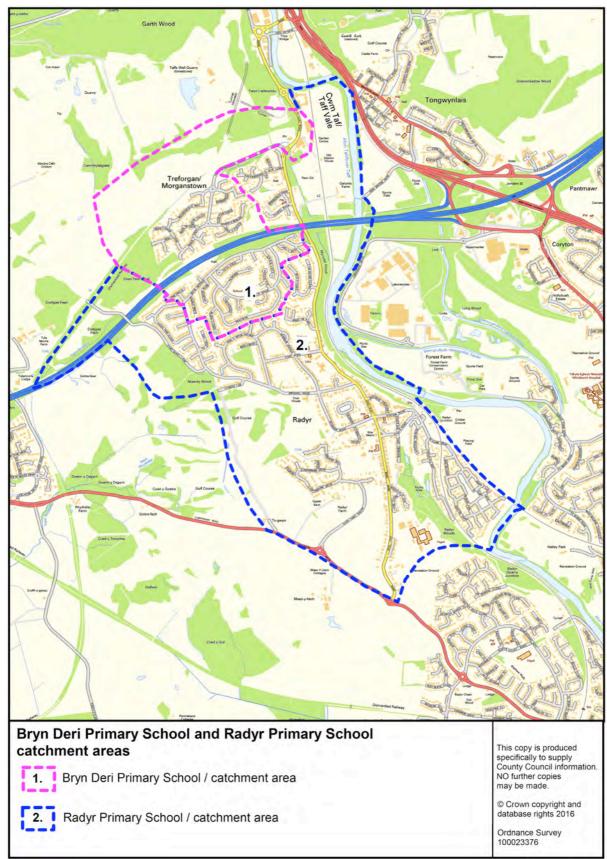
To increase the number of English-medium primary school places by:

• increasing the capacity of Radyr Primary School to allow the school to admit up to 60 pupils from September 2017.

# Facilities included in a school

Any changes to existing or new school accommodation that may be required in the event of the proposal outlined above proceeding to implementation would meet with The Department of Education: Area guidelines for mainstream schools Building Bulletins which set out that the following facilities need to be included in any school:

- Teaching space: internal and external
- Halls/dining area
- Learning resource areas
- Staff and administration
- Storage
- Toilets and personal care
- Kitchen facilities
- Circulation, plant and internal walls
- Withdrawal areas to support small group/SEN working



# Schools serving the area at present

The area is served by two English-medium community primary schools, Bryn Deri Primary School and Radyr Primary School.

The Radyr and Morganstown area is also served by Ysgol Coed y Gof, Pentrebane and Ysgol Gynradd Gwaelod y Garth. The demand for places at both of these schools remains at a high level, however in the first round of admissions for entry in September 2016, all pupils resident in these catchment areas were able to be allocated a place at their catchment area school, if this was stated as their preference. The Council will continue to monitor the demand for Welsh-medium primary school places in the local area, and bring forward appropriate proposals to balance the supply of and demand for places, when necessary.

There is no faith based provision in the Radyr and Morganstown area, however a small number of pupils from this area do attend faith based primary schools in other areas.

# School Capacities, Condition and Suitability of School Buildings

This section sets out the capacities, condition and suitability of School Buildings and existing demand for primary school places that serve the Radyr and Morganstown areas.

Table 3 below provides details of school capacities and information regarding the condition and suitability of school buildings.

Table 3: Capacity, o	Table 3: Capacity, condition and suitability of schools serving the Radyr/Morganstown areas							
Name of School	Language medium/ Category of School	Condition Category as identified by 21 <sup>st</sup> Century Schools Survey	Current Published Capacity (age 4-11)	Published Capacity (nursery – part time places)	Places per year group			
Radyr Primary	English- medium community school	B	315	32	45			
Bryn Deri Primary	English- medium community school	В	184	80	30			
Ysgol Coed y Gof	Welsh- medium community school	В	389	0	60			
Ysgol Gynradd Gwaelod Y Garth	Welsh- medium community school	В	237	40	33			

The published overall school capacity of Bryn Deri Primary School is 184 places. The Published Admission Number, agreed in consultation with the Governing Body of the school, is 30 places for each year group.

The school accommodates 8 teaching classrooms, including the nursery classroom. This allows for one classroom for the nursery and one for each year group from Reception to Year 6.

The published overall school capacity of Radyr Primary School was set in 2008 at 315 places. The Published Admission Number, agreed in consultation with the Governing Body of the school, is 45 places for each year group. The assessed capacity and Admission Number are based on 12 teaching classrooms, including two classrooms in a demountable unit.

A nursery class was established at the school in 2013. An additional demountable unit containing two classrooms was provided, allowing for the new nursery class to be accommodated within an existing classroom within the main building and providing the school with one (net) additional classroom.

The school presently accommodates 14 teaching classrooms, including the nursery classroom. This configuration is one classroom fewer than necessary for the school to organise two classes for each year group from Reception to Year 6.

A reassessment of the capacity, taking into account the use of shared support space in the school, indicates that the school is able to accommodate up to 376 pupils. In the event of the proposal being implemented, sufficient accommodation would be made available to allow the school to accommodate up to 420 primary aged pupils.

# Demand for English-medium places within the Radyr Primary School catchment area

The catchment area of Radyr Primary school falls entirely within, and serves part of, the Radyr and Morganstown ward. The Radyr and Morganstown ward is also served by Bryn Deri Primary School.

The Radyr Primary School catchment area lies within the catchment area of Radyr Comprehensive School. Projected demand for English-medium community school places varies in each of the primary school catchment areas within the secondary school catchment, however, the combined demand is at a high level.

#### **Recent demand for places**

A growth in the pre-school population has been evident in recent years in the Radyr and Morganstown area.

School census data (PLASC) confirms that the number of pupils attending Englishmedium Reception places at any school, resident within the catchment area of Bryn Deri Primary School, exceeded 30 places by 8 pupils in January 2013 and by 4 pupils in January 2014. The number of pupils attending English-medium Reception places, resident within the catchment area of Radyr Primary School, exceeded 45 places by 10 pupils in January 2014 and by 2 pupils in January 2015. Initial data analysis suggests that the number of pupils attending Reception at an English-medium primary school also exceeded 45 in January 2016 by 26 pupils.

In September 2012, to assist in meeting the demand for places in the local area, the Council agreed with the Governing Body of Radyr Primary School to allow the admission of up to 15 additional pupils to the school, utilising spare accommodation in the school.

In order to continue to accommodate pupils in Radyr and Morganstown in local English-medium schools, and to prevent late applicants being unable to obtain local school places in neighbouring schools, the Council has allowed the admission of up to 60 pupils at entry to Reception in the successive intakes since September 2012.

The combined demand for English-medium community school places in the Bryn Deri and Radyr catchment areas, and take up of places at the two schools, in recent years is set out below:

Table 4: Pupils enrolled in EM community Reception classes							
	Primary So	chool catch	Pupils admit school	ted to			
Academic	Bryn Deri	Bryn Deri Radyr Bryn Deri Primary			Radyr		
Year	Primary	Primary	& Radyr Primary	Primary	Primary		
		combined					
			catchment				
2011/2012	26	29	55	30	38		
2012/2013	38	39	77	30	60		
2013/ 2014	34	55	89	30	60		
2014/ 2015	28	47	75	30	56		
2015/ 2016	25	71	96	30	60		

# **School Class Organisation**

Schools that are highly/ fully subscribed and which also have a Published Admission Number that is not a multiple of 30 pupils are expected to operate mixed age classes. In the case of Radyr Primary School, the Published Admission Number of 45 provided a suitable balance with the demand for places in the area for a number of years and the school was able to balance numbers of pupils in each year group with other year groups, in order to operate as a 1.5 Form entry school.

Having admitted 60 pupils in September 2012 to meet the demand for places that could not be accommodated elsewhere, and demand for places having remained at a high level, the Council has required the school to admit in excess of 45 pupils each year since and the school has not been able to return to a 1.5 form entry organisation.

As a consequence of this, the school would require an additional classroom for September 2017 in order for the Council to comply with admitting pupils up to the Published Admission Number of 45 places.

The provision of an additional classroom would result in an enlargement of the premises of the school which would increase the capacity of the school by at least 25% resulting in a significant alteration (know as "regulated alterations") for which proposals must be published (School Organisation Code 2013).

# Future demand

Projected demand based upon NHS data received in 2015 indicates that the number of English-medium community pupils entering Reception will remains at high levels until at least September 2018, the latest year for which data are available.

Table 5 : Future demand for places in EM community Reception classes							
	Primary School catchment area:						
Academic	Bryn Deri	Bryn Deri Radyr Bryn Deri & Radyr combined					
Year		catchment					
2016/ 2017	34	69	103				
2017/ 2018	37	54	91				
2018/ 2019	30	80	110				

The above projections take account of a positive Cohort Survival Ratio in the area, indicative of pupils moving into the area in the years between the age of 0-4. This ratio is evident in the annual NHS population data update for the Bryn Deri and Radyr catchment areas.

Projected demand for school places takes account of data supplied by the NHS and the recent take-up of places. The Council is aware of a number of sites approved for housing and/ or under consideration by housing developers that, if progressed, would increase the demand for school places in the local area.

Whilst any additional housing, if agreed for development, will be expected to include provision for education, any new housing in the locality could create additional demand for school places in addition to that included in projections, at least in the short term. In the event of this being the case consideration would need to be given to how this demand would be met.

# Alternative options

As evidenced in tables 4 and 5, the demand for English-medium community primary school places in the Radyr and Morganstown area has been greater in the Radyr Primary School catchment area than the Bryn Deri Primary catchment area in recent years, and this is projected to continue.

Following the provision of additional accommodation at Radyr Primary School to allow for the establishment of a nursery in 2013, the school would require one further classroom to enable it to operate at two forms of entry (60 places per year group). An alternative option, of expanding Bryn Deri Primary School to allow an admission number of 45 places, would require four further classrooms to be provided. The expansion of Radyr Primary School is therefore considered to be a more cost effective solution, when compared to the expansion of Bryn Deri Primary School.

The catchment areas of Radyr Primary School and Bryn Deri Primary School are abutted by those of the following primary schools:

- Coryton Primary School, Whitchurch
- Danescourt Primary School, Llandaff
- Hawthorn Primary School, Llandaff North
- Pentyrch Primary School, Pentyrch
- Peter Lea Primary School, Fairwater
- Tongwynlais Primary School
- Ysgol Gynradd Gwaelod Y Garth

The number of places available at Coryton, Hawthorn, Pentyrch and Tongwynlais primary schools and the demand for places in each of these catchment areas broadly balances with places available at each school.

Coryton, Hawthorn and Tongwynlais are geographically distant from Radyr and Morganstown, in terms of safe home to school walking distance. There is no safe walking route between Radyr/ Morganstown and Pentyrch.

Whilst Ysgol Gynradd Gwaelod Y Garth is within a reasonable<sup>1</sup> walking distance of parts of Morganstown, demand for places at the school from within its catchment area also broadly balances with the places available.

Peter Lea Primary School is in close proximity to some parts of the Radyr Primary School catchment area. However, this school falls within the secondary school catchment area of Cantonian High School. The demand for places at the three English-medium community primary schools in the Cantonian catchment (namely Fairwater, Pentrebane and Peter Lea) broadly balances with the places available in these catchment areas combined.

Changes to catchment areas of the above schools, and to Radyr Primary and Bryn Deri Primary, would not therefore provide a sustainable solution to balance the supply of and demand for places across the wider area.

Danescourt Primary School falls within the secondary school catchment area of Radyr Comprehensive High School, is within walking distance of parts of the Radyr Primary School catchment area, and has surplus places in comparison to demand from within its catchment area.

Table 6: Future demand for places in EM community Reception classes						
	Primary Sch	ool catchmer				
Academic Year	Bryn Deri	Radyr	Bryn Deri & Radyr combined catchment	Danescourt	Bryn Deri, Radyr , Danescourt combined catchment	
2016/ 2017	34	69	103	21	124	
2017/ 2018	37	54	91	24	115	
2018/ 2019	30	80	110	26	136	

Projections indicate that it may therefore be possible to provide a broad balance in the overall supply of and demand for places across the catchment areas of Bryn Deri, Radyr and Danescourt Primary Schools.

However, the distribution of children in the catchment area of Radyr Primary School is such that:

- the majority of pupils in the Radyr Primary School catchment area are more than 2 miles from Danescourt Primary School.
- a large proportion of pupils are resident North of the Radyr Primary School site, and would therefore pass the school to commute to Danescourt Primary,
- a large proportion of pupils are resident on the 'Radyr sidings' development and would, based on existing safe walking routes, be required to commute in excess of two miles to Danescourt Primary School.

Danescourt Primary School has also been fully subscribed at entry in recent years. At entry in September 2016, all 60 places available at Danescourt Primary School were allocated and the final place offered, on the basis of proximity to the school, was in closer proximity to the school (1.227 miles) than that of pupils resident on the Radyr sidings estate.

This suggests that in future years, should no action be taken to balance catchment areas, those pupils in the Radyr catchment that are refused admission to the school would also be unlikely to gain admission to Danescourt Primary School.

In summary, retaining existing arrangements would not be likely to provide sufficient places for pupils in the Radyr Primary School catchment area to be accommodated in schools within two miles of the school.

Additionally, implementing this option would also not allow the Council to comply with the published admission arrangements in September 2017 i.e. admitting a minimum of 45 pupils, should there be sufficient successful applicants.

(<sup>1</sup> Reasonable walking distance being less than two miles, this being set as the limit beyond which free home to school transport would have to provided, in accordance with the Council's Home to School Transport Policy).

# How would other schools be affected

The total number of places available at entry to Reception age in the two primary schools, following the implementation of this proposal, would be 90 (30 at Bryn Deri Primary School and 60 at Radyr Primary School). This compares to the existing arrangements, in which the Published Admission Numbers for each school enable up to 75 pupils to be admitted (30 at Bryn Deri Primary School and 45 at Radyr Primary School); however, due to the local demand for places Radyr Primary School has admitted 60 pupils at entry in each year from September 2012.

The proposal, which increases the combined capacity of the two schools, would continue an arrangement that has operated on a temporary basis for five intake years.

### English-medium primary schools

The permanent expansion of Radyr Primary School at 2 forms of entry is expected to more closely match the future demand for places at the school from within the school's catchment area. The proposed expansion continues arrangements in place since 2012 which have not had a negative impact on local schools.

The expansion in capacity to this size would allow for an increase in the number of pupils able to be admitted compared to the Published Admission Number, but this is not expected to displace pupils from other schools.

The majority of pupils admitted to Bryn Deri Primary School and Radyr Primary School in recent years have been resident within the catchment area of these schools. Projections based on pre-school pupil population data suggest that this would continue, and that few surplus places would be available.

It is therefore anticipated that the proposed expansion of Radyr Primary School to 2 forms of entry would have little or no effect on the number of pupils on roll at other English-medium schools in the local area.

### Welsh-medium primary schools

The take up of places at the Welsh-medium primary schools serving the area, Ysgol Coed Y Gof and Ysgol Gynradd Gwaelod Y Garth has remained at high levels for a number of years.

The city-wide population and the population in Radyr and Morganstown area have each grown in recent years, and demand for places at Welsh-medium schools has also grown. Ysgol Coed Y Gof and Ysgol Gynradd Gwaelod Y Garth were both fully subscribed in recent years, however both schools are able to accommodate children from other catchment areas.

City-wide, few surplus Welsh-medium places have been available at entry to Reception year. Only 3 other Welsh-medium primary schools had more than 4 surplus places at entry to Reception in September 2015, namely Ysgol Y Berllan Deg in Llanedeyrn (6 places) Ysgol Gymraeg Pwll Coch in Leckwith, (7 places) and Ysgol Gymraeg Pen Y Groes (16 places).

It is therefore anticipated that the proposed expansion of Radyr Primary School to 2 forms of entry would have little or no effect on the number of pupils on roll at Welshmedium schools in the local area.

### Faith-based primary schools

Although there is no faith based primary school provision in the Radyr and Morganstown area, some pupils from this area attend faith based primary schools in other areas.

The most recent school data in 2015 indicates that, from Radyr and Morganstown, two pupils attended Llandaff CiW Primary School and one pupil attended Christ The King Primary School, Llanishen.

Admission to these schools is determined by the Governing Body of the individual school. Llandaff CiW Primary School has been fully subscribed at entry to Reception for a number of years, and the take up of places at Christ The King Primary School has remained at high levels. This is projected to continue in future years and it is not expected that the proposal will impact upon this.

Table 7 below illustrates the number of pupils on roll at schools serving the area and schools in adjacent areas, and the projected numbers of pupils on roll should the proposal proceed as described.

Table 7: Recent and projected numbers on roll at local primary schools should the												
proposal proceed as described												
School	Is this school expected to be affected	NOR at Jan 2011	NOR at Jan 2012					2016/2017 projection	2017/2018 projection		2019/2020 projection	2020/2021 projection
Radyr Primary School – should the proposal not proceed	Yes	310	327	342	350	365	369	383	384	385	370	354
Radyr Primary School – should the proposal proceed	Yes	310	327	342	350	365	369	383	399	415	415	414
Bryn Deri Primary School	No	204	201	192	192	196	204	201	207	206	205	204
Creigiau Primary School	No	333	342	342	357	365	367	370	371	377	380	386
Danescourt	No	282	270	264	303	319	345	355	367	377	386	381

				1	1	1	1	1	1	1	1	
Primary												
School												
Fairwater	No	216	205	201	211	205	216	215	209	203	198	194
Primary												
School												
Holy Family	No	93	95	97	98	108	106	111	113	111	106	104
Primary												
School												
Llandaff CW	No	422	422	422	417	421	420	420	420	420	420	420
Primary	-											
School												
Pentrebane	No	133	133	144	155	164	181	195	223	232	241	258
Primary												
School												
Pentyrch	No	130	125	111	113	122	133	130	136	134	133	131
Primary												
School												
Peter Lea	No	254	267	283	303	311	320	318	320	321	314	310
Primary	-											
School												
Tongwynlais	No	126	135	154	162	180	186	191	193	194	193	192
Primary												
School												
Ysgol	No	354	370	377	373	351	352	366	379	395	403	414
Gymraeg												
Coed Y Gof												
Ysgol	No	192	190	214	226	228	225	239	249	255	259	262
Gynradd												
Gwaelod Y												
Garth												
Ysgol	No	208	207	206	201	207	208	211	210	210	210	210
Pencae												
	L	1	1	1	L	1	I	L	L	L	1	

The projections for each of the above schools, with the exception of Radyr Primary School, represent both the projections as if the proposals were not to proceed and also if the proposals were to proceed. Those pupils unable to gain admission to schools due to oversubscription could elect to attend alternative English-medium, Welsh-medium, Faith, private schools or schools outside of Cardiff and for the purpose of clarity are not added to the Numbers on Roll at alternative schools.

Projections based on actual GP registration data beyond 2018 are not yet available and it is therefore difficult to assess the long-term impact on schools; however, there are no data presently available that suggest a reduction in the overall demand for school places.

# How would nursery provision be affected?

Children in Cardiff are entitled to a part-time nursery place from the start of the term following their third birthday and must attend for a minimum of five half days. Nursery places are not allocated on a catchment area basis. Places are offered in a

local community nursery school or nursery class within two miles of a child's place of residence. If places are unavailable in local community nursery schools or nursery classes, parents may apply for nursery education place funding with a recognised provider designated by the Cardiff Early Childhood Steering Group.

A nursery unit was established at Radyr Primary School in 2013 and currently provides 48 part-time places (24 morning and 24 afternoon). There is scope to increase the number of places provided within the existing accommodation. Demand for nursery places at the school will be kept under review.

Whilst the addition of nursery places would mean there would potentially be a reduced number purchased in the private and voluntary childcare sector, many also provide wrap around places and the opportunities for this could increase with a larger number of families accessing the maintained provision for part time sessions.

It must be noted that accessing a nursery place at a school, does not guarantee a reception place and is subject to a separate primary phase admission process.

# **Quality and Standards**

The Council works closely with the governing bodies of schools to ensure that standards in schools are high, that teaching is good and that leadership and governance is strong. The Council works closely with two organisations in order to monitor the performance of schools and to support school improvement.

Estyn is the office of Her Majesty's Chief Inspector of Education and Training in Wales. It is a Crown body, established under the Education Act 1992. Estyn is independent of the National Assembly for Wales but receives its funding from the Welsh Government under Section 104 of the Government of Wales Act 1998. Estyn inspects quality and standards in education and training providers in Wales.

Central South Consortium Joint Education Service (CSCJES) was established in September 2012. The Local Authority has commissioned the Consortium to support and challenge schools in Cardiff.

When proposing changes of this type to schools Local Authorities are required to refer to the most recent Estyn reports, other evidence from performance monitoring and any other information available on school effectiveness.

Local Authorities must also demonstrate the likely impact of the proposals on the quality of:

- outcomes (standards and wellbeing)
- provision (learning experiences, teaching, care support and guidance and learning environment)
- leadership and management (leadership, improving quality, partnership working and resource management)

### Estyn

Schools are inspected as part of a national programme of school inspection. The purpose of an inspection is to identify good features and shortcomings in schools in order that they may improve the quality of education offered and raise standards achieved by their pupils (Estyn).

The relevant Estyn Inspection reports provide grades against Key Questions and provide schools with recommendations for improvement.

For inspections carried out since September 2010 a common inspection framework was introduced and Estyn inspections carried out after September 2010 provides judgements against three Key Questions:

Key Question 1: How good are outcomes? Key Question 2: How good is provision? Key Question 3: How good are leadership and management?

Each key question is provided with a judgement:

- Excellent –many strengths, including significant examples of sector-leading practice
- Good many strengths and no important areas requiring significant improvement
- Adequate strengths outweigh areas for improvement
- Unsatisfactory important areas for improvement outweigh strengths

Inspectors also provide an overall judgement on the school's current performance and on its prospects for improvement.

Radyr Primary School was last inspected in June 2011. The school's performance was judged to be good with prospects for improvement judged to be adequate.

In October 2012, the school was judged to have good progress and was removed from the list of schools requiring Estyn monitoring.

### Welsh Government categorisation of schools

In 2014 the Welsh Government introduced a new categorisation system that considered each school's standards alongside the school's capacity to improve so as to understand the level of support that organisations such as CSC need to give each other in order that they achieve their targets.

Category of support	What the category means
Green	A highly effective school which is well run, has a strong leadership and is clear about its priorities for improvement.
Yellow	An effective school which is already doing well and knows the areas it needs to improve.

The categorisation system is described below:

Amber	A School in need of improvement which needs help to identify the steps to improve or to make change happen more quickly.
	A school in need of greatest improvement and will receive immediate, intensive support.

To determine the colour coded category of support as explained in the table above, schools are placed in one of four groups for standards (1-4) and for bringing about improvement (A-D) with one being the highest grouping for standards and A being the highest for improvement capacity. Updated categorisations are published every year in January.

The Welsh Government has categorised the school as Yellow.

School	Standards Grade	Improvement Capacity	Category of Support
Radyr Primary School	1	В	Yellow

For further information about the new categorisation scheme, please see Welsh Government's parents' guide to the National School Categorisation System:

http://gov.wales/docs/dcells/publications/150119-parents-guide-en.pdf

Table 8 below/overleaf shows the Estyn judgements, recommendations, WG category and the Foundation Phase and Key Stage 2 data for Radry Primary School (Estyn Inspection June 2011).

Table 8: Estyn judgements and recommendations, WG category, FP & KS 2 data			
School's current Performance	Good		
School's prospect for improvement	Adequate		
Key Questions	Judgement		
Key Question 1: How good are the outcomes?	Good		
Standards	Good		
Wellbeing	Good		
Key Question 2: How good is provision?	Good		
Learning experiences	Adequate		
Teaching	Good		
Care, support and guidance	Good		
Learning environment	Good		
Key Question 3: How good are leadership and	Adequate		
management?			
Leadership	Adequate		
Improving quality	Adequate		
Partnership working	Good		
Resource management	Good		

Recommendations	
R1	Continue to focus on raising
	standards of achievement for all
	pupils
R2	Improve the planning of key skills to
	ensure coherency, progression and
	development across the school
R3	Improve teacher's planning to meet
	the needs of all pupils
R4	Clarify the roles and responsibilities
	of school leaders at all levels to
	improve development planning
R5	Improve the partnership between the
	school and parents or guardians
Welsh Government Support Category	
*Pupils achieving the expected outcome in the	95%
FP areas of learning (2015)	
*Pupils achieving the expected level in the core	96.4%
subjects at KS2 (2015)	
*Attendance (2015)	96.7%

\*further information can be found on the website: mylocalschool.wales.gov.uk

# Standards

The Council has in place policies to support school improvement e.g. 'High Achievement for All' and Achievement for Inclusion'. It is working to respond to the key principles of the 'School Effectiveness Framework' to secure better learning outcomes and well-being for all children.

It is not anticipated that there will be any impact on the quality of standards of education or the delivery of the Foundation Phase and Key Stage 2 at Radyr Primary School as a result of this proposal.

# Provision

The proposal would provide appropriately for demand for English-medium primary school places in the Radyr and Morganstown areas.

# Leadership and Governance

The Council would continue to work with the leadership of Radyr Primary School to continue to ensure a rigorous whole school approach to improvement planning and secure good relationships with parents and other partners in order to ensure pupils receive a high quality education.

Careful planning would take place during the proposed period of change to avoid any risk of distraction or disruption to leadership and governance that could impact on educational outcomes.

# How would SEN and EAL provision be affected?

A child has Special Educational Needs if he or she has a learning difficulty which requires special educational provision. A learning difficulty means the child has significantly greater difficulty in learning than most children of the same age or that the child has a disability that needs different educational facilities than those that the school generally provides for children.

Table 9 below shows the percentage of SEN, FSM, EAL and Minority Ethnic pupils at Radyr Primary School.

Table 9: SEN, FSN	Table 9: SEN, FSM, EAS and Minority Ethnic Information					
2015		Radyr Primary	LA	Wales		
Percentage of SEN Pupils	School Action	11.3%	16.1%	15.1%		
	School Action Plus		6%	8.3%		
	Statemented		1.8%	1.7%		
Percentage of FSM Pupils – 3 year average	N/A	3.7%	23.4%	20.1%		
Percentage of EAL Pupils	N/A	2.9%	21.1%	5.9%		
Percentage of Minority Ethnic Pupils	N/A	16.5%	32.9%	10.6%		

\* further information can be found on the website: mylocalschool.wales.gov.uk.

Schools in Cardiff receive delegated funding to enable them to provide extra support and focussed interventions for pupils who have special educational needs.

The majority of the funding is distributed by a formula which predicts the general level of high incidence needs in each school within Cardiff. Schools use the SEN Formula Funding to provide a range of focussed interventions for pupils with needs at 'School Action' or 'School Action Plus'.

In addition to the Formula Funding, schools may receive 'Complex Needs Enhancement' to enable them to support named children with more complex needs. Pupils with this level of need usually have a statement of special educational needs or a CIDPEY (Cardiff Individual Development Plan for Early Years), which sets out the child's strengths and difficulties, and provides clear information about how the child's learning will be supported at school.

There is no information available that suggests that the proposals would have a negative effect on SEN provision at the schools and the schools would continue to provide SEN support for pupils appropriate to the level of need. However,

consideration would need to be given to how any reconfiguration of buildings would facilitate this ongoing requirement.

There is also no information available that suggests that the proposals would have a negative effect on provision for any group including those who are from minority Ethnic groups or in receipt of free school meals and the schools would continue to provide support appropriate to the individual needs of each pupil.

# What are the benefits of the proposal?

The Council's aims to improve the sufficiency of school places and suitability of school places across Cardiff. This proposal would contribute towards this aim.

The following benefits would be expected to result from this proposal:

- Achieve a better match between the supply and demand for English-medium primary school places within the local area.
- When compared with smaller schools, the scale of a two form entry primary school permits greater flexibility and opportunity for pupils due to an extended, more enhanced and secure financial resource base.
- A two form entry school can provide a greater degree of stability at all levels of leadership including maintaining a full and stable complement of school governors.
- The ability to employ more teaching and support staff would allow the two form entry school to cover a wider range of curriculum expertise.

# Potential disadvantages of the proposal

The proposal could result in potential increased traffic congestion around the school site at drop off/pick up times. However, the Council would work with the Governing Body of the schools to develop a Travel Plan to minimise any potential disruption.

Changes to any existing accommodation and any new accommodation can cause some disruption however experience shows that this can be kept to a minimum and children's education does not suffer.

# Risks associated with the proposal

There is a risk that the expected number of pupils entering Reception does not materialise. Whilst this appears unlikely, officers will ensure projections are kept under review and respond to any such changes in demand accordingly.

There is a possibility of development constraints not yet identified becoming apparent and having both cost and delay implications.

# Admissions and catchment area arrangements

There are no proposed changes to catchment areas as part of this proposal.

There are no plans to change the Council's policy on the admission of children to schools as a result of this proposal.

Detailed information regarding admission arrangements is contained in the Council's Admission to Schools booklet, and this information can also be viewed on the Council's website (www.cardiff.gov.uk).

The Council would implement this intake by authorising the admission of pupils in accordance with its published criteria.

# How would secondary catchments/schools be affected?

At the point of expansion, Radyr Primary School would be in the existing Radyr Comprehensive catchment area.

Separate proposals would be brought forward in good time to ensure there are sufficient places to meet demand for English-medium places within the Radyr Comprehensive catchment area if required.

# **Financial Matters**

Any expansion of Radyr Primary School would require investment in the school. This investment would need to be funded through the Council's capital programme which will be determined by the end of February 2017.

The additional revenue costs of the increased pupil numbers September 2017 onwards would be met through the school funding formula which allocates the majority of funding for schools on the basis of pupil numbers.

# Human Resources Matters

The Council's HR People Services would work with the Governing Body of Radyr Primary School in readiness for its permanent expansion (subject to approval). In line with the School Organisation Planning (SOP) HR Framework, the Headteacher and Governing Body will be encouraged to undertake a review of their staffing structure to ensure that they are sufficient for expansion as the number on roll increase. This will have to be balanced against the forecasted school budget. However, it is likely that the permanent expansion of the school would result in the creation of additional permanent vacancies.

HR People Services would also provide recruitment support in line with the Council's Redeployment and Redundancy Policy which the Governing Body has adopted. This means that any new vacancies arising as a consequence of an increase in the numbers on role, would provide opportunities for staff on the school redeployment register.

# **Transport Matters**

A Traffic and Transport Assessment has been commissioned and any implications arising out of this will be considered when a decision on whether to progress the proposal is taken by the Council's Cabinet. Any costs identified through the traffic assessment that are specific to the additional pupils attending Radyr Primary School as opposed to increase in the general population in the area would be met by the Education budget.

# Learner Travel Arrangements

Under these proposals there are no plans to change the Council's policy on the transport of children to and from schools. Any pupils affected by this proposal as a result of catchment areas would be offered the same support with transport as is provided throughout Cardiff and in accordance with the same criteria that apply across Cardiff. The Council's transport policy for school children can be viewed on the Council's website (www.cardiff.gov.uk).

# Impact of the proposal on the Welsh Language

It is not anticipated that there will be any negative impact on the Welsh Language as a result of this proposal.

The teaching of Welsh within an English medium setting is subject to the requirements of the National Curriculum. This would not change with the expansion of the school.

This proposal does not seek to change the number of Welsh-medium primary school places available in the area.

Officers are monitoring birth rates, the yield from proposed housing and the patterns of take up in Welsh-medium provision at primary and secondary age with a view to bringing forward appropriate plans to meet any increased demand.

# **Equality Matters**

An initial Equality Impact Assessment has been carried out. The assessment concluded that this proposal would not adversely affect a particular group in society. The assessment will be reviewed following consultation. If the proposal were to proceed, further equality impact assessments would be undertaken including an assessment on the design for anv new build accommodation or refurbishment/adaptation of existing accommodation.

# **Sustainability Matters**

A Strategic Environmental Assessment (SEA) of the proposal has been carried out in accordance with European Legislation. The assessment confirms that the proposal is compatible with the environmental objectives identified in the SEA of Cardiff's 21st Century: A Strategic Framework for a School Building Improvement Programme. If the proposal were to proceed, an environmental assessment would be carried out as part of the planning application process.

# **Considering Community Impact**

There is a need to increase the number of English community places available without impacting adversely on the community. The following are taken into account when considering a proposal: Public Open Space, parkland, noise and traffic congestion. Officers will work with the school and any community group to ensure that the proposal avoids negative impacts wherever possible.

The school subject to the proposal is an existing school which offers a range of after school activities and may have community organisations offering services from the school facilities. It is not anticipated that there would be a negative impact on any of these activities and the proposal allows for the potential development of community use of the additional facilities.

# Next steps, how to make your views know and feedback form

### What happens next?

### Key Dates

The feedback from this consultation will be collated and summarised, and a report presented to the Council's Cabinet. This consultation report will be available for all persons to view on the Council website and copies can be obtained on request by using the contact details in this document.

There are a number of further stages that the Council would have to go through before a final decision is made by the Council.

These stages are set out in Table 9 below:

Table 9: Further stages	
Statutory Process	Timescale
Consultation Period	10 October – 21 November 2016
Consultation report considered by the	January 2017
Council Cabinet and published on the	
Council website	
Subject to approval statutory notice	February 2017
issued during which time formal written	
objections can be made	
Determination by the Council's Cabinet	To be confirmed
Objection report published on the	To be confirmed
Council's website and notification of	
Cabinet's decision	

The proposed timetable may be subject to change

### Consultation period

The consultation period for these proposals starts on 10 October and ends on 21 November 2016. See page 26 for further details of how to respond and make your views known.

Within 13 weeks of 21 November 2016 a consultation report will be published on the City of Cardiff Council website. Hard copies of the report will also be available on request. The report will summarise the issues raised by consultees during the consultation period and provide the Council's response to these issues. The report will also contain Estyn's view of the proposals.

The Council's Cabinet will consider the consultation report and decide whether or not to proceed with the proposals.

If the Cabinet decides to continue with the proposals the City of Cardiff Council must publish a statutory notice.

### **Statutory Notice**

The statutory notice would be published on the City of Cardiff Council website and posted at or near the main entrance to the schools/sites subject to the notice. Copies of the notice would be made available to schools identified in the notice to distribute to pupils, parents, guardians, and staff members (the school may also distribute the notice by email). The notice sets out the details of the proposals and invites anyone who wishes to object to do so in writing within the period specified.

### **Determination of the proposals**

The City of Cardiff Council Cabinet will determine the proposal. Cabinet may decide to approve, reject or approve the proposal with modifications. In doing so, Cabinet will take into account any statutory objections received.

### **Decision Notification**

Following determination of the proposal all interested parties will be informed of the decision which will be published electronically on the City of Cardiff Council's website.

# Frequently Asked Questions

• What would the proposal mean for children currently attending Radyr Primary School?

Children currently attending Radyr Primary School would remain at the school.

### • Would the proposal have an impact on traffic in the local area?

Traffic and transport implications would be considered as part of the Transport Assessment required in order to achieve planning consent for building works should this proposal be implemented.

### • Would the building works be carried out whilst children are on site?

The City of Cardiff Council has significant experience in the successful delivery of building projects on the sites of occupied schools resulting from the progression of a large and growing school organisation programme. Any building work carried out on the schools site would be managed effectively in consultation with the school management to ensure the full curriculum continues to be delivered and that high education standards and safety standards are maintained.

### • Would there be any change to the uniform?

There are no changes of uniform at any of the schools arising out of this proposal.

### • What about local childcare providers in the area?

The City of Cardiff Council is supportive of Early Years Childcare providers, and as such the aim would be to work with local childcare providers to enable continued service delivery.

### **CONSULTATION RESPONSE FORM** (The provision of additional Englishmedium primary school places at Radyr Primary School)

Your views matter, please tell us what you think about the proposal by:

Completing and returning the accompanying questionnaire to the address given at the bottom of the form.

Completing the on line response form at <u>www.cardiff.gov.uk/21stcenturyschools</u>

Or if you prefer you can e-mail your views to: <a href="mailto:schoolresponses@cardiff.gov.uk">schoolresponses@cardiff.gov.uk</a>

Please note that all comments sent in writing or by e-mail must contain the full name and full postal address of the person making the comments.

The closing date for responses to this consultation is 21 November 2016. Unfortunately no responses received after this date can be considered by the Council.

Responses received from consultees who are opposed to the proposal will be considered as part of the consultation report, but will **not** be treated as statutory objections. Objections could only be registered following publication of a **statutory notice**.

Any responses received can be requested under the Freedom of Information Act and may have to be made public, however any information that would identify an individual such as an e-mail address, name or postal address would be removed.

Do you support the proposal to provide additional English-medium primary school places at Radyr Primary School from 2017?

Yes No

If you do not support the proposal, please give your reasons together with any changes or alternatives that you would like to suggest.

Do you wish to make any other comments?

Your status:	Governor Pupil Member of Staff	

Thank you for your comments

Please tick the box below if you wish to be notified of publication of the consultation report

Please return this form to the School Organisation Planning Team, Room 422, County Hall, CF10 4UW by 21 November 2016.

docu tick telej	ument this bo phone	ment is about changes proposed to schools in your area. You have been sent this for you to find out more about this proposal and for you to give your views. Please ox if you require this information in your language and write your name, address and number in English or Welsh in the large box at the bottom of the form. Please return o the address at the top of the form.
FR		Ce document est sur les changements proposés dans les écoles de votre region. Vous avez été envoyé ce document pour que vous vous renseigner d'avantage au sujet de la proposition et pour vous de donner votre opinion. Veuillez cocher cette case si vous avez besoin de cette information dans votre langue et ecrire votre nom, l'adresse et numero de téléphone en Anglais ou en Welsh/Gallois dans la grande case au bas de ce formulaire. S'il vous plait, retourner ce formulaire à l'adresse indiquée au début de ce formulaire.
CN		這份文件是關於您所在地區附近學校更改的提議。該文件已發送給您, 讓您更加了解這些提議,並讓你提出你的意見。
		如果您需要了解這些用你的母語翻譯的信息,請勾選此框.
		在表格末的大框格里,用英語或威爾士語寫你的姓名,地址和電話號碼。並請將本表格寄
		回該表格頂部的地址。
		Warqadani waxay ku saabsantahay aragtida is bedel la doonaayo in lagu sameeyo iskuulada
SM		xaafada. Sadha kadaada kaabaataha faakfaabia ku goraa afkaasa basua, basa salaamadaa
		Fadlan hadaad u baahantahy faahfaahin ku qoran afkaaga hooyo ,hoos calaamadee. Magacaaga,adireeskaaga, iyo telefonkaagaba ku qor afka ingiriisiga , AMA welshka.
		Dibna igu soo dir foomka, adireeska kor ku goran
PL		Dokument ten dotyczy proponowanych zmian w szkołach w Pańskiej okolicy. Wysłano go po to, by mogli się Państwo dowiedzieć więcej na temat projektu oraz wyrazić swoją
		opinię.
		Proszę zaznaczyć to okienko, jeżeli potrzebują Państwo owych informacji w języku ojczystym oraz proszę podać imię, nazwisko, adres i numer telefonu po angielsku lub
		walijsku w dużym okienku na dole formularza. Proszę zwrócić formularz na adres
		podany na górze. Tento dokument se týká změn, které byly navrhnuty školám ve vašem okrsku.
CZ		Dokument vám byl zaslán, abyste se dozvěděli více o tomto návrhu a abyste měli
		možnost vyjádřit své názory. Prosím zaškrtněte toto políčko, pokud potřebujete tuto informaci ve vašem jazyce a
		napište svoje jméno, adresu a telefoní číslo v anglickém nebo velšském jazyce do
		velkého políčka, které je v dolní části tohoto formuláře. Prosím zašlete tento formulář zpět na adresu, která je poskytnuta v horní části tohoto formuláře.
		zoët na adresu, která je poskvtnuta v horní části tohoto formuláře. هذه الوتيقة بخصوص بعض التغييرات المقترحة على المدارس في منطقتك . و لقد أرسلنا هذه الدفقة الله إي تقام معتم في ما حذيا القتر ما يقتر من أنه في ما
AR		الوثيقة أليك لكى تعلم و تتعرف على هذه المقترحات ثم تبدى رأيك فيها. من فضلك ضع علامة على هذا المربع أذا كنت تحتاج معرفة هذه المعلومات مترجمة ألى لغتك الأصلية ، ثم أكتب
		أسمك ،و عنوانك ، و رقم هاتفك باللغة الأنجليزية أو لغة الويلش في المربع الكبير الموجود بأسفل هذه الورقة
		من فضلك أرسال هذه الورقة ألى العنوان الموجود في أعلى هذه الورقة. यह दस्तावीज़ आपके क्षेत्र में स्कूलों के लिए प्रस्तावित परिवर्तनों के बारे में हैं। आपको यह
HD		यह दस्तावाज़ आपक क्षेत्र में स्कूला कालए प्रस्तावित परिवतना के बारे में हा आपका यह दस्ताविज़ इस प्रस्ताव के बारे में और अधिक जानकारी देने के लिए और इसके बारे में आप
		दस्ताविज इस प्रस्ताव के बार में आर आपके जानकारी दन के लिए और इसके बार में जाप आपने विचार देने के लिए भेजा गया हैं।
		आपने विचार दन के लिए मजा गया है। अगर आपको आपनी भाषा में इस जानकारी की अवश्यक्ता हैं तो कृपया इस बॉक्स में टिक करे,
		अगर आपका आपना भाषा में इस जानकारा का अवश्यक्ता हूँ ता कृपया इस बाक्स में टिक कर, और फॉर्म के ताल पर बड़े बॉक्स में अंग्रेजी या वेल्श में अपना नाम, पता और टेलिफोने नंबर
		लिखे। कृपया इस फार्म को उपर दिए गए पते पर वापस भेजे।
1		

### Please return this form to Room 422, County Hall, Atlantic Wharf, Cardiff CF10 4UW by 24 October 2016

	این اطلاعات راجب عو ض شدن برنامها در مکتب ها در این منطقه است. این اطلاعات برای شما
DR	روان شده است که شما بیشتر راجب این موضع بفهمید و نظر خود را بگیویید.
	این چارخانه را علامت بزنید اگر می خواهید این اطلاعات در زبان خودتان با شید.
	اسم و ادرس و تلفن نمبر خود را در انگللیمیی یا در ولشی در داخل چار خانه کلن که در پایان این نسب می از می از می از می از می این این این این این این این این این ای
	فورم است نوشته کنید. خواهشن پس این فورم را در ادرس که در بالا فورج نوشته است روان کنید.
GJ	આ દસ્તાવેજ તમારાં વિસ્તારની શાળાઓના દરખાસ્ત થયેલ કેરફારો બારામાં છે. આ દસ્તાવેજ
00	તમને દરખાસ્ત બાબત વધુ માફિતી મેળવવાં ને તમારાં અભિપ્રાયો આપવા માટે મોકલાયેલ છે.
	મહેરબાની કરી આ માફિતી તમને તમારી ભાષામાં જોઈએ તો આ ખાનું ભરી દર્શાવો ને તમારું
	નામ, સરનામું ને ટેલીક્ષેન નંબર અંગ્રેજી કે વેલ્શમાં પત્રકના છેવાડે મોટાં ખાનામાં લખો. મઢેરબાની
	કરી આ પત્રક મથાળે આપેલ સરનામે પરત કરશો.
KD	نه م نامه به ده ریاره ی نه و گور انکاریانه به که پیشنیار کر اون بو قرتابخانه کانی ناو چه که ت ا
ND	ته م نامه په ت بو ده نیرین بو نه وه ی تا گاداری نه و پیشنیارانه ت بکه بن و بو چونی خوتمان بو روون بکه بنه و ه.
	تکایه نه و چوار گوشه ب چوکه ده ستنیشان بکه نه گه ر ده ته ویت کوبیپه ك له م از انبارانه به زمانی خوت بو بنیرین. ناوی خوت و نه دره سه که ت و زماره ی ته له فونه که ت به نتگلیزی یان به
	خوت بو بنیرین. تاری خوت و ته دره شه که ت و زمان می که ته کوت که ت به سمیری پار به ویلزی له و چوار گوشه گه وره یه ی خواره وه ی نه م لا په ره یه بنوسه .
	تکلیه ته م لا یه ره بنیره یو نه و نه دره سه ی له سه روی نه م لا په ره نوسراوه مرح
PJ	ਇਹ ਦਸਤਾਵੇਜ ਆਪ ਜੀ ਦੇ ਇਲਾਕੇ ਦੇ ਸਕੂਲਾਂ ਵਿੱਚ ਆਉਣ ਵਾਲੇ ਪ੍ਰਸਤਾਵ ਉਪਰ ਹੈ। ਇਹ ਦਸਤਾਵੇਜ ਆਪ ਦੀ ਇਨ੍ਹਾਂ ਪ੍ਰਸਤਾਵਾਂ ਉਪਰ ਹੋਰ ਜਾਣਕਾਰੀ ਵਧਾਉਣ ਅਤੇ ਆਪ ਦੇ ਸੁਝਾਵ ਲੈਣ ਲਈ ਭੇਜਿਆ ਗਿਆ
	 ਹੈ। ਅੱਖ ਸਾ 150, ਰੱਖਣਾਵਾਂ ਕੋਰਕ ਹਰ ਮੰਤਕਾਰਾ ਵਰਾਕੋਂਟ ਅਤੇ ਆਰ ਦੇ ਮੋਠਾਵ ਲੱਖ ਲਈ ਡੇਮਿਆਂ ਗਿਆਂ
	51
	ਜੇਕਰ ਤੁਹਾਨੂੰ ਇਹ ਜਾਣਕਾਰੀ ਅਪਣੀ ਭਾਸ਼ਾ ਵਿੱਚ ਚਾਹਿਦੀ ਹੈ ਤਾਂ ਇਸ ਖਾਨੇ ਵਿੱਚ ਟਿੱਕ ਕਰੋ ਅਤੇ ਅਪਣਾਂ
	ਨਾਂ, ਪਤਾ ਅਤੇ ਟੈਲੀਫੋਨ ਨੰਬਰ ਇੰਗਲਿਸ਼ ਯਾਂ ਵੈਲਸ਼ ਵਿੱਚ ਫਾਰਮ ਦੇ ਨਿੱਚੇ ਬੱਠੇ ਵੱਢੇ ਖਾਨੇ ਵਿੱਚ ਲਿਖੋ।
	ਕਿਰਪਾ ਕਰਕੇ ਇਹ ਫਾਰਮ ਉਪਰ ਦਿੱਤੇ ਪਤੇ ਤੇ ਵਾਪਸ ਕਰੋ।
UD	میدستاویز آپ کے علاقے میں سکولوں کی جوزہ تیر ملیوں کے بارہ میں ہے۔ آپ کو مید دستاویز اس لیے
	لیے پیچی جارتی ہے تا کہ آپ اس تجویز کے بارہ میں مزید جان سکیں اور اپنی رائے ہے آگاہ کریں۔
	اگرآپ کو بیه علومات اپنی زبان میں جاہیے تو برائے مہر بانی اس خانے میں نشان لگادیں اور اپنانام،
	یے اور فون نمبر انگریز ی یا دیکش زبان میں اس فارم میں بیچے دیے گئے بڑے خانے میں لکھ
	دیں۔مہربانی فرما کر بیفارم او پر دیے گئے بیتہ پروا پس بھجوادیں۔
	ইহা আপনার এলাকার স্কুল গুলিতে পরিবর্তন সম্বন্ধে প্রস্তাবিত একটি ডকিউমেন্ট । এই
BG	ডকিউমেন্টটি আপনাকে পাঠানো হয়েছে আপনার অবগতি এবং অপনার মতামত জানার জন্য ।
	যদি এই তথ্যটি আপনার ভাষায় পেতে চান তবে দয়াকরে এই বাক্সে টিক দিন এক আপনার নাম,
	ঠিকানা ও টেলিফোন নাম্বার ওয়েলশ অথবা ইংরেজীতে এই ফরমের নিচের বড় বাঙ্গের মধ্যে
	লিখুন । দয়াকরে ফরমের উপরে লিখিত ঠিকানায় এই ফরমটি ফেরং পাঠিয়ে দিন ।

	Name:
	Address:
Å	Phone:

### THE CITY OF CARDIFF COUNCIL

#### SCHOOLS STANDARDS AND ORGANISATION (WALES) ACT 2013

### ENGLISH MEDIUM PRIMARY SCHOOL PROVISION

**NOTICE IS HEREBY GIVEN** in accordance with Section 42 of the School Standards and Organisation (Wales) Act 2013 and the School Organisation Code, that the City of Cardiff Council (herein after "the Authority"), having consulted such persons as appeared to them to be appropriate, propose to:

• Increase the capacity of Radyr Primary School, Park Road, Radyr Cardiff, CF15 8DF from 376 places to 420 places to allow the school to admit up to 60 pupils from September 2017.

The school is currently maintained by The City of Cardiff Council.

The Authority undertook a period of consultation before deciding to publish this proposal. A consultation report containing a summary of the issues raised by consultees, the Authority's responses and the views of Estyn is available to view at:

www.cardiff.gov.uk/21stCenturySchools

The current number of pupils at Radyr Primary School is 387 (Reception to Y6), the pupil capacity of the school is 376 and the proposed capacity once the proposal is implemented will be 420.

The number of pupils to be admitted to Radyr Primary School in Reception (the relevant age group), at age 4 or 5, in the first school year in which the proposal will have been implemented will be 60. The numbers of pupils to be admitted to Yrs 1 - 4 will be 60. The number of pupils to be admitted to Yr 5 and Yr 6 will be 45.

The schools will continue to be community schools and will admit pupils of both sexes.

The City of Cardiff Council is the admissions authority and has responsibility for admitting pupils to the schools and sets the admission criteria.

There are no plans to change the Council's policy on the admission of children to schools as a result of these proposals.

Detailed information regarding admission arrangements is contained in the Council's Admission to Schools booklet and this information can also be viewed on the Council's website (www.cardiff.gov.uk)

The admission arrangements for the schools will not make any provision for selection by aptitude, or for pupil banding.

Any arrangements for the transport of pupils will be made in accordance with the Authority's existing policies on school transport.

Within a period of 28 days after the date of publication of these proposals, that is to say by 27 March 2017 any person may object to these proposals.

Objections should be sent to the Director of Education and Lifelong Learning, The City of Cardiff Council, County Hall, Atlantic Wharf, Cardiff CF10 4UW.

Objections may also be sent to the Director of Education and Lifelong Learning, The City of Cardiff Council using the following e-mail address: <u>SchoolResponses@cardiff.gov.uk</u>

Please note that any such objection sent by e-mail must contain the full name and postal address of the objector.

The Authority will publish a summary of any such objections made (and not withdrawn in writing) within the objection period, together with their observations thereon, before the end of 7 days beginning with the day the proposal is determined.

Dated this 28<sup>th</sup> day of February 2017

Signed: Davina Fiore Director of Legal, Governance and Monitoring Officer For the Council of the City and County of Cardiff

### EXPLANATORY NOTE

(This does not form part of the Notice but is intended to explain its general meanings)

The school presently accommodated 14 teaching classrooms, including a nursery classroom. This configuration is one classroom fewer than necessary for the school to organise two classes for each year group from Reception to Year 6.

A reassessment of the capacity, taking into account the use of shared support space in the school, indicates that the school is able to accommodate up to 376 pupils. In the event of the proposal being implemented, sufficient accommodation would be made available to allow the school to accommodate up to 420 primary aged pupils.

A nursery unit was established at Radyr Primary School in 2013 and is currently provides 48 part-time places (24 morning and 24 afternoon). There is scope to increase the number of places provided within the existing accommodation. Demand for nursery places at the school will be kept under review.

Parents of children who are admitted for nursery education will still need to apply for a place at the school if they want their child to transfer to the reception class at Radyr Primary School. Attendance at the nursery will not guarantee admission to the school. This page is intentionally left blank

Estyn response to the proposal to the provision of additional English-medium primary school places at Radyr Primary School.

This report has been prepared by Her Majesty's Inspectors of Education and Training in Wales.

Under the terms of the School Standards and Organisation (Wales) Act 2013 and its associated Code, proposers are required to send consultation documents to Estyn. However Estyn is not a body which is required to act in accordance with the Code and the Act places no statutory requirements on Estyn in respect of school organisation matters. Therefore as a body being consulted, Estyn will provide their opinion only on the overall merits of school organisation proposals.

Estyn has considered the educational aspects of the proposal and has produced the following response to the information provided by the proposer and other additional information such as data from Welsh Government and the views of the Regional Consortia, which deliver school improvement services to the schools within the proposal.

#### Introduction

The proposal is by Cardiff County Council.

The proposal is to increase the capacity of Radyr Primary School to allow the school to admit up to 60 pupils from September 2017.

### Summary I Conclusion

The proposer has suitably outlined the benefits of the proposal in addressing the issue of the increased demand for English medium school places in the Radyr and Morganstown area.

It is Estyn's opinion that the proposal is likely to at least maintain the current standards of education in the area.

### Description and benefits

The proposal is to increase the capacity of Radyr Primary School from an intake of 45 to 60 a year. This has already been a temporary arrangement for the past five years. The proposer has appropriately considered the relative advantages and disadvantages of the proposal when compared with the status quo. For example, it has clearly demonstrated the demand for places in the catchment area as well as the projections for the future demand for places. These are expected to continue to exceed the capacity of local schools in future years.

The proposer has suitably considered the impact on other schools in the area which may be affected by the proposals, including Welsh medium schools and faith schools. It has suitably demonstrated that the proposal is unlikely to have any impact on these schools as the demand for these schools broadly balances with the places available. The proposer has appropriately considered the impact on early years' providers in the area and recognises that an increase in capacity for nursery pupils could have potential impact on private nurseries and the voluntary childcare sector.

The proposer has suitably considered the impact of the proposal on learner travel arrangements, which is likely to be limited because there is no change proposed to the catchment area. It intends to support home to school travel in line with the council's home to school transport policy. Although the proposer has commissioned a Traffic and Transport Assessment this has not been completed in time to be included at this stage of the consultation.

The proposer has completed an initial equality impact assessment that concluded that the proposal would not adversely affect a particular group in society. The proposer also considers the impact of the proposals on the Welsh language and reasonably concludes that there will be no negative impact on the Welsh language or Welsh medium provision in the area.

#### Educational aspects of the proposal

The proposer has provided basic headline data from 2015, but no concise analysis of this data. It has considered the fact that the school's current performance is currently in standards group 1 following national categorisation. The local consortium has placed the school in the yellow colour coded support category that indicates that the school knows what it is doing well and what it needs to improve. The proposer has also appropriately considered the most recent Estyn inspection outcomes for Radyr Primary School in 2011 when the school was placed into the category of Estyn monitoring. The school was subsequently removed from this category in October 2012 after it was judged that it had made good progress against recommendations.

The proposer does not suitably outline the impact of the proposal on provision within the school. However, this proposal has been in place on a temporary basis since September 2012 and it is reasonable to assume that this has already been addressed.

The proposer has appropriately considered the condition of the building for the proposal and that extra capacity would be needed if the proposal were to go ahead. However, it has not identified what work will be carried out in order to do this.

The proposer suitably considers that there is no information available to suggest that the proposal would impact negatively on the current provision offered for pupils with special educational needs, or for individual groups of pupils such as those eligible for free school meals or from ethnic minority groups.

### Governors' response to the two form entry proposal for Radyr Primary School

The Governors of Radyr Primary School fully support the expansion of the school to one of a two form entry.

In recent years the uncertainty of pupil numbers has caused challenges for the school and the Governing Body in the areas of budget planning and staff resourcing. The Finance committee of the Governing Body have found it increasingly challenging to accurately ptan for each financial year due to the inability to accurately predict pupil numbers.

For many years Radyr Primary have had mixed year group classes. The educational opportunities given to these children have never been compromised but mixed age classes are rarely popular with parents or pupils. A permanent two form intake will mean that there are no mixed year group classes which will assist in school management planning.

The Governing Body have formally noted their desire for the school to be one of a two form entry for many years. Members of the Governing Body have actively campaigned for the change for over 18 months. We believe that the school has the physical space and resources in place to fully support a school of 60 pupils per year group. In addition, looking at the demographic data it is clear that if the school does not become one which can take 60 pupils each year, many children who live in catchment will have to travel to alternative schools. We firmly believe that the increase in pupil numbers will improve financial and resource planning which will improve the educational experience of both current and future pupils.

Jane Griffiths

Chair of Governors November 2016

### Headteachers' response to the two form entry proposal for Radvr Primary School

As the Headteacher of Radyr Primary School I fully support the expansion of the school to one of a two form entry, which is an increase of only 15 pupils in total.

For many years Radyr Primary have had mixed year group classes. A permanent two form intake will mean that there are no mixed year group classes which will assist in school management planning, this will also have a positive impact on standards allowing teachers to plan more effectively and differentiate for one year group (not as previously across two).

The school has over the years adapted the physical space and resources to fully support a school of 60 pupils per year group and the only necessary accommodation would be an extra classroom. As Radyr Primary is fortunate to have a very large field area and open space a further classroom would not impact on the available playground space for the children.

Radyr Primary school offers a wide range of after school clubs and increasing the numbers of children on roll and increasing the number of staff would only widen the opportunities available.

The school is fortunate to link closely with the community which offers a range of wrap around care. Many pupils attend the local latchkey provision before and after school along with a number of childminders who collect groups of children from school

The Governing Body have formally noted their desire for the school to be one of a two form entry for many years. Members of the Governing Body have actively campaigned for the change for over 18 months. We believe that In addition, looking at the demographic data it is clear that if the school does not become one which can take 60 pupils each year, many children who live in catchment will have to travel to alternative schools.

It is my opinion that the increase in pupil numbers will improve financial and resource planning which will improve the educational experience of both current and future pupils. If the two form entry proposal is not approved the school would revert to a 45 intake, this would still result in a need for 14 classes with only the funding for 45 pupils having a detrimental financial effect.

Claire Skidmore Headteacher Radyr Primary School November 2016 Quality and Standards Information

School's current Performance	Good				
School's prospect for improvement	Adequate				
Key Questions	Judgement				
Key Question 1: How good are the outcomes?	Good				
Standards	Good				
Wellbeing	Good				
5					
Key Question 2: How good is provision?	Good				
Learning experiences	Adequate				
Teaching	Good				
Care, support and guidance	Good				
Learning environment	Good				
Key Question 3: How good are leadership and management?	Adequate				
Leadership	Adequate				
Improving quality	Adequate				
Partnership working	Good				
Resource management	Good				
Recommendations					
R1	Continue to focus on raising standards of achievement for all pupils				
R2	Improve the planning of key skills to ensure coherency, progression and development across the school				
R3	Improve teacher's planning to meet the needs of all pupils				
R4	Clarify the roles and responsibilities of school leaders at all levels to improve development planning				
R5	Improve the partnership between the school and parents or guardians				
Welsh Government Support Category					
*Pupils achieving the expected outcome in the FP areas of learning (2015)	95%				
*Pupils achieving the expected level in the core subjects at KS2 (2015)	96.4%				
*Attendance (2015)	96.7%				

\*further information can be found on the website: mylocalschool.wales.gov.uk

This page is intentionally left blank

# **Increasing Provision at Radyr Primary School**



# Cardiff Council Statutory Screening Tool Guidance

If you are developing a strategy, policy or activity that is likely to impact people, communities or land use in any way then there are a number of statutory requirements that apply. Failure to comply with these requirements, or demonstrate due regard, can expose the Council to legal challenge or other forms of reproach.

For instance, this will apply to strategies (i.e. Housing Strategy or Disabled Play Strategy), policies (i.e. Procurement Policy) or activity (i.e. developing new play area).

Completing the Statutory Screening Tool will ensure that all Cardiff Council strategies, policies and activities comply with relevant statutory obligations and responsibilities. Where a more detailed consideration of an issue is required, the Screening Tool will identify if there is a need for a full impact assessment, as relevant.

\_\_\_\_\_\_The main statutory requirements that strategies, policies or activities must reflect include:

- Equality Act 2010 Equality Impact Assessment
- Welsh Government's Sustainable Development Bill
- Welsh Government's Statutory Guidance Shared Purpose Shared Delivery
- United Nations Convention on the Rights of the Child
- United Nations Principles for Older Persons
- Welsh Language Measure 2011
- Health Impact Assessment
- Habitats Regulations Assessment
- Strategic Environmental Assessment

This Statutory Screening Tool allows us to meet all the requirements of all these pieces of legislation as part of an integrated screening method that usually taken no longer than an hour.

- The completed Screening Tool must be submitted as an appendix with the Cabinet report.
- The completed screening tool will be published on the intranet.

The Screening Tool can be completed as a self assessment or as part of a facilitated session, should further support be needed. For further information or if you require a facilitated session please contact the Policy, Partnerships and Citizen Focus Team on 2078 8563 e-mail: siadavies@cardiff.gov.uk. Please note:

CARDIFF

Name of Strategy / Policy / Activity: Proposal to provide additional English-medium primary school places in the Radyr and Morganstown area of the city.	Date of Screening: June 2017
Service Area/Section: Education & Lifelong Learning	Lead Officer: Nick Batchelar
Attendees: Self assessment	
What are the objectives of the Policy/Strategy/Project/Procedure/ Service/Function	PleaseprovidebackgroundinformationonthePolicy/Strategy/Project/Procedure/Service/Functionandanyresearchdone[e.g. serviceusersdataagainstdemographicstatistics,similarEIAsdoneetc.]
At its meeting on 19 January 2017, the Cabinet in accordance with the terms of the Schools Standards and Organisation (Wales) Act, approved a recommendation for the publication of a statutory while to increase the capacity of Radyr Primary School from 376 places to 420 places to allow the school to admit up to 60 pupils from September 2017.	There has been an increased demand for English-medium primary school places in the Radyr and Morganstown area in the past four years. The area is served by two English-medium community primary schools, Bryn Deri Primary School and Radyr Primary School. As a temporary measure to meet demand additional places were provided using a combination of existing and temporary accommodation at Radyr Primary School in September 2013, September 2014, September 2015 and September 2016. Projections indicate that this demand for places will exceed the capacity of local schools in future years and therefore a permanent solution is required. The increased number of primary aged pupils will be accommodated in demountable classrooms. The location and installation of the demountable accommodation would be subject to planning consent. Site and financial constraints do not allow for the expansion of existing facilities. If the proposal were to proceed, an equality impact assessment would be carried out at the design stage to ensure the accessibility of the proposed demountable accommodation and to identify any reasonable adjustments that could be made to improve accessibility to existing accommodation. The equality impact assessment would take into account policies such as the Equality Act 2010, TAN 12: Design June 2009 as well as building regulations such as, BS8300, Part M, BB98 and BB102.

# **Part 1:** Impact on outcomes and due regard to Sustainable Development

Please use the following scale when considering what contribution the activity makes:									
+	Positive	Positive contribution to the outcome							
-	Negative	Negative contribution to the outcome							
ntrl	Neutral	Neutral contribution to the outcome							
Uncertain	Not Sure	Uncertain if any contribution is made to the outcome							

	Has the Strategy/Policy/Activity considered how it will		Please Tick			Evidence or suggestion for improvement/mitigation
	impact one or more of Cardiff's 7 Citizen focused Outcomes?	+	-	Ntrl	Un- Crtn	
1.1 Page	<ul> <li>People in Cardiff are healthy;</li> <li>Consider the potential impact on</li> <li>the promotion of good health, prevention of damaging behaviour, promote healthy eating/active lifestyles etc,</li> <li>vulnerable citizens and areas of multiple deprivation</li> <li>Addressing instances of inequality in health</li> </ul>	x				N/A As the open space used by the school is not accessible to the public, the only potential impact of a school organisation proposal would be a loss of visual amenity value. The additional demountable accommodation would be in keeping with the existing school buildings and therefore there would not be a significant impact on the visual amenity value of the school site as a whole.
<b>17</b> 3	<ul> <li>People in Cardiff have a clean, attractive and sustainable environment;</li> <li>Consider the potential impact on</li> <li>the causes and consequences of Climate Change and creating a carbon lite city</li> </ul>	x				The demountable accommodation would be new and therefore would be of suitable environmental quality for the foreseeable future. The demountable accommodation would be approved by Building Control.
	• encouraging walking, cycling, and use of public transport and improving access to countryside and open space	x				To reduce congestion and associated pollution in the vicinity of Radyr Primary School, a Travel Plan which includes schemes such as the Park Safe/Walk Safe scheme which encourages parents to park further away from the school would be explored by the school. A Highways Impact Report to assess the potential impact of
						the proposal has been undertaken (see Appendix 6). The assessment sets out a number of recommendations that would need to be considered in the event of the proposal being progressed to implementation.

	Has the Strategy/Policy/Activity considered how it will		Plea	se Tick		Evidence or suggestion for improvement/mitigation
	impact one or more of Cardiff's 7 Citizen focused Outcomes?	+	-	Ntrl	Un- Crtn	,,, _,, _
	• reducing environmental pollution (land, air, noise and water)			X		Water efficient measures may be possible to a lesser or greater extent depending on the compatibility of existing buildings.
	• reducing consumption and encouraging waste reduction, reuse, recycling and recovery	x				The demountable accommodation would be new and therefore would be of suitable environmental quality for the foreseeable future. The demountable accommodation would be approved by Building Control.
	encouraging biodiversity				x	Any potential impact on the natural environment would be taken into account at an early stage in the planning and design process.
1.3 Page	<ul> <li>People in Cardiff are safe and feel safe;</li> <li>Consider the potential impact on</li> <li>reducing crime, fear of crime and increasing safety of individuals</li> <li>addressing anti-social behaviour</li> <li>protecting vulnerable adults and children in Cardiff from harm or abuse</li> </ul>	x				N/A
<b>第</b> 74	<ul> <li>Cardiff has a thriving and prosperous economy;</li> <li>Consider the potential impact on</li> <li>economic competitiveness (enterprise activity, social enterprises, average earnings, improve productivity)</li> <li>Assisting those Not in Education, Employment or Training</li> <li>attracting and retaining workers (new employment and training opportunities, increase the value of employment,)</li> <li>promoting local procurement opportunities or enhancing the capacity of local companies to compete</li> </ul>	X			x	The school would provide employment. It is likely that the permanent expansion of the school will result in the creation of additional permanent vacancies. Consideration would be given to using local sub-contractors and suppliers.
1.5	<ul> <li>People in Cardiff achieve their full potential;</li> <li>Consider the potential impact on</li> <li>promoting and improving access to life-long learning in Cardiff</li> <li>raising levels of skills and qualifications</li> <li>giving children the best start</li> <li>improving the understanding of sustainability</li> <li>addressing child poverty (financial poverty, access poverty,</li> </ul>	x			x	<ul> <li>The following benefits would be expected to result from this proposal:</li> <li>Achieve a better match between the supply and demand for English-medium primary school places within the local area.</li> <li>When compared with smaller schools, the scale of a two form entry primary school permits greater flexibility and opportunity for pupils due to an extended, more</li> </ul>

	Has the Strategy/Policy/Activity considered how it will		Please Tick			Evidence or suggestion for improvement/mitigation
	impact one or more of Cardiff's 7 Citizen focused Outcomes?	+	-	Ntrl	Un- Crtn	,,,,,,, _
	<ul> <li>participation poverty)</li> <li>the United Nations Convention on the Rights of a Child and Principles for Older persons</li> </ul>	x				<ul> <li>enhanced and secure financial resource base.</li> <li>The ability to employ more teaching staff and support staff would allow the two form entry school to cover a wider range of curriculum expertise.</li> </ul>
1.6	<ul> <li>Cardiff is a Great Place to Live, Work and Play</li> <li>Consider the potential impact on</li> <li>promoting the cultural diversity of Cardiff</li> <li>encouraging participation and access for all to physical activity, leisure &amp; culture</li> <li>play opportunities for Children and Young People</li> <li>protecting and enhancing the landscape and historic heritage of Cardiff</li> <li>promoting the City's international links</li> </ul>			X		Using the Council's online sources there are no cultural heritage receptors recorded within the site boundary.
1.7 Page	<ul> <li>Cardiff is a fair, just and inclusive society.</li> <li>Consider the potential impact on</li> <li>the elimination of discrimination, harassment or victimisation for equality groups</li> </ul>	x				See Equality Impact Assessment below and attached. Recruitment of school staff: The Council's recruitment process would ensure that good practice is followed, including the application of the Council's policies on equal opportunities.
175	<ul> <li>has the community or stakeholders been engaged in developing the strategy/policy/activity?</li> <li>how will citizen participation be encouraged (encouraging actions that consider different forms of consultation, through more in depth engagement to full participation in service development and delivery)?</li> </ul>			x		<ul> <li>Public consultation with relevant stakeholders and pupil consultation as appropriate. A full public consultation was undertaken and ran from 10 October to 21 November 2016. Consultation documents were made available to a range of stakeholders and there were opportunities to meet with officers at a public meeting and drop in session. Officers also met with pupils from Radyr Primary School to discuss their views.</li> <li>Ecological Appraisal - external surveyors if appropriate</li> </ul>
	EQUALITY IMPACT ASSESSMENT (This is attached on page 12)			I 		
1.8	The Council delivers positive outcomes for the city and its citizens through strong partnerships				x	N/A

Has the Strategy/Policy/Activity considered how it will		Pleas	se Tick		Evidence or suggestion for improvement/mitigation		
impact one or more of Cardiff's 7 Citizen focused Outcomes?	+	-	Ntrl	Un-			
<ul> <li>Consider the potential impact on</li> <li>strengthening partnerships with business and voluntary sectors</li> <li>the collaboration agenda and the potential for shared services, cross-boundary working and efficiency savings</li> </ul>				Crtn			

SUMMARY OF APPRAISAL (highlight positive and negative effects of the policy / plan / project being assessed, demonstrating how it contributes to the economic, social and environmental sustainability of the city):

### Economic

- The school would provide employment. It is likely that the permanent expansion of the school will result in the creation of additional permanent vacancies.
- Consideration would be given to using local sub-contractors and suppliers.
- Potential efficiencies if the school facilities were used to deliver community provision outside of school hours.

#### ଭ ଭୁcial

- $\Phi_{1}$  Investment in buildings enables schools to be best placed to provide the opportunities for learners to achieve their potential.
- $\vec{z}$  There could be the potential for community use of school facilities outside of school hours.
- The new proposal would increase English-medium primary school provision to serve the Radyr and Morganstown areas. This should minimise the outflow of pupils to other areas of Cardiff thereby reducing the use of cars or public transport and encouraging walking and cycling to and from school.
- Accessibility has been considered. See Equality Impact Assessment section 3.2.

#### **Environmental sustainability**

# WHAT ACTIONS HAVE BEEN IDENTIFIED OR CHANGES BEEN MADE TO THE POLICY / PLAN / PROJECT AS A RESULT OF THIS APPRAISAL:

Recommendations made in the Equality Impact Assessment /Traffic Assessment at the design stage and any Ecological appraisal would be taken into account in the planning application Design & Access Statement and any Environmental Assessment respectively.

# Part 2: Strategic Environmental Assessment Screening

				Yes	No
<sup>2.1</sup> Does the plan or programme set the framework for future development consent?					
2.2	Is the plan or programme likely to have significant, ponegative, environmental effects?	or		x	
	<ul> <li>Full Strategic Environmental Assessment Screening eded?</li> <li>If yes has been ticked to both questions 2.1 and 2.2 then the answer is yes</li> <li>If a full SEA Screening is required then please</li> </ul>	Yes	An SEA underta (attach	aken	een

If you have any doubt on your answers to the above questions regarding SEA then please consult with the Sustainable Development Unit on 2087 3228 sustainabledevelopment@cardiff.gov.uk

# Part 3: Habitat Regulation Assessment (HRA)

arrange (details below)

		Yes	No	Unsure
3.1	Will the plan, project or programme results in an activity which is known to affect a European site, such as the Severn		x	
	Estuary or the Cardiff Beech Woods?			
3.2	Will the plan, project or programme which steers		х	
	development towards an area that includes a European site,			
	such as the Severn Estuary or the Cardiff Beech Woods or			
	may indirectly affect a European site?			
3.3	Is a full HRA needed?		x	

Details of the strategy will be sent to the County Ecologist on completion of the process to determine if a Habitat Regulation Assessment is needed. For further information please phone 2087 3215 or email biodiversity@cardiff.gov.uk

Page 177

# **Appendix 1 – Statutory Requirements**

It is possible that the Impact Screening Tool will identify the need to undertake specific statutory assessments:

- Equality Impact Assessment: This assessment is required by the Equality Act 2010 and Welsh Government's Equality Regulations 2011.
- **Sustainable Development Bill:** The Bill, when it comes into effect, will require sustainable development (SD) to be a central organising principle for the organisation. This means that there is a duty to consider SD in the strategic decision making processes.
- Shared Purpose Shared Delivery- The Welsh Government requires local authorities to produce a single integrated plan to meet statutory requirements under a range of legislation. Cardiff Council must therefore demonstrate its contribution towards Cardiff's own integrated plan; "What Matters".
- United Nations Convention on the Rights of the Child: The Children Act 2004 guidance for Wales requires local authorities and their partners to have regard to the United Nations Convention on the Rights of a Child.
- **United Nations Principles for Older Persons:** The principles require a consideration of independence, participation, care, self-fulfillment and dignity.
- **The Welsh Language Measure 2011:** The measure sets out official status for the Welsh language, a Welsh language Commissioner, and the freedom to speak Welsh.
- **Health Impact Assessment:** (HIA) considers policies, programmes or projects for their potential effects on the health of a population
- **Strategic Environmental Impact Assessment:** A Strategic Environmental Assessment (SEA) is an European Directive for plans, programmes and policies with land use implications and significant environmental effects.
- Habitats Regulations Assessment: The Conservation (Natural Habitats, &c.) (Amendment) Regulations 2007 provides a requirement to undertake Habitats Regulations Assessment (HRA) of land use plans.

Page 178

#### Cardiff Council

#### Equality Impact Assessment



Corporate Template

## Policy/Strategy/Project/Procedure/Service/Function Title: To provide additional English-medium primary school places in the Radyr and Morganstown area of the city.

New

Who is responsible for developing and implementing the Policy/Strategy/Project/Procedure/Service/Function?		
Name:	Job Title:	
Janine Nightingale	Head of Schools Organisation, Access & Planning	
Service Team:	Service Area:	
Schools Organisation Planning (SOP)	Education	
Assessment Date: 16/08/16		

#### 1. What are the objectives of the Policy/Strategy/Project/ Procedure/ Service/Function?

To provide additional English-medium primary school places in the Radyr and Morganstown area of the city.

# 2. Please provide background information on the Policy/ Strategy / Project / Procedure / Service / Function and any research done [e.g. service users data against demographic statistics, similar EIAs done etc.]

There has been an increased demand for English-medium primary school places in the Radyr and Morganstown areas for the past four years. The area is served by two English-medium community primary schools, Bryn Deri Primary School and Radyr Primary School.

#### 3 Assess Impact on the Protected Characteristics

#### 3.1 Age

Will this Policy/Strategy/Project/Procedure/Service/Function have a **differential impact [positive/negative/]** on younger/older people?

	Yes	No	N/A
3 to 11 years	х		
11 to 18 years		x	
18 - 65 years		x	
Over 65 years		x	

Please give details/consequences of the differential impact, and provide supporting evidence, if any. Primary school provision (Age 3-11)

The Council aims to improve the sufficiency and suitability of school places across Cardiff.

This proposal would contribute towards this aim. The following benefits would be expected to result from this proposal:

Achieve a better match between the supply and demand for English-medium primary school places within the local area.

When compared with smaller schools, the scale of a two form entry primary school permits greater flexibility and opportunity for pupils due to an extended, more enhanced and secure financial resource base.

A two form entry school can provide a greater degree of stability at all levels of leadership including maintaining a full and stable complement of school governors

The ability to employ more teaching and support staff would allow the two form entry school to cover a wider range of curriculum expertise.

#### **Catchment areas**

The proposal would not result in catchment area changes.

#### Potential impact on community provision (All Ages)

n/a

What action(s) can you take to address the differential impact?

n/a

If no differential impact, explain the reason(s) for this assessment:

#### Transport and traffic

- A Highways Impact Report to assess the potential impact of the proposal has been undertaken (see Appendix 6). The assessment sets out a number of recommendations that would need to be considered in the event of the proposal being progressed to implementation.
- Management of access to the school site prior/during parent drop off and pick up times would help with health & safety.
- Cardiff's Supplementary Planning Guidance (Access, Circulation and Parking Standards 2010) sets out that all new or expanded schools are required to develop a Travel Plan for submission with a planning application. A Travel Plan is a policy and action plan to:
  - o manage transport efficiently
  - improve access by all means of travel for employees, visitors, patients and students
  - encourage sustainable transport walking, cycling, public transport and car sharing
  - reduce car use.
- A School Travel Plan is specifically designed to address the transport needs of pupils and staff and will vary according to the nature of the education being provided and the catchment area of the school.

#### Employed age group

Redeployment opportunities

Page 180

There may still be a perception that redeployment opportunities to the new school could be affected by age. The Council's procedure for managing staffing changes arising from reorganisation would be used in implementing any changes as a result of this proposal. This would ensure that good practice is followed, including the application of the Council's policies on equal opportunities.

#### 3.2 Disability and Access

Will this Policy/Strategy/Project/Procedure/Service/Function have a **differential impact [positive/negative]** on disabled people?

	Yes	No	N/A
Hearing Impairment		x	
Physical Impairment		x	
Visual Impairment		x	
Learning Disability		X	
Long-Standing Illness or Health			X
Condition			
Mental Health			X
Substance Misuse			X
Other			X

Please give details/consequences of the differential impact, and provide supporting evidence, if any.

What action(s) can you take to address the differential impact?

#### If no differential impact, explain the reason(s) for this assessment:

If the proposal were to proceed, an equality impact assessment would be carried out at the design stage on the accessibility of the new demountable build accommodation. The equality impact assessment would take into account policies such as the Equality Act 2010, TAN 12: Design June 2009 as well as building regulations such as, BS8300, Part M and relevant Building Bulletins.

#### New demountable accommodation

The design would take into account the needs of the following:

- Those with a hearing impairment e.g. appropriate acoustics, British Sign Language images/symbols and portable/static hearing loops.
- Those with a visual impairment e.g. the use of colour to differentiate between the function of spaces, tactile maps and Braille language on signs.
- Those with a physical impairment e.g. level threshold doors, lifts with disabled access
- Those with learning disabilities e.g. quiet spaces

The design stage would give consideration to future proofing the accommodation in terms of accessibility. For example, space could be provided to enable accessible toilets to be modified without significant structural changes being required.

Special Educational Needs (SEN) School Action support is provided in the classroom. However, there may be occasions where pupils are withdrawn from a classroom to receive an intervention.

Page 181

#### Transport

Transport for pupils with a disability would not be affected as it would be provided if required to meet the child's needs in accordance with the SEN Code of Practice.

#### 3.3 Gender Reassignment

Will this Policy/Strategy/Project/Procedure/Service/Function have a **differential impact [positive/negative]** on transgender people?

	Yes	No	N/A
Transgender People		х	
(People who are proposing to undergo, are undergoing, or have undergone a process [or part of a process] to reassign their sex by changing physiological or other attributes of sex)			

Please give details/consequences of the differential impact, and provide supporting evidence, if any.

What action(s) can you take to address the differential impact?

If no differential impact, explain the reason(s) for this assessment:

The Council's procedure for securing staffing requirements to implement this proposal would be used in implementing this proposal. This would ensure that good practice is followed, including the application of the Council's policies on equal opportunities.

#### 3.4. Marriage and Civil Partnership

Will this Policy/Strategy/Project/Procedure/Service/Function have a **differential impact [positive/negative]** on marriage and civil partnership?

	Yes	No	N/A
Marriage			Х
Civil Partnership			Х

Please give details/consequences of the differential impact, and provide supporting evidence, if any.
What action(s) can you take to address the differential impact?
If no differential impact, explain the reason(s) for this assessment:
N/A

#### 3.5 Pregnancy and Maternity

Will this Policy/Strategy/Project/Procedure/Service/Function have a **differential impact [positive/negative]** on pregnancy and maternity?

	Yes	No	N/A
Pregnancy		х	
Maternity			N/A

Please give details/consequences of the differential impact, and provide supporting evidence, if any. Page 182

#### What action(s) can you take to address the differential impact?

If no differential impact, explain the reason(s) for this assessment:

If the proposal were to proceed, an equality impact assessment would be carried out at the design stage to identify any reasonable adjustments that could be made to improve accessibility to the new demountable accommodation. The equality impact assessment would take into account policies such as the Equality Act 2010, TAN 12: Design June 2014 as well as building regulations such as, BS8300, Part M and relevant Building Bulletins.

#### 3.6 Race

Will this Policy/Strategy/Project//Procedure/Service/Function have a **differential impact [positive/negative]** on the following groups?

	Yes	No	N/A
White		х	
Mixed / Multiple Ethnic Groups		х	
Asian / Asian British		х	
Black / African / Caribbean / Black British		х	
Other Ethnic Groups		х	

Please give details/consequences of the differential impact, and provide supporting evidence, if any.

What action(s) can you take to address the differential impact?

If no differential impact, explain the reason(s) for this assessment:

The proposal would not have a differential impact upon one particular ethnic group as the provision would be available to all.

#### 3.7 Religion, Belief or Non-Belief

Will this Policy/Strategy/Project/Procedure/Service/Function have a **differential impact [positive/negative]** on people with different religions, beliefs or non-beliefs?

	Yes	No	N/A
Buddhist		х	
Christian		x	
Hindu		х	
Humanist		х	
Jewish		х	
Muslim		x	
Sikh		x	
Other		x	

Please give details/consequences of the differential impact, and provide supporting evidence, if any.

What action(s) can you take to address the differential impact?

If no differential impact, explain the reason(s) for this assessment:

The proposal would not have a differential impact upon faith as the provision would be available to all.

Page 183

The senior staff in a school would be best placed to manage diversity in terms of belief (e.g. provision of a space for prayer).

#### 3.8 Sex

Will this Policy/Strategy/Project/Procedure/Service/Function have a **differential impact [positive/negative]** on men and/or women?

	Yes	No	N/A
Men		х	
Women		х	

Please give details/consequences of the differential impact, and provide supporting evidence, if any.

What action(s) can you take to address the differential impact?

If no differential impact, explain the reason(s) for this assessment:

The Council's procedure for securing staffing requirements to implement this proposal would be used in implementing this proposal. This would ensure that good practice is followed, including the application of the Council's policies on equal opportunities.

#### 3.9 Sexual Orientation

Will this Policy/Strategy/Project/Procedure/Service/Function have a **differential impact [positive/negative]** on the following groups?

	Yes	No	N/A
Bisexual		х	
Gay Men		х	
Gay Women		х	
Heterosexual		х	

Please give details/consequences of the differential impact, and provide supporting evidence, if any.

What action(s) can you take to address the differential impact?

If no differential impact, explain the reason(s) for this assessment:

(Fears that recruitment opportunities could be affected by sexual orientation)

Evidence collated by the Stonewall lobby group alleges that Lesbian, Gay, Bisexual people are likely to be discriminated against in workplace recruitment.

The Council's procedure for securing staffing requirements to implement this proposal would be used in implementing this proposal. This would ensure that good practice is followed, including the application of the Council's policies on equal opportunities.

#### 3.10 Language

Will this Policy/Strategy/Project/Procedure/Service/Function have a **differential impact [positive/negative]** on Welsh Language?

	Yes	No	N/A
Welsh Language		х	
Other languages	Page 184		
	- i ugo i o i		

Please give details/consequences of the differential impact, and provide supporting evidence, if any.

What action(s) can you take to address the differential impact?

If no differential impact, explain the reason(s) for this assessment:

Proposals are brought forward to meet demand for English-medium or Welsh-medium education as appropriate.

#### Other Language support

The proposals would not directly impact on the level of support provided as all support is dependent on the Minority Ethnic Achievement Grant which is reviewed and then renewed according to the results of the annual Needs Assessment Survey. The allocation of teachers and Bi-lingual Teacher Assistants (BTAs) is usually in place for the period of the academic year but is liable to change throughout the year to meet fluctuations in demand.

It is Cardiff Council policy to provide signage in English and Welsh but not in other spoken languages. Therefore, additional way-finding methods would be considered including the use of colour to differentiate between the function of spaces, tactile maps, Braille language on signs and British Sign Language images/symbols.

#### 4. Consultation and Engagement

What arrangements have been made to consult/engage with the various Equalities Groups?

If the proposal proceeds, the Design Equalities Advisory Group (DEAG) and/or the Cardiff Council Access Focus Group (CCAFG) would be given the opportunity to comment at the design stage.

#### 5. Summary of Actions [Listed in the Sections above]

Groups	Actions
Age	See Generic over-arching actions below
Disability	
Gender Reassignment	
Marriage & Civil	
Partnership	
Pregnancy & Maternity	
Race	
Religion/Belief	
Sex	
Sexual Orientation	
Language	
Generic Over-Arching	If the proposal were to proceed, an equality impact assessment
[applicable to all the	would be carried out. The equality impact assessment would take
above groups]	into account policies such as the Equality Act 2010, TAN 12:
	Design June 2009 as well as building regulations such as,
	BS8300, Part M and relevant Building Bulletins.

#### 6. Further Action

Any recommendations for action that you plan to take as a result of this Equality Impact Assessment (listed in Summary of Actions) should be included as part of your Service Area's Business Plan to be monitored on a regular basis.

#### 7. Authorisation

The Template should be completed by the Lead Officer of the identified Policy/Strategy/Project/Function and approved by the appropriate Manager in each Service Area.

Completed By: Rachel Willis	Date: June 2017
Designation: : School Organisation, Access & Planning	
Approved By: Michele Duddridge Hossain	
Designation: School Organisation, Access & Planning	
Service Area: Education	

Environmental Report: Sustainability Appraisal (SA) Incorporating Strategic Environmental Assessment (SEA) of the School Organisation Planning proposal to provide additional English-medium primary school places in the Radyr and Morganstown area of the city.

#### Background

In 2008, a retrospective Strategic Environmental Assessment (SEA) of Cardiff's 21<sup>st</sup> Century: A Strategic Framework for a School Building Improvement Programme (published in 2006) was carried out based on the guidance that supports the European SEA Directive 2001/42/EC.

The retrospective approach to assessment was quality assured by an external consultant and their independent compliance review determined that the report detailing the assessment on the strategic framework met the key requirements set out for reporting the SEA process as required by the SEA Directive.

The retrospective assessment provides the basis for assessing current and future school organisation proposals at a strategic level.

If a proposal were to proceed, an environmental assessment would be carried out as part of the planning application process.

To request a copy of the assessment on the Strategic Framework please contact Rachel Willis, 029 2087 3946, RWillis@cardiff.gov.uk

#### Proposal

To provide additional English-medium primary school places in the Radyr and Morganstown area of the city.

Key:

XX	= very incompatible; very negative effect
x = incompatible; negative effect	
V	= compatible; positive effect
~~	= very compatible; very positive effect
0	= no links; neutral effect
? and/or mitigation	= uncertain effects
DNA	= data not available

See table headers below: \* Comparison of the preferred option to a possible alternative option(s) are required in a SA/SEA.

SEA objective	Proposal		Meet demand by directing pupils to other schools in the area or neighbouring schools and/or revising catchment areas		Do nothing	
	Rating	Commentary/ explanation of compatibility with SEA objective	Rating	Commentary/ explanation of compatibility with SEA objective	Rating	Commentary/ explanation of compatibility with SEA objective
1. Promote a greener economy bygelivering a systainable pattern chools across diff 187		Achieved by expanding an existing school to meet the projected demand for places.	x	The nearest primary school to Radyr Primary School is Bryn Deri Primary School. Increasing primary provision at Radyr Primary School provides the opportunity to achieve high quality school places which meet the needs of Cardiff's growing and changing population, as outlined as a key goal in the Council's Cardiff 2020 document, "A renewed vision for education and learning in Cardiff".	x	There is an immediate need for the Council to provide additional English-medium primary school places in the Radyr area as projections indicate that demand for places will exceed the capacity of local schools in future years and therefore a permanent solution is required. Providing additional English-medium primary school places at Radyr Primary School meets the Council's vision of 4 Key Educational Atms: <b>AIM 1</b> : To improve Educational Attainment; <b>AIM 2</b> : To improve the Sufficiency and

SEA objective			d by directing pupils to other schools in the hbouring schools and/or revising catchment	Do nothir	Do nothing	
	Rating	Commentary/ explanation of compatibility with SEA objective	Rating	Commentary/ explanation of compatibility with SEA objective	Rating	Commentary/ explanation of compatibility with SEA objective
Page 188						Suitability of School Places across Cardiff and ensure we are providing a 21 <sup>st</sup> Century School Standard; <b>AIM 3</b> : To ensure that Cardiff achieves Best Value from its financial resources to improve the efficiency and cost- effectiveness of the education estate. <b>AIM 4</b> : To facilitate the development of Community Focussed Schools, for benefit of the wider community, across Cardiff.
<ul> <li>2. Reduce greenhouse gas emissions through:</li> <li>a) Energy efficient building design and disposing of poor quality surplus accommodation</li> <li>b) Promoting sustainable modes of transport and integrated transport systems</li> </ul>	0 x Mitigation	<ul> <li>An increase in the number of children attending a school could increase the volume of traffic in the immediate vicinity.</li> <li>However, if the demand for school places in an area of the city is not met, pupils without places travel outside of their locality to attend school and are more likely to use polluting modes of transport. Congestion is also exacerbated due to the volume of traffic transversing the city.</li> <li>Traffic and transport implications including measures to encourage walking and cycling would be considered as part of the Transport Assessment for the proposal.</li> <li>Emphasis is placed on travel by active modes where this is possible and on providing the facilities and opportunities at school for students to travel by walking, cycling and public transport. Encouraging active travel to school is a very important means of increasing levels of physical activity in children and tackling the growing problem of childhood obesity. Reducing congestion at the school gate is key to ensuring the safety of pupils and to mitigating impacts on the local neighbourhood.</li> <li>Limited scope for parking would encourage walking and cycling to school.</li> </ul>	N/A	N/A (See comments next to SEA Objective 1. above)	x	Doing nothing is not an option as additional capacity is needed to meet the demand for places. If the demand for school places in an area of the city is not met, pupils without places have to travel outside of their locality to attend school and are more likely to use polluting modes of transport. Congestion is also exacerbated due to the volume of traffic transversing the city.

			Meet demand by directing pupils to other schools in the area or neighbouring schools and/or revising catchment areas		Do nothing	
Ra	ating	Commentary/ explanation of compatibility with SEA objective	Rating	Commentary/ explanation of compatibility with SEA objective	Rating	Commentary/ explanation of compatibility with SEA objective
Page 189 3. Promote health and wellbeing by protecting and enhancing Public Open Space (POS) and improving	0	<ul> <li>Provision of parent parking places is generally not supported by Cardiff Council. This is because such provision would promote travel to school by car, generate local traffic, contribute to congestion and reduce pupil safety. Parking facilities provided at schools is generally only for staff and to meet operational needs.</li> <li>Consideration would be given to providing safe walking routes to existing designated parking in the wider locality.</li> <li>Management of access to the school site prior/during parent drop off and pick up times would help with health &amp; safety.</li> <li>School safety zones could be set up to address health and safety concerns from increased traffic flows in the school vicinity</li> <li>A Traffic and Transport Assessment to assess the potential impact of the proposal has been undertaken (see Appendix 5). The assessment sets out a number of recommendations that would need to be considered in the event of the proposal being progressed to implementation.</li> <li>Cardiff's Supplementary Planning Guidance (Access, Circulation and Parking Standards 2010) sets out that all new or expanded schools are required to develop a Travel Plan for submission with a planning application. A Travel Plan is a policy and action plan to: <ul> <li>manage transport efficiently</li> <li>improve access by all means of travel for employees, visitors and pupils/students</li> <li>encourage sustainable transport – walking, cycling, public transport and car sharing</li> </ul> </li> <li>A School Travel Plan is specifically designed to address the transport needs of pupils and staff and will vary according to the nature of the education being provided and the catchment area of the school.</li> </ul>	N/A	N/A (See comments next to SEA Objective 1. above)	N/A	objective           N/A (See comments next to SEA Objective 1. above)

SEA objective	Proposal		Meet demand by directing pupils to other schools in the area or neighbouring schools and/or revising catchment areas		Do nothing	
	Rating	Commentary/ explanation of compatibility with SEA objective	Rating	Commentary/ explanation of compatibility with SEA objective	Rating	Commentary/ explanation of compatibility with SEA objective
4. <i>Minimise</i> air, light and noise pollution associated with building development and traffic congestion	0 X Mitigation	<ul> <li>a) Builders would be encouraged to minimise air, light and noise pollution during the construction period.</li> <li>The position of the demountable accommodation would seek to minimise any adverse impact on access to natural light for neighbouring properties.</li> <li>b) An increase in the number of children attending the school could increase the volume of traffic in the vicinity of the school.</li> <li>Locating provision central to the area it would serve should reduce this outflow of pupils to schools elsewhere in Cardiff, minimise the use of polluting modes of transport such as cars and buses and encourage walking and cycling to and from school.</li> <li>To reduce congestion and associated pollution the following would be considered: <ul> <li>Formalising the parking regime outside the school to discourage unsafe parking and help with enforcement.</li> <li>The school agrees to a Travel Plan which includes schemes such as the Park Safe / Walk Safe scheme which encourage parents to park further away from the school.</li> </ul> </li> </ul>	N/A	N/A (See comments next to SEA Objective 1. above)	x	If the demand for school places in an area of the city is not met, pupils without places have to travel outside of their locality to attend school and are more likely to use polluting modes of transport. Congestion is also exacerbated due to the volume of traffic transversing the city.
5. <i>Protect</i> and enhance biodiversity, flora and fauna	? Mitigation required?	A Phase 1 survey (Preliminary Ecological Assessment) of the site(s) could be required to identify the main habitats and whether any detailed surveys for protected species are needed. If more detailed surveys are required recommendations to mitigate any impacts on biodiversity would be considered as part of the planning application.	N/A	N/A (See comments next to SEA Objective 1. above)	N/A	N/A (See comments next to SEA Objective 1. above)
6. <i>Protect</i> and enhance the landscape (habitats/visual amenities)	? Mitigation required?	A Phase 1 survey (Preliminary Ecological Assessment) of the site(s) could be required to identify the main habitats and whether any detailed surveys for protected species are needed. If more detailed surveys are required recommendations to mitigate any impacts on biodiversity would be considered as part of the planning application.	N/A	N/A (See comments next to SEA Objective 1. above)	N/A	N/A (See comments next to SEA Objective 1. above)

SEA objective	re Proposal			nd by directing pupils to other schools in the ghbouring schools and/or revising catchment	Do nothing	
	Rating	Commentary/ explanation of compatibility with SEA objective	Rating	Commentary/ explanation of compatibility with SEA objective	Rating	Commentary/ explanation of compatibility with SEA objective
7. Conserve water resources and increase water efficiency in new developments and promote sustainable urban drainage systems	~	Achieved by designing water efficient measures into the building design and addressing drainage through Sustainable Urban Drainage Systems (SUDS).	N/A	N/A (See comments next to SEA Objective 1. above)	N/A	NA (See comments next to SEA Objective 1. above)
8. <i>Promote</i> regeneration by delivering inclusive schools that will improve equality of opportunity and access for all	0	If the proposal were to proceed, an equality impact assessment would be carried out on the accessibility of the design and to identify any reasonable adjustments that could be made to improve accessibility to existing accommodation. The equality impact assessment would take into account policies such as the Equality Act 2010, TAN 12: Design June 2009 as well as building regulations such as, BS8300, Part M and relevant Building Bulletins.	N/A	N/A (See comments next to SEA Objective 1. above)	N/A	N/A (See comments next to SEA Objective 1. above)
Protect and emance designated historic assets	0	There are no registered historic assets within the proposed site.	N/A	N/A (See comments next to SEA Objective 1. above)	N/A	N/A (See comments next to SEA Objective 1. above)

#### Conclusion

The proposal has been assessed to be largely compatible with the environmental objectives used to assess the goal and principles of the "21<sup>st</sup> Century Schools: A Strategic Framework for a School Building Improvement Programme" underpin school organisation proposals.

There has been an increased demand for English-medium primary school places in the Radyr and Morganstown area in the past four years. The area is served by two English-medium community primary schools, Bryn Deri Primary School and Radyr Primary School.

There is an immediate need for the Council to provide additional English-medium primary school places in the Radyr and Morganstown areas as projections indicate that this demand for places will exceed the capacity of local schools in future years and therefore a permanent solution is required.

This page is intentionally left blank

# Radyr Primary School, Cardiff



Transport Projects, City Development, Cardiff County Council, County Hall CF10 4UW



# Highway Impact Report 22 November 2016

	Print name	Signed
Prepared by:	Spiro Panagi	Aug
Checked by	Nicola Grima	N. Grima.
Approved by	Jason Rowlands	Bark

# Contents

1.	Introduction	5
2.	Existing Conditions	7
	Pedestrian Routes School Access Public Transport Injury Collision Report Speed Survey Traffic Survey Parking Survey	
3.	Development Proposals	15
	Vehicular Access and Parking Public Transport Pedestrian Facilities School Access Collision Analysis	

4. Summary and Conclusions

19

# Figures

Figure 1	Site Location and Access
Figure 2	Bus Stop Locations
Figure 3	Road Casualty Collision Plot
Figure 4	AM Peak Parking Survey 0700 and 0900 hours
Figure 5	PM Peak Parking Survey 1500 and 1630 hours
Figure 6	Suggested Measures

## Photos

Photo 1	Heol Isaf Junction with Park Road and Zebra Crossing Facility
Photo 2	Park Road and Zebra Crossing Facility
Photo 3	Park Road and Windsor Avenue Junction
Photo 4	Pedestrian Access
Photo 5	Vehicular Access
Photo 6	Northern School Access

# Appendices

- Appendix A Injury Collision Report
- Appendix B Traffic Surveys

## 1 Introduction

1.1 The Transport Projects team has been commissioned to assess the highway impact of a proposed increase of staff/pupils at Radyr Primary School. A site visit was undertaken to enable an assessment of the effect that the proposals will have on the highway infrastructure in the vicinity of the school and to identify any existing/potential road safety issues.

The information which has been provided sets out that the proposal is to increase capacity of the school from the published 315 pupil spaces of the school to 420 pupil spaces. This is against a background where the school is currently operating at around 380 pupil spaces through using demountable classrooms on site. The school configuration is slightly lower than the classroom requirements for a 2 Form of Entry (FE). There is also a nursery established on site which currently provides 20 pupil spaces in the AM and 24 in the PM, this will not be affected by the development proposals.

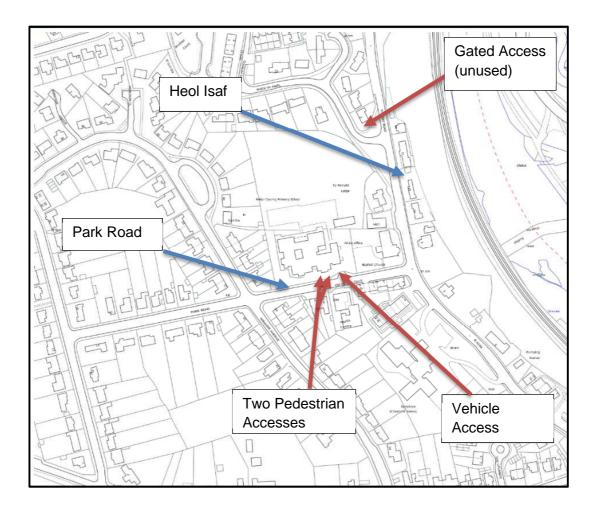
A site visit was undertaken on Thursday 22<sup>nd</sup> September 2016 between 1630 and 1745 hours. In addition to a site walkover survey this report has been informed through the following additional survey work:

- Speed Survey on Heol Isaf between 0800 and 0900 hours on Thursday 15<sup>th</sup> September;
- Peak hour turning count survey at the junctions of Park Road and Heol Isaf and Park Road with Windsor Avenue on Wednesday 14<sup>th</sup> September; and
- Parking surveys undertaken at and around peak network hours on Wednesday 14<sup>th</sup> September.

The survey work and the findings will be discussed later in this report.

The general location of the existing primary school is shown in the context of its local environs below on Figure 1.

## Figure 1 – Site Location and Access



## 2 Existing conditions

2.1 **Pedestrian Routes to School** – There is only one current access approach route to the school this is on the north side of Park Road. A vehicular access is provided and two pedestrian accesses all within close proximity and gated. A further gated access is located to the north of the school entrance, this is accessed from Maes Yr Awel. These two residential streets, Park Road and Maes Yr Awel, are accessed from the local distributor route the B4262 Heol Isaf.

Heol Isaf connects Radyr to Morganstown, the A470 and the M4 to the north and Llantrisant Road, Danescourt and the city centre to the south. As the primary route through Radyr it is a busy commuter corridor. There have been numerous traffic schemes over the recent years to Heol Isaf. In the vicinity of the school a road narrowing and zebra crossing facility is provided to the north of the junction with Park Road. Photo set 1, below, shows the junction with Park Road and the crossing facility.

## Photo Set 1 – Heol Isaf Junction with Park Road and Zebra Crossing



Photo 1a

Photo 1b



Photo 1c

Photo 1d

Park Road is a short connecting route between Heol Isaf in the east to Dan-Y-Bryn Avenue to the west, passing through Windsor Avenue. The section of Park Road between Heol Isaf and Windsor Avenue is primarily of a community character, with some residential dwellings. There are multiple vehicular access points on Park Road, these include The Church Rooms car park, a residential courtyard, Radyr Library, Radyr Primary School, a salon and café.

There is a zebra crossing facility provide near the school pedestrian accesses. Park Road is a bus route and a bus stop for travel in either direction is located close to the school entrance adding to the busy street scene. Photo set 2, below, shows Park Road and the crossing facility.

## Photo Set 2 – Park Road and Zebra Crossing



Photo 2a

Photo 2b

Beyond the four arm junction with Windsor Avenue, Park Road is residential in character. The Park Road junctions with Heol Isaf and Windsor Road are built out, narrowing the Park Road width and provided dropped kerb and tactile paving crossing points. Built out parking areas are also provided in Park Road.

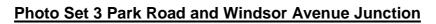




Photo 3a

Photo 3b

The northern gated access from Maes Yr Awel is signed as 'keep out' and 'danger men at work'. Maes Yr Awel is a residential cul de sac which appears to be quiet. Windsor Avenue and Maes Yr Awel route northwards and have links to Public Right of Way footpaths Numbers 12 and 11, respectively. These access onto a route named Pentwyn which is a part distributor of a wider residential estate. The access and Maes Yr Awel is shown below in the section 'School Access'.

The existing pedestrian desire lines to the school are split, east from Heol Isaf and west from Park Road and Windsor Avenue.

To the east the zebra crossing location on Heol Isaf allows safe movement across this busy route from Radyr north and south. To the north of the junction with Park Road, the western footway ends at the junction with Maes Yr Awel.

From the west the local roads are residential in character and likely to be easy to cross in comparison to Heol Isaf.

The Zebra Crossing to the school is positioned near the school pedestrian entrances. The southern side of Park Road is built out for the crossing. The existing guard rail on the school side limits the footway width at the pedestrian access points.

2.2 School Access – As described earlier, the school has two existing pedestrian accesses off Park Road, both close to the crossing facility (see photo set 4). The vehicular access is located further east and the footways do not extend inside the school entrance (see photo set 5). School gates are opened at 0730 hours and locked at 1800 hours. School Keep Clear and the crossing markings prohibit parking across the school frontage.

Park Road has double yellow line TROs around the bellmouths of the Heol Isaf junction and the Windsor Avenue junction. There are traces of previous TROs along Park Road. Parking is contained within built out parking bays, although vehicles can access the Salon and café area parking on both sides of the Zebra Crossing.

The guard rail, on the school side, which channels pedestrians to the Zebra Crossing reduces the effective footway width from 1.8 metres to 1.6 metres. This width is further reduced by the placement of a lighting column.

## Photo 4 – Pedestrian Access



## Photo 5 – Vehicular Access



## Photo Set 6 Northern School Access



## **Public Transport**

2.3 There is no school bus transport provision for this site.

Bus service Route 63 serves the bus stops on Park Road. The bus stops are located opposite the school entrance for westbound travel (Radyr Library Stop) and near the Heol Isaf junction for eastbound travel (Radyr Police Station Stop). The bus stops are simple flag and pole arrangement but do include raised kerbed boarding areas and marked out bus stop areas on the carriageway.

## Figure 2 – Bus stop locations

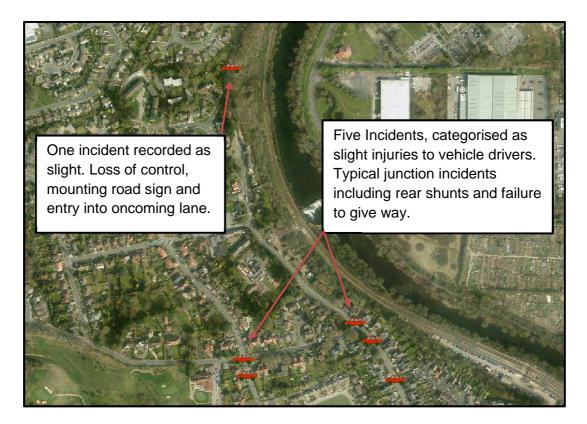


### Injury Collision Report

2.4 Police road casualty data for the most recently available 5 year period has been examined. There are no incidents recorded in the immediate vicinity of the school or the accesses. There are incidents recorded further out from the school site these are shown below. On inspection these do not raise particular concern given the small amount of cluster and the locations near junctions. The incident to the north was isolated but may allude to issues due to speed.

Full details of the collisions are contained at Appendix A; Figure 3 shows a plot of the Road Casualty Collisions.

## Figure 3 – Road Casualty plot



## Speed Survey Analysis

2.5 A speed survey was carried on Heol Isaf at the junction with Park Road. The survey recorded speeds between 0800 and 0900 hours on Wednesday 15<sup>th</sup> September 2016.

The survey data has been interrogated and it can reported that there appears to be no speed related issues. Heol Isaf is subject to a 30 mph speed restriction, the survey captured the free flow speeds of 101 vehicles. The 85<sup>th</sup> percentile speed result was confirmed as 29 mph, one vehicle was recorded as travelling 31 mph and exceeding the speed limit.

## **Traffic Survey**

2.6 Junction turning count surveys were undertaken at the junctions at either end of Park Road at the school location. The surveys were undertaken at the AM and PM network peak hours and an additional school peak PM peak survey.

The survey results confirm that in the school and network AM peak 66 vehicles were recorded travelling east and 36 entering Park Road from Heol Isaf. In the school PM peak 40 vehicles were recorded travelling east and 38

from Heol Isaf. The survey undertaken on Windsor Avenue generally reports less traffic in and out of Park Road. This confirms that parking and stopping occurs on Park Road, there were also vehicles recorded performing u turns to leave via Heol Isaf.

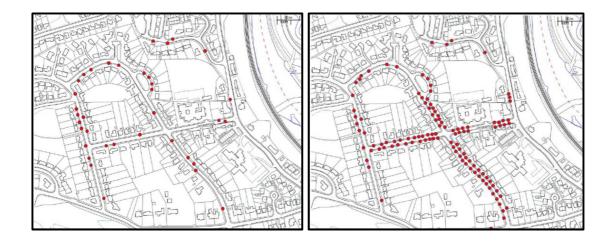
A pedestrian crossing survey was undertaking at the Park Road Zebra facility at the same survey times as the vehicle traffic. The survey recorded 144 crossings in the AM peak, 101 in the school PM peak and 33 in the network PM peak. The crossing is well used despite narrow footways and parking and accesses on the southern side of Park Road.

## **Parking Surveys**

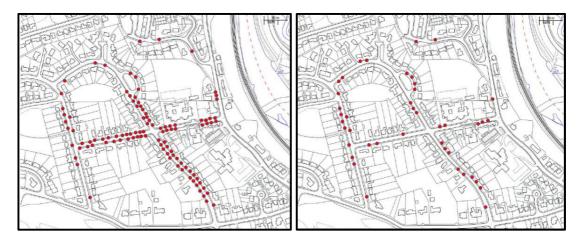
- 2.7 Parking surveys were undertaken to establish the impact of the school start and finish times on the local area. The surveys were undertaken on Wednesday 14<sup>th</sup> September 2016 and comprised of four walkover surveys:
  - 0700 hours, before school starts and residents leave for work to compare to below;
  - 0900 hours, at school time to quantify parental parking;
  - 1500 hours, school finish times to quantify parental parking; and
  - 1630 hours, after school finish to compare to above.

The survey results are contained in Appendix B.

## Figure 4 – AM Parking Survey 0700 and 0900 hours



## Figure 5 – PM Parking Survey 1500 and 1630 hours



The surveys confirm that parents are willing to walk up to 5 minutes from a parking space to take their child to school. The local available parking is heavily used, an increase in pupils being driven to school will push the parking cordon out further and also increase the potential for illegal parking nearer the school and on Heol Isaf.

## **Existing Travel**

2.8 It has not been confirmed that there is an active Travel Plan at the Radyr Primary school site, although one will be required as part of a planning application. The school does record travel choices and provide this information to Cardiff Council to record and monitor the modal travel choices. The most recent data has been obtained and is shown in the table below

#### Percentage Mode Splits for Travel to School

	Radyr Primary School
Walk	30%
Cycle	0%
Scoot/Skate	2%
Bus	14%
Car	41%
Car Share	4%
Park/Walk	8%
Park/Cycle	0%
Taxi	0%
Other	0%

The modal split suggests that walking and private car are the two most popular travel choices, these could be higher if considered with the park and walk percentage. Bus use is higher than normally seen at other schools and could be a result of the close proximity of the bus stops and regular services.

## 3 Development Proposals

3.1 There is no development proposal masterplan which can be reviewed.

The information which has been provided sets out that the proposal is to increase capacity of the school from the published 315 pupil spaces of the school to 420 pupil spaces. This is against a background where the school is currently operating at around 380 pupil spaces through using demountable classrooms on site.

The school configuration is slightly lower than the classroom requirements for a 2 Form of Entry (FE). There is also a nursery established on site which provides 20 AM pupil spaces and 24 in the PM, this will not be affected by the development proposals.

The current school operations are supported by around 40 staff. The level of additional teaching and support staff that would be required for the proposed development has not yet been determined.

## Vehicular Access and Parking

3.2 It is likely that the existing vehicular access will remain as per the current arrangements. There are no concept plans at present to review and therefore assumptions have been made.

The current level of car parking provision on site is 29 and 1 disabled use space. It is therefore assumed that additional on-site parking will need to be catered for to meet the increase in demand.

It appears that the existing Traffic Order for the School Keep Clear will cover the current access layout, however these should be reconsidered should any alteration to the access points be undertaken. There are also outdated TROs on Park Road with single yellow lines at the parking bays near the library and older double yellow lines in parking bay near Heol Isaf junction.

It should be noted that any process to extend or alter the associated Traffic Regulation Order will need to be started well before alterations commence. The process usually takes a minimum of 6 months.

With the increase in the number of pupils at the school, there will be an increase in the number of parents using the Heol Isaf, Windsor Road and Park Road as pick-up/ drop off areas and parking motor vehicles. The parking survey confirms that almost all available parking opportunities in close proximity to the site are taken.

The existing access arrangements around the Zebra Crossing create a number of opportunities for conflict to occur with pedestrians. Access to the library is next to the access to the salon and both the salon and café have

perpendicular shop front parking at the back of the footway. Access to the shop front parking appears to be from over the footway to either side of the crossing.

## Suggested action

3.3 Refresh existing school keep clear signs and remove any outdated TROs.

The provision of bollards around the Zebra Crossing to create a safe crossing area. This should help to achieve a formalisation the shop front parking to the salon access and moving the café parking access further west.

The introduction of a 20 mph speed restriction and school safety zone for the Park Road section between Heol Isaf and Windsor Avenue.

## **Public Transport**

3.4 As there are frequent services and good bus stop provision on Park Road, there are no further requirements as a result of this proposal. The general condition of the carriageway surface is degraded including the bus stop markings. Consider refreshing the road markings as part of the above scheme.

## **Pedestrian Facilities**

3.5 The number of pedestrians accessing the site from outside the site boundary will increase; through either being dropping off/collected in close proximity, by dropped off/collected within a 5 minute walking distance, or through living within walking distance of the school.

The short section of Park Road, the two pedestrian accesses being located close to each other and the proximity of various accesses could create an unsafe situation.

The footway width along Park Road varies from 1.7 to 1.8 metres. The guard rail at the school side of the crossing reduces the effective usable width to 1.6 metres. This width is below modern standard and is exacerbated further by the location of a lighting column in that section of footway.

## Suggested action

Consider opening the northern gated access to pedestrians. This route could serve the pupils who live to the north and potentially shorten journeys to the school grounds, reducing the need for private car use.

The public right of way through to Maes Yr Awel offers a traffic free route into this cul de sac which in itself is a safer environment than Park Road.

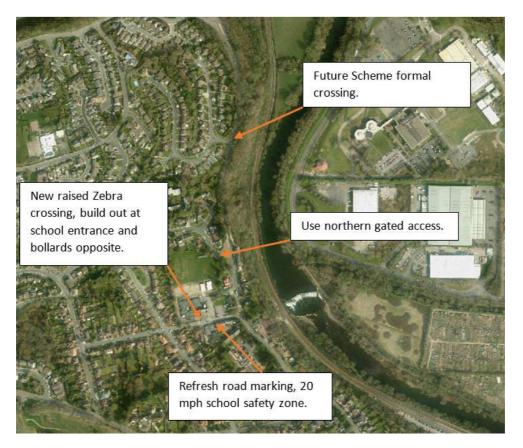
Reconfigure the Zebra Crossing locating the built out area on the school side instead of the opposite side. This will increase the footway width and could be undertaken with the above provision of bollards.

## Suggested further actions

There is an existing Cardiff Future Scheme which relates to the provision of a crossing facility on Heol Isaf. The location of the proposed crossing is to the north of Maes Yr Awel and in the vicinity of the Min-Y-Coed junction, which provides residential access. The footway provision in this area is poor with no footway on the western side of the carriageway, between the Min-Y-Coed junction bellmouth and Maes Yr Awel. Pedestrians need to cross Heol Isaf to access the eastern footway at a point which visibility is not ideal. A formal crossing is required in this area to ensure pedestrian safety.

The data base also shows an Area of Concern at the Park Road Zebra Crossing. The entry suggests a scheme to raise the crossing providing a speed restraint measure.

## Figure 6 – Suggested Measures



## **Collision Analysis**

3.7 Due to relatively good safety record in the vicinity of the site, there are no suggested requirements in relation to casualty reduction in the area. The future scheme is proposed near the location of the incident which could have been caused speed issues.

## 4 Summary and conclusion

The following works are recommended to mitigate any detrimental effects on the adjacent transport infrastructure.

## Cycling

Cycling has reviewed and there are no official cycle routes in the vicinity of the school. Given the age of pupils cycling to school would likely be undertaken on the footways and guided by parents. The footway on Park Road is narrow and the guard rails reduce width to an unsuitable level.

### **Pedestrian routes**

Introduce new pedestrian formal crossing facility on Heol Isaf in the vicinity of Min-Y-Coed to enable pupils to cross safely where the western footway ends.

Open the northern gate to form an additional pedestrian entrance to encourage more walking on quieter residential routes and alleviate congestion outside the school entrances on Park Road.

### Access

Refresh the road lining on Park Road, included the school keep clear markings, bus stops and removal of any outdated TRO markings. Install a school safety zone and reduce speeds to 20 mph on Park Road between Heol Isaf and Windsor Avenue.

Enhance the existing Park Road crossing to a raised Zebra, build out the school entrance footway. Additionally provide bollards on the opposite side to protect vulnerable road users from parking manoeuvres.

## **Public Transport**

Consider increasing the school bus services (if applicable) raise awareness of the public services and the convenient location of the bus stops.

# CARDIFF COUNCIL CYNGOR CAERDYDD



## **CABINET MEETING: 6 JULY 2017**

## OUTTURN 2016/17

## REPORT OF CORPORATE DIRECTOR RESOURCES AGENDA ITEM: 8

# PORTFOLIO: FINANCE, MODENISATION & PERFORMANCE (COUNCILLOR CHRIS WEAVER)

#### Reason for this Report

1. This report serves to inform the Cabinet of the Council's financial position in respect of the year ending 31 March 2017.

#### Background

- 2. The report compares the outturn for the financial year ending 31 March 2017 with the budget for the year for both revenue and capital expenditure and also provides a summary Treasury Management Statement in respect of investments and borrowing. All figures are subject to external audit.
- 3. The final revenue outturn position indicates that the Council has maintained its spending within its overall net budget of £578 million in 2016/17 with a balanced position reported after contributions to and from reserves. Favourable variances within the Summary Revenue Account (SRA) including the previously reported savings of £600,000 against contingency budgets for voluntary severance and £700,000 from lower than anticipated costs of insurance has also enabled contributions to be made to two new strategic reserves that will benefit the Council in the medium term. This includes an allocation of £800,000 to support corporate landlord functions across the Council and to provide a cohesive and commercial operating model for those functions. Funding of £2.532 million has also been allocated to a new Strategic Budget Reserve which will assist the Council in managing the impact of budget reductions over the three year budget period within the Medium Term Financial Plan.
- 4. During the year the Council's monitoring process identified financial pressures in a number of directorates, notably Social Services, City Operations, Corporate Management and Education & Lifelong Learning. This reflected a range of factors including increased demographic and cost pressures, shortfalls in income and the failure to fully achieve the savings targets set as part of the 2016/17 budget. This is reflected in the overall directorate outturn position which shows an overspend of £7.630

million, an increase of £598,000 compared to the monitoring position at month nine. The most significant factor in the increase was additional costs in relation to looked after children including associated legal costs, with a significant increase in the number of children being placed in care during the final quarter of the year. The overall position on directorate budgets included overspends of £6.745 million in Social Services, £1.173 million in City Operations, £329,000 in Corporate Management and £178,000 in Education & Lifelong Learning however these were partly offset by savings in other directorates. The directorate overspends were also partially offset by the £4.0 million general contingency budget which was maintained as part of the 2016/17 budget in order to reflect the quantum, risk and planning status of the proposed savings in 2016/17. The overall position also includes savings in other areas including Capital Financing, Council Tax collection, NDR refunds on Council properties and the Summary Revenue Account.

#### lssues

- 5. An overall summary of the position shows:
  - A comparison of revenue spend against budgets shows a balanced position following transfers to reserves and the funding of voluntary severance costs in 2016/17.
  - Directorate budgets showed an overspend of £7.630 million at the year end with overspends of £6.745 million in Social Services, £1.173 million in City Operations, £329,000 in Corporate Management and £178,000 in Education & Lifelong Learning. The issues faced by these directorates were set out clearly in monitoring reports during the year. These were offset by underspends in other directorates and by the £4.0 million General Contingency Budget.
  - Overall, schools increased their individual reserves by £1.722 million (net). A reduction of £794,000 was also made to the previous ongoing commitments arising from the 2014/15 overspend of £1.9 million on redundancy costs. When this is taken into account the overall increase in school balances is £2.516 million.
  - The Housing Revenue Account (HRA) shows a balanced position after transfers to earmarked reserves. Contributions to reserves include £500,000 to meet future pressures in housing repairs and building maintenance services and £50,000 to reflect pressures in relation to the impact of Welfare Reform on Council tenants. Monitoring reports during the year reflected the intention to allocate the balance of any savings to a new reserve to fund housing development and acquisitions. The transfer to this reserve at the year end was £2.582 million.

• The Council spent £107.987 million on capital expenditure. A comparison of the capital spend against the budget shows an underspend of £21.817 million.

## Revenue

- 6. Appendix 1 shows the financial summary for the year while Appendix 2 provides further details in respect of variations against budget by directorates.
- 7. The 2016/17 savings targets are set out in Appendix 3(a) to this report together with the final outturn positions in terms of savings achieved and shortfalls against targets. An overall shortfall of £6.475 million is reported against the £25.892 million directorate savings targets for 2016/17 with a further shortfall of £1.881 million against the savings targets carried forward from 2015/16 as set out in Appendix 3(b). Compared to the position at month nine this represents an increased shortfall of £222,000 against the 2016/17 savings and £49,000 against the savings targets carried forward from 2015/16. The shortfalls are reflected in the directorate monitoring positions although where possible these have been offset by savings in other budget areas within the directorates. The £4.0 million General Contingency Budget which was allocated to reflect the risk and planning status of the proposed savings in 2016/17 partly offsets these shortfalls. The shortfalls do however represent a significant challenge particularly given the level of further savings targets approved as part of the 2017/18 Budget and the amounts required in future years. The risk of these savings not being achieved was considered as part of the 2017/18 budget process and as a result £1.073 million of these budget savings were written back in the budget. This still leaves an ongoing shortfall of £7.283 million to be achieved in 2017/18 in addition to the budget savings approved as part of the 2017/18 budget process itself. It is essential therefore that the directorates continue to progress any outstanding savings from 2015/16 and 2016/17 so that these are fully achieved in the current financial year. This will be reviewed as part of the financial monitoring process in 2017/18.
- 8. The Summary Revenue Account (SRA) consolidates the overall revenue position for the Council and includes various adjustments to the Council's accounts including the revenue impact of changes to the Council's bad debt provisions, the revenue effect of balance sheet adjustments and any prior year revenue items which have impacted on the overall revenue position of the Council. It also consolidates the final position in relation to contingency budgets and any adjustments arising from these and includes a number of commitments including transfers to earmarked reserves and provisions. Favourable variances within the SRA including the previously reported savings of £600,000 against contingency budgets for voluntary severance and £700,000 from lower than anticipated costs of insurance has enabled a number of contributions to be made to earmarked reserves at the year end. This includes contributions to three new reserves as set out in appendix 4 to this report, which are subject to Cabinet approval. This includes an allocation of £800,000 to support corporate landlord functions across the Council and to provide a

cohesive and commercial operating model for those functions. A new reserve has also been created to provide funding flexibility against the Council's costs in relation to the Shared Regulatory Service and an amount of £243,000 has been allocated to this reserve. This reflects the Council's share of the 2015/16 surplus on the Shared Service arrangement which was confirmed and received in 2016/17 and initially credited to the SRA as a prior year item. In addition, funding of £2.532 million has also been allocated to a new Strategic Budget Reserve which will assist the Council in managing the impact of budget reductions over the three year budget period within the Medium Term Financial Plan. A number of contributions to and from provisions were also reflected in the SRA. The most significant of these were a £187,000 contribution to a provision for anticipated commitments at the Cardiff Market and the write back of £248,000 in relation to a previous provision for water / drainage costs which is no longer required.

- In total, the redundancy costs incurred during the year amounted to 9. £1.051 million. This is lower than 2015/16 (£2.027 million) and significantly lower than in recent years with the comparative cost in 2014/15 totalling £11.861 million. The £1.051 million includes £636,000 in respect of school-based staff. The overall redundancy figure also includes £60,000 which was funded via the Housing Revenue Account. In line with the Code of Practice on Local Authority Accounting these figures include provision in the 2016/17 accounts for payments relating to severance costs paid in 2017/18 as a result of budget savings agreed in 2016/17. As set out in the month nine monitoring report, having considered the level of payments required to be met from the voluntary severance budget in 2016/17 and estimates of future costs an amount of £600,000 has been released from the contingency budget and is reflected as a saving in the SRA. As previously planned, the balance of £5.021 million on the voluntary severance budget was transferred to the Employee Changes Reserve in order to support staff costs associated with organisational change including the future impact of voluntary severance on the Council's budget. In addition, pension costs charged to the Council arising as a result of voluntary severance in 2016/17 total £830,000. These will be funded via the Pension Fund and will be repaid to the Fund over a five-year period.
- 10. A surplus of £365,000 was reported in relation to Council Tax collection, a reduction of £277,000 compared to the position projected at month nine. The surplus is mainly due to a lower levels of single person discounts than was anticipated when the Council Tax Base Report was approved in December 2015. These are partly offset by an increase in exemptions during the year. The surplus represents a variance of 0.2% of the estimated gross debit. A saving of £590,000 was also reported in relation to refunds of non domestic rates (NDR) on Council properties achieved through the appeals process. This is broadly in line with the position reported at month nine. These backdated sums represent an exceptional and one-off source of income to the Council.
- 11. During the year expenditure of £439,000 was incurred on various corporate initiatives. These include funding contributions towards the

Euro 2016 fan zone, the World Half Marathon, preparatory costs for the Champions League Final, the Extreme Sailing Event and the Children's Literature Festival. The final outturn position on corporate initiatives showed an underspend of £129,000 which was transferred to the Corporate Events and Cultural Services Reserve in order to provide funding for corporate events and initiatives in future years.

- 12. School balances currently stand at £4.243 million surplus, which is a total increase in balances of £2.516 million compared to 2015/16. The overall change is made up of a £1.722 million increase to individual school balances together with the repayment of outstanding redundancy costs from previous years of £794,000.
- 13. The outstanding balance brought forward into 2016/17 in respect of the £1.9 million 2014/15 redundancy overspend was £794,000. During the year there was a £400,000 budgeted repayment together with a further £394,000 repayment, which was possible due to lower than anticipated expenditure against the annual redundancy budget. Therefore, there will be no outstanding redundancy liability carried forward to 2017/18.

14.	The table below sets out the balances held by individual schools as at 31
	March 2017 -

2016/17	£m	% of Delegated Budget
Primary	5.236	4.43
Secondary	(1.601)	(1.64)
Special	0.608	4.98
Total – Individual Schools	4.243	1.86

- 15. The individual figures within the above table show a mixed trend with 37% of the schools across the phases reducing their balances and 63% increasing their balances.
- 16. Although the overall percentages of balances represent less than 2% of the total school budget, there are significant variations between schools. The number of primary schools holding balances in excess of the School Funding (Wales) Regulations guideline of £50,000 has increased from 39 to 46, whilst eight secondary / special schools hold balances in excess of the recommended level of £100,000.
- 17. It was anticipated, during the year, that primary schools, as a group, would reduce their balances considerably. However, a combination of grant funding, planned reductions in expenditure in anticipation of a challenging 2017/18 budget settlement and delays on the completion of work has led to greater than anticipated balances. The reduced total net deficit balances for secondary schools is partly the product of agreed medium term plans for the reduction in deficit balances held by individual schools.
- 18. In setting individual school budgets for 2017/18, indications are that individual school balances in surplus are being used to set balanced

budgets. However, this was also the case in 2015/16 and 2016/17 and overall school balances still increased in totality. The Council will continue to review individual school balances that are in excess of the Welsh Government recommended limits and consider if there is a need to claim back any excess surplus. Currently, the intention remains for it to only be in the case that where it is clear that the school is unable to spend their reserves in a responsible and reasonable manner. Currently, no school fits this criteria.

- 19. It is noted that there are 14 schools in Cardiff with negative balances amounting to £2.749 million. This represents a significant improvement compared to the 22 schools that were in deficit at the end of the 2015/16 financial year. Each of these schools has a medium term financial plan agreed with the Council. Of that figure, £2.573 million is in respect of seven schools in the secondary sector. Work will continue in partnership with the individual school governing bodies to ensure that these deficits are managed downwards over a period of time. Of the seven secondary schools, three have had financial delegation withdrawn from the Governing Body: Cantonian High, Michaelston Community College and Glyn Derw High School. Eastern High School has also had financial delegation withdrawn, however that school currently has a surplus balance.
- 20. In line with standard accounting practice a number of budgeted and anticipated contributions to and from reserves have been reflected in the 2016/17 accounts with the overall position excluding school balances and the HRA showing a net increase of £4.7 million in 2016/17. In accordance with Council Minute 799(8) transfers to new earmarked reserves have been effected and these are set out in Appendix 4 together with the purpose of the reserves. The new reserves and their purpose have been set out earlier in this report in reviewing the movements on the SRA. In summary, £3.575 million has been allocated to these new reserves, £2.532 million to the Strategic Budget Reserve, £800,000 to the Corporate Landlord Reserve and £243,000 to the Shared Regulatory Service Reserve. A further £175,000 has also been allocated to the Corporate Landlord Reserve as a result of realigning balances held on existing reserves, whilst in the case of the Shared Regulatory Service Reserve this has been partly utilised to offset costs in 2016/17. Other significant changes to the Council's earmarked reserves include increased net contributions of £3.924 million to the Employee Changes Reserve, £1.138 million to Insurance Reserves, £1.093 million to the Cardiff Enterprise Zone Reserve and £646,000 to the Apprenticeship Reserve. The net increase to the Employee Changes Reserve includes the planned transfer of £5.021 million from the voluntary severance budget in order to support staff costs associated with organisational change including the future impact of voluntary severance on the Council's budget. This has been partly offset by drawdowns from the reserve, most notably in relation to the planned repayment of previous year pension costs. Significant net drawdowns from reserves during the year include £1.709 million from the School Organisational Plan Reserve in order to meet planned commitments, £1.047 million from the Highways LABGI Reserve which was no longer

required and has been utilised as part of the funding for the Council's 2016/17 Budget, £742,000 from the Waste Management Reserve, £611,000 from the Welfare Reform Reserve and £357,000 from the School Formula Funding Reserve. A full list of the Council's earmarked reserves and movements during the year will be included within the Financial Statements for 2016/17.

21. Following transfers to earmarked reserves and provisions the revenue outturn shows a balanced position. The table below sets out the movement in the accounts that make up that figure.

	£000
Net service position - Deficit	7,630
Contingency	(4,000)
Capital Financing	(520)
Summary Revenue Account	(5,735)
Contribution to new earmarked reserves	3,575
Discretionary Relief	5
Council Tax collected in excess of budget	(365)
NDR refunds on Council properties	(590)
Net Revenue outturn – Balanced Position	0

- 22. A balanced position is reported in relation to the net revenue outturn for 2016/17 and therefore there is no consequential impact on the Council Fund Balance. A specific contribution of £1 million was transferred into the balance in 2015/16 in order to fund the 2016/17 budget and this has been drawn down and reflected as part of the 2016/17 Budget proposals.
- 23. The Council Fund Balance at 31 March 2016 was 15.255 million. Following the planned use of the £1 million to support the 2016/17 Budget the Balance at 31<sup>st</sup> March 2017 therefore stands at £14.255 million.
- 24. The Section 151 Officer has reviewed the Council Fund Balance and considers the balance prudent given the unbudgeted risks that the Council faces albeit that the position will be further reviewed as part of the 2018/19 budget preparation. These financial risks were set out in the 2017/18 Budget Report.

# Civil Parking Enforcement

25. Civil Parking Enforcement (CPE) manages parking, parking enforcement and moving traffic offences throughout the city. The income from these activities is used to support the operational costs and enforcement service. Any surplus or deficit is transferred to the Civil Parking Enforcement Reserve.

2015/16 Outturn £000		2016/17 Budget £000	2016/17 Outturn £000	2016/17 Variance £000
	Income			
(4,271)	On street car parking fees	(4,242)	(4,362)	(120)
(805)	Off street car parking fees	(918)	(1,042)	(124)
(308)	Residents parking permits	(290)	(330)	(40)
(2,022)	Penalty charge notices	(2,129)	(2,019)	110
(2,840)	Moving Traffic Offences (MTO's)	(3,668)	(3,256)	412
(63)	Camera Car	(151)	(104)	47
(2)	Other income	0	0	0
(10,311)	Total Income	(11,398)	(11,113)	285
	Expenditure			
978	TRO, operational costs, parking a/c	1,573	1,037	(536)
4,376	Enforcement service	4,131	4,607	476
5,354	Total Expenditure	5,704	5,644	(60)
(4,957)	Annual (Surplus)/Deficit	(5,694)	(5,469)	225

26. The following table provides a summary of the budget and outturn position.

- 27. The position for 2016/17 showed a net trading surplus of £5.469 million. Whilst this was £225,000 below target, due primarily to delays in implementing the planned additional bus lane enforcement, the overall position represents an increase of £512,000 (10%) on the previous year. This was mainly achieved through Increases in MTO enforcement and from off-street car parking fees.
- 28. Total gross income generated was £11.113 million. This included £4.362 million from on-street and £1.042 million from off-street parking fees with a further £330,000 from Residents Parking Permits. Enforcement generated £2.019 million from Penalty Charge Notices, £3.256 million from MTO's and £104,000 from the Camera Car.
- 29. Total expenditure was £5.644 million and was £60,000 below budget. Lower employee costs due to managed recruitment enabled earlier repayment in respect of the set up costs associated with the Moving Traffic Offences which will reduce future costs.

## Parking Enforcement Reserve

30. The use of the reserve is governed by Section 55 of the Road Traffic Regulations Act 1984. This specifies that the surplus may be used to fund operational costs including subsidising the enforcement service, supporting public passenger transport services, transport planning and road safety, maintaining off-street car parks and highway and environmental maintenance and improvements.

31. The following table illustrates the movements in the Parking Enforcement Reserve and the balance carried forward.

2015/16 £000		2016/17 £000
69	Brought forward balance	371
4,957	Annual trading surplus	5,469
5,026		5,840
	Utilisation	
4,655	55 Contribution to overall provision for transportation, highways and environmental maintenance and improvements	
0	Budgeted contribution - Cardiff West Bus Interchange- design and contract	
0	20 mph zones and 75% residential parking (lines and signage)	
0	Digital, new signs, school keep clear zones, lining/patching	
0	Car Free Day	15
0	A4232/A47 Resurfacing	100
4,655		5,489
371	Reserve Balance	351

- 32. When the 2016/17 trading surplus of £5.469 million is applied to the brought forward figure of £371,000 the balance in the Parking Enforcement Reserve is increased to £5.840 million.
- 33. Eligible expenditure totalling £5.489 million was drawn down from the reserve leaving a balance of £351,000 at the 31 March 2017. The drawdown included a budgeted sum of £5.025 million to support a range of Council services including ongoing support and improvements to transport, parking, highways and environmental services. It also included specific drawdowns for various improvement schemes and initiatives. These were approved by the Director of Operations in consultation with the Cabinet Member for Transport, Planning and Sustainability and the allocation from the reserve was approved by the Corporate Director of Resources. Whilst there were variances compared to the original plan these were broadly in line with the forecast position as reported at month nine.

# Housing Revenue Account

34. The Housing Revenue Account (HRA) shows a balanced position after transfers to earmarked reserves. Contributions to earmarked reserves include a transfer of £2.582 million to the new Housing Development and Acquisitions reserve to fund the development of the additional build programme, other land and property acquisitions and to support the Housing Partnership programme, £50,000 to a new earmarked reserve

for pressures anticipated in relation to the impact of Welfare Reform on council tenants and £500,000 to the Housing Repairs and Building Maintenance services earmarked reserve to be set aside for the specific costs of Health and Safety initiatives and improvements.

- 35. The overall position as set out in Appendix 5 includes a number of variances, the most significant of which is a £1.596 million underspend in the Housing Repairs Account. The main reasons for this significant underspend include lower than anticipated spend against the external painting budget due to a delay in the commencement of the programme. There was also a reduction in external contractor spend due to 92% of responsive repairs being undertaken by the in-house workforce. In addition, the variance included higher than anticipated levels of capitalisation of works and also a significant underspend on internal works employee costs largely due to vacancies.
- 36. Other variances within the HRA include an underspend of £505,000 on employee costs reflecting vacancies and other savings against the staffing budget. An underspend of £210,000 was also reported in relation to other premises costs. This includes reduced Facilities Management costs of £248,000 partly due to the transfer of staff to the Central Library from the now demolished Marland House and partly in relation to lower recharges to the Community Hubs and for Willcox House. There were also savings of £154,000 against utility budgets, partly offset by increased general repairs, compensation and cleaning costs. Supplies and services budgets were underspent by £43,000 mainly in relation to insurance costs but with savings also reported on other budget heads such as under-occupancy costs, bank charges and grants to outside organisations. Support services budgets were underspent by £184,000 mainly due to lower than anticipated central support costs which includes recharges in relation to Housing General Fund staff time spent supporting the HRA and from Central Transport Service recharges. Capital financing budgets were overspent by £176,000 due to an increase in direct revenue financing costs, partly offset by reduced capital financing charges mainly in relation to interest payments. A reduced contribution to the bad debts provision was also required providing a saving of £360,000. Other minor variances include savings of £10,000 on third party payments and a £1,000 overspend on transport costs. Income was £401,000 above target mainly due to a lower than budgeted level of void rent loss, with higher than anticipated staff recharges to capital schemes for staff time, and increased Supporting People grant funding.

# Activities Inherited from Cardiff Bay Development Corporation including Harbour Authority

# Cardiff Harbour Authority

37. The Welsh Government approved a three year budget covering the period 2014/15 to 2016/17 as part of a deed of variation dated 3<sup>rd</sup> April 2014 to the original S165 Agreement.

- 38. The budget for 2016/17 was set at £6.146 million but this was subsequently reduced to £5.891 million following discussions and agreement between the Council and Welsh Ministers.
- 39. The outturn position indicates an annual draw down of £5.811 million, resulting in a variance of £80,000.

Budget Category	Budget £000	Out-turn £000	Variance £000
Expenditure	6,365	6,536	171
Income	(820)	(1,015)	(195)
Fixed Costs	5,545	5,521	(24)
Asset Renewal	346	290	(56)
Approved Budget	5,891	5,811	(80)

- 40. The Fixed Cost budget shows an underspend of £24,000 and includes savings generated against the environment and groundwater monitoring budgets in addition to lower pest control expenditure. Furthermore a significant increase in income was achieved mainly through additional car parking fees, although higher levels were also achieved from harbour dues, water activities and various other sources. This enabled essential maintenance and improvement work to be undertaken on a range of activities.
- 41. In accordance with the Agreement any underspend against the Fixed Cost budget is to be shared equally between the Council and the Welsh Government. The Council's share of £12,000 has therefore been transferred to the Project & Contingency Fund.
- 42. The under spend of £56,000 against the Asset Renewal budget reflected lower than anticipated costs against some schemes, including the refurbishment of the Gantry Crane due to delays in the procurement.
- 43. The balance in the Project and Contingency Fund at 1<sup>st</sup> April 2016 was £756,000. This will increase by £12,000 in respect of the Council's share of the reported underspend on fixed costs. A further instalment of £186,000 in relation to the Volvo Ocean Race (VOR) hosting fee was made during the year and financed from the Fund. This leaves a net balance at 31 March 2017 of £582,000 which will be retained to fund the remainder of the VOR hosting fee and as a contingency against any unscheduled maintenance which may exceed the Fixed Cost budget.

# Capital Outturn 2016/17

44. The Council spent £107.987 million on capital expenditure across a range of services with £24.154 million of this in relation to Public Housing (HRA). Capital expenditure was funded from a number of sources including external grants and contributions, sale of assets and also by borrowing money which will need to be repaid in future from revenue budgets, future asset sales or increases council tax and rents.

- 45. The delivery of capital projects is complex and influenced by a number of external and internal factors. Directorates are regularly reminded of the need to set achievable expenditure profiles and to identify slippage at an early stage.
- 46. The paragraphs below summarise the Outturn position of the Capital Programme for both the General Fund and Public Housing, with further detail on schemes provided in Appendix 6 and 7.

## General Fund Expenditure and Funding

47. The Outturn for the year is £83.833 million, a variance of £19.164 million. This is represented by a net underspend of £1.159 together with slippage of £17.967 million. The main items of capital expenditure incurred by the Council during the year are described in the following table:-

Schemes	Detail	£m
Housing & Neighbourhood Regeneration	Disabled adaptation grants, allowing people to live independently in their homes, environmental improvements including shop fronts in Grangetown and the start of a comprehensive regeneration scheme for Maelfa Centre in Llanedeyrn.	7.0
Education & Lifelong Learning	Continued investment in a number of schools as part of the 21 <sup>st</sup> Century Schools Plan including the new Eastern High School, a new high school in West, three new primary schools and extensions of facilities at a number of schools. Additional investment in the condition of properties to address electrical compliance works.	32.7
Highways & Transportation	Road and footpath resurfacing, road safety improvements, LED street lighting energy efficiency, public transport and telematics. Also Windsor Road bridge replacement, cycling strategy implementation, investment in safe routes in communities, bus priority improvements on A469 and A470 and moving traffic offences expansion as well as other pedestrian and junction improvements.	14.1
Leisure Facilities and Citizen Hubs	Completion of refurbishment of Eastern Leisure Centre, Insole Court and the development of hubs in areas of need including the new STAR hub and pool, Llanedeyrn, Llandaff North and Gabalfa hubs.	7.1
City Development	Land acquisition at Dumballs Road, waste removal at International Sports Village and public realm design to allow regeneration of Central Square.	14.0
Parks and Energy Projects	New 3G football pitches, completion of the wet play area at Victoria Park and Hydro energy generation measures at Radyr Weir.	1.9
Waste Management	Development of Lamby Way household waste recycling facility.	1.9
Other	Modernising ICT to improve business process, business investment grants, investment in arts venues, relinquishment of Global Link offices, day centre opportunities strategy and purchase of investment property.	5.1

48. The Council pays for its capital expenditure from a number of sources including borrowing money. Borrowing and any associated interest costs must ultimately be repaid from the existing and future income of the Council. General Fund capital expenditure in 2016/17 was paid for from a number of sources as shown in the table below:-

General Fund - Funding Source for 2016/17 Capital Expenditure	Amount £000	Percentage of Funding (%)
WG Supported Borrowing	8.390	10.00
WG General Capital Grant	5.106	6.09
WG and other external grants	25.349	30.24
Additional Unsupported Borrowing	17.257	20.58
Invest to Save Unsupported Borrowing	17.418	20.78
Revenue & Reserves	4.453	5.31
Capital Receipts	4.502	5.38
External Contributions	1.358	1.62
Total	83.833	100.00

49. The Council received General Capital funding from Welsh Government of £13.496 million in 2016/17. This was made up of a cash grant of £5.106 million and capital financing support within the revenue budget settlement to undertake £8.390 million of borrowing. In addition the Council can enter into unsupported borrowing which has to be fully met through the revenue budget in future years. In 2016/17, the Council used unsupported borrowing of £34.675 million to support General Fund expenditure which equates to 41.7% of total funding. Of this £17.257 million of borrowing was required to balance the Capital Programme commitments and £17.418 million was for 'Invest to Save' borrowing, repayable from directorate revenue budgets. The latter includes 21st Century School building investment as well as schemes predicated on receiving income or making savings such as energy generation or usage reduction.

# General Fund Capital Receipts

50. The Capital Programme approved by Council in February 2016 included an estimate of £2 million for non earmarked General Fund capital receipts after making a deduction for revenue costs of disposal. Some receipts have either been earmarked for previous years' expenditure or for future expenditure. The significant cash receipts received during the year are shown in the following table-

	£000
General Fund – Non Earmarked	
Former Trading Standards Office, Bridge Street	566
Former Terrapin Offices, Bessemer Close	394
Suffolk House	768
Other	29
Total	1,757

General Fund - Earmarked for Specific Capital Schemes	
Former Caretakers Houses, Grangetown and Herbert	230
Thompson	
Former Hostel, Wedal Road	893
Former Procurement and Supplies Depot, Bessemer Close	1,600
Proceeds from Investment Properties	887
Total	3,610

- 51. The realisation of timing and value of capital receipts is unpredictable, however the above highlights the statement included in the Budget report of 2017/18 that the earmarking of capital receipts increases the pressure on the Council's borrowing requirement.
- 52. There has been no appropriation of sites between the General Fund and Public Housing during the year.

## Public Housing (HRA) Expenditure and Funding

- 53. Expenditure on Public Housing schemes was £24.154 million. Investment was made in estate regeneration, housing stock remodelling, investment in the fabric of dwellings, disabled adaptations and development of new Council Housing following the appointment of Wates Living as development partner.
- 54. The table below shows how capital expenditure was paid for in 2016/17:-

Public Housing - Funding Source for 2016/17 Capital Expenditure	Amount £m	Percentage of Funding (%)
Major Repairs Allowance (WG grant)	9.590	39.70
Additional Unsupported Borrowing	5.326	22.05
Revenue & Reserves	6.009	24.88
Other WG Grants and Contributions	0.055	0.23
Capital Receipts	3.174	13.14
Total	24.154	100.00

## Public Housing Capital Receipts

55. Capital Receipts of £2.637 million were generated from the sale of Council dwellings under the Right to Buy scheme. A further £620,000 has been generated from the sale of various freeholds and retained equity held from previous Council and developer home ownership support schemes. Receipts are retained within the Housing Revenue Account to pay for capital expenditure.

## Treasury Management

56. The Council continued to adopt a pragmatic approach to its treasury management activities in 2016/17. This was in accordance with the strategy approved at Council in February 2016.

57. During the year periodic reports on Treasury Management were submitted and reviewed by the Council's Audit Committee as well as at Cabinet and Council meetings.

## Investments

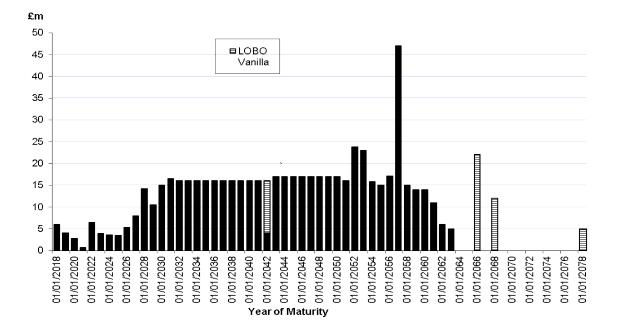
- 58. At 31 March 2017, investments arising from temporary cash balances stood at £68.5 million. The balance of investments is taken at a point in time and will fluctuate depending on the timing of income and expenditure e.g. payments to suppliers, receipt of grants and capital receipts.
- 59. The overall level of interest receivable from treasury investments totalled £607,000 with the average rate achieved for 2016/17 being 0.62% which compares favourably against the 7 day LIBID rate of 0.20% and the 3 Month LIBID rate of 0.32%. Whilst performance compared to industry benchmarks is positive, the low rates of return can be attributed to the Bank of England Official Bank Rate which decreased from 0.50% to 0.25% on 4<sup>th</sup> August 2016. This was the first amendment in the Bank Rate since 5<sup>th</sup> March 2009.
- 60. The counterparties (organisations) with whom the Council invests were closely monitored in accordance with the criteria set out in the Council's Investment Strategy for 2016/17. Where possible the Council sought to diversify investments across organisations.

## Borrowing

61. At the 31 March 2017 the Council's total external borrowing was £674 million. This was predominantly made up of fixed interest rate borrowing from the Public Works Loan Board (PWLB) payable on maturity.

31 Marc	h 2016	2016 31 March 20		h 2017
£m	Rate (%)		£m	Rate (%)
612.8		Public Works Loan Board (PWLB)	617.2	
52.0		Market	51.0	
0.5		Welsh Government	3.0	
0.8		Other	2.8	
666.1	4.84	Total External Debt	674.0	4.74

62. The average rate on the Council's borrowing reduced during the year, from 4.84% to 4.74% primarily as a result of additional external borrowing at a lower rate. Total interest paid on external debt was £32.285 million, of which £12.498 million was charged to the HRA. All borrowing is in the name of the Council and a single pool of debt is maintained rather than having separate loans for the HRA.



63. The maturity profile of borrowing at 31 March 2017 is shown in the following chart.

- 64. During 2016/17 the Council repaid £6.754 million of maturing loans. Whilst borrowing rates have remained higher than investment rates in 2016/17, the Council has undertaken internal borrowing which involves using temporary cash balances in the short term rather than undertaking external borrowing. In addition to the short term financial benefits, it also reduces exposure to credit risk. The risk attached to internal borrowing is that the Council may have to borrow at higher rates in the future when borrowing becomes a necessity.
- 65. In recognition of these risks, £10 million of the Council's long term borrowing requirement was undertaken to mitigate the risk of rising longer term rates. This new borrowing was taken at an average rate of 1.73% and has an average maturity of 30 years.
- 66. In addition, interest free loans e.g. from Salix and WG were received totalling £4.627 million.
- 67. The Council's Capital Financing Requirement (CFR) i.e. capital expenditure incurred but not yet paid for is estimated at £723 million at 31 March 2017, of which the Housing Revenue Account CFR is £274 million. The latter is within the maximum Debt Cap set by WG of £316 million. The Council's level of internal borrowing at 31 March 2017, subject to audit is £49 million.

## **Reasons for Recommendations**

68. The report is for information and serves to complete the financial monitoring processes for 2016/17.

## Legal Implications

69. The report is submitted for information as part of the Authority's financial monitoring process. The Council's constitution provides that it is a Council responsibility to set the budget and policy framework and to approve any changes thereto or departures there from. It is a Cabinet responsibility to receive financial forecasts including the medium term financial strategy and the monitoring of financial information and indicators

## Financial Implications

- 70. The final revenue outturn position indicates that the Council has maintained its spending within its overall net budget of £578 million in 2016/17 with a balanced position reported after contributions to and from reserves. This is in line with the position reported at month nine.
- 71. Directorate budgets showed an overspend of £7.630 million at the year end with overspends of £6.745 million in Social Services, £1.173 million in City Operations, £329,000 in Corporate Management and £178,000 in Education & Lifelong Learning. These were offset by underspends in other directorates and by the £4.0 million general contingency budget. They were also offset by savings in areas such as Capital Financing, Council Tax collection, NDR refunds on Council properties and by savings arising from accounting adjustments within the Summary Revenue Account.
- 72. A shortfall of £6.475 million was reported against the £25.892 million directorate savings targets for 2016/17 with a further shortfall of £1.881 million against the savings targets carried forward from 2015/16. Although £1.073 million of these shortfalls was written back as part of the 2017/18 Budget this still leaves an on-going shortfall of £7.283 million to be achieved in 2017/18 in addition to the budget savings approved as part of the 2017/18 budget process itself. It is therefore essential that directorates continue to progress any outstanding savings from 2015/16 and 2016/17 so that these are fully achieved in the current financial year.
- 73. Overall, excluding school balances and the HRA the earmarked reserves held by the Council increased by £4.7 million in 2016/17. This includes contributions to two new strategic reserves that will benefit the Council in the medium term with allocations of £800,000 to a Corporate Landlord Reserve and £2.532 million to a Strategic Budget Reserve. These and other changes to the Council's earmarked reserves as a result of the outturn position will serve to improve the Council's overall financial resilience.
- 74. The Council Fund Balance at 31<sup>st</sup> March 2017 is £14.255 million. The Section 151 Officer has reviewed this and considers the balance prudent given the unbudgeted risks that the Council faces albeit that the position will be reviewed as part of the 2018/19 budget preparation.

- 75. Overall, schools increased their individual reserves by £1.722 million (net). A reduction of £794,000 was also made to the previous on-going commitments arising from the 2014/15 overspend of £1.9 million on redundancy costs. When this is taken into account the overall increase in school balances is £2.516 million.
- 76. The Capital Programme Outturn for the General Fund and Public Housing for 2016/17 is £107.987 million, a variance of £21.855 million. The table below shows the movements in projected General Fund slippage from Month 4 through to Outturn. Directorates are regularly reminded of the need to set achievable profiles and identify slippage at an early stage. This will be reinforced by the monitoring process in 2017/18.

General Fund Slippage	Month 4 reported slippage	Month 6 reported slippage	Month 9 reported slippage	Outturn slippage
	£000	£000	£000	£000
General Fund (excluding SOP)	7,701	9,695	623	2,945
SOP schemes	12,236	12,236	15,031	15,022
Total	19,937	21,931	15,654	17,967

77. General Fund Capital expenditure in 2016/17 required £43.065 million of unsupported borrowing. Of this, £17.418 million relates to funding required to be repaid by savings in the revenue budgets or income generation. Consideration needs to be given to the medium and long-term impact of this additional borrowing on the Council's revenue budget. Accordingly, local affordability and other indicators need to be continually reviewed and monitored to ensure investment is prioritised and the impact of increased levels of debt is sustainable and affordable.

# RECOMMENDATIONS

The Cabinet is recommended to:

- 1. Approve the report and the actions taken in respect of the Council's accounts for 2016/17
- 2. Note that this report will form an Appendix to the Financial Statements report to be considered at the Council meeting in September 2017

CHRISTINE SALTER Corporate Director 30 June 2017

The following Appendices are attached:

Appendix 1 -	Revenue 2016/17
Appendix 2 -	Directorate Variances
Appendix 3 (a) -	Budget Savings - 2016/17 Savings

Appendix 3 (b) -	Budget Savings - 2015/16 Savings
Appendix 4 -	Earmarked Reserves
Appendix 5 -	Housing Revenue Account 2016/17
Appendix 6 -	Capital Scheme Updates
Appendix 7 -	Capital Programme 2016/17

This page is intentionally left blank

APPENDIX 1

REVENUE 2016/2017	CASH	I LIMIT BUDGI	ETS	PROJI	ECTED OUTTI	JRN		VARIANCES				VARIANCES	
	Gross Expenditure £000's	Income £000's	Net Expenditure £000's	Gross Expenditure £000's	Income £000's	Net Expenditure £000's	Gross Expenditure £000's	Income £000's	Net Expenditure £000's	Contribs to new reserves £000's	Gross Expenditure £000's	Income £000's	Net Expenditure £000's
Service Area													
City Operations Communities, Housing & Customer Services Corporate Management Economic Development Education & Lifelong Learning Governance & Legal Services Resources Social Services Capital Financing General Contingency Summary Revenue Account	87,796 234,283 24,851 63,280 323,711 7,419 30,693 172,457 39,714 4,000 9,486	(54,891) (190,500) (515) (50,160) (79,692) (2,648) (10,848) (26,171) (4,404) 0 0	32,905 43,783 24,336 13,120 244,019 4,771 19,845 146,286 35,310 4,000 9,486	90,011 234,411 25,153 66,599 325,832 7,445 32,186 179,430 38,976 0 6,563	(55,933) (191,003) (488) (53,504) (81,635) (2,904) (12,506) (26,399) (4,186) 0 (2,812)	34,078 43,408 24,665 13,095 244,197 4,541 19,680 153,031 34,790 0 3,751	2,215 128 302 3,319 2,121 26 1,493 6,973 (738) (4,000) (2,923)	(1,042) (503) 27 (3,344) (1,943) (256) (1,658) (228) 218 0 (2,812)	1,173 (375) 329 (25) 178 (230) (165) 6,745 (520) (4,000) (5,735)	0 0 0 0 0 0 0 0 0 0 0 0 0 0 0 0 0 0 0	2,215 128 302 3,319 2,121 26 1,493 6,973 (738) (4,000) 652	(1,042) (503) 27 (3,344) (1,943) (256) (1,658) (228) 218 0 (2,812)	1,173 (375) 329 (25) 178 (230) (165) 6,745 (520) (4,000) (2,160)
Discretionery Rate Relief	300	0 (419,829)	300 578,161	305	(431,370)	305 575,541	5 	(11,541)	(2,620)	3,575	12,496	(11,541)	5 
NNDR refunds on Council properties Council Tax Collection	0	0	0	0	(590) (365)	(590) (365)	0	(590) (365)	(590) (365)	0	0	(590) (365)	(590) (365)
Φ <sub>Total</sub> N	997,990	(419,829)	578,161	1,006,911	(432,325)	574,586	8,921	(12,496)	(3,575)	3,575	12,496	(12,496)	0
233													

This page is intentionally left blank

The main variances against directorate revenue budgets were as follows:

## Capital Financing – (£520,000)

## (£520,000) Month 9

The overall outturn for capital financing is in line with the position as reported at month nine and reflects a range of factors. Firstly, following the determination of final capital expenditure in 2015/16 and slippage in the programme, the amount required to be set aside for the repayment of capital expenditure which is usually charged a year in arrears is lower than originally forecast for this year. Also, as part of the outturn report for 2015/16, it was reported that a technical adjustment was undertaken to pay off historic premiums and penalties amounting to £2.1 million in relation to rescheduling of borrowing undertaken in previous years. This cost would normally be spread over future years, however charging the full cost in 2015/16 has allowed a saving to be made in 2016/17 which will also support the Council's budgets in future years. A saving was also achieved through the use of temporary cash balances to defer any significant external borrowing requirement during the year. This is in line with the Treasury Management Strategy and takes into account the impact of the reduction in the Bank of England Base Rate earlier in the year. These are partly offset by a reduction to the share of external interest cost that can be charged to the Housing Revenue Account as part of the pooling arrangements and from lower interest receivable from directorates in the current financial year, mainly in relation to the Schools Organisation Plan. The position includes a shortfall of £150,000 against the budgeted dividend from Cardiff Bus following the decision at its Annual General Meeting in November not to award a dividend in relation to its 2015/16 accounts.

# City Operations +£1,173,000 (£32,000 underspend excluding the impact of the Leisure ADM) +£955,000 – Month 9

The final position for the Directorate is an underspend of £32,000 however when the impact of the delays to the alternative delivery model (ADM) for Leisure are included, this results in an overspend of £1.173 million. This overall position represents an increase of £218,000 compared to the month nine position, predominantly due to an increased overspend within Leisure Services, partly offset by additional income within Planning Services. In addition to the shortfall against the savings target relating to the implementation of the ADM in Leisure Services, overspends were recorded in relation to cross-directorate budgets, mainly due to further shortfalls against savings targets. The mitigations against these overspends included savings and additional income in a number of areas across the Directorate. Within the overall position was a shortfall against savings targets totalling £2.675 million, of which £1.205 million relates to the Leisure ADM. However, overachievements against savings targets totalling £506,000 result in total net savings shortfalls of

£2.169 million in respect of savings targets for both 2016/17 and unachieved savings brought forward from 2015/16. The individual variances can be seen in Appendices 3(a) and 3(b) to this report.

The total overspend within Leisure Services was £1.450 million, including the £1.205 million savings shortfall relating to the ADM process. This shortfall was due to the delayed implementation date of 1<sup>st</sup> December 2016 for the transfer of leisure centres to the new operator. In addition, there were operational shortfalls in leisure centres prior to the transfer to the new operator totalling £11,000. A deficit of £108,000 was also recorded in respect of the Cardiff International White Water Centre, which was a consequence of a reduction in the subsidy provided by the Cardiff Harbour Authority. In addition, there was a deficit of £85,000 relating to Community Halls, mainly due to a savings shortfall at Canton as an alternative operator could not be identified and a trading deficit of £41,000 at other specialist facilities, including Cardiff Riding School.

The other significant overspend within the Directorate related to cross directorate savings targets, where shortfalls totalled £717,000. These incorporated the various service re-shaping exercises being undertaken within the Directorate, including a review of cross service support functions and a wholesale review of staffing levels. A delivery plan is in place which should ensure the achievement of these savings, including a new operating model for the Neighbourhood Services function, however this did not take effect in time to deliver the savings in full in 2016/17, although some mitigations were identified in year including staff reductions and changes to working hours.

The most significant underspend within the Directorate related to the Planning & Building Control section where there was a total underspend of £348,000 which related to increases in planning fee income as well as a surplus in the non-fee part of Building Control. There was a further underspend of £171.000 in relation to the Transport Planning. Policy & Strategy division where overstay charges for the Windsor Road and Beresford Road bridge upgrades, which are part of the railway electrification schemes, provided additional income as well as other income increases from road related activities. In addition, Infrastructure Services underspent by £201,000. This related to additional concessionary fares travel reimbursement income, in year vacancies and increased drawdowns from commuted sums. These underspends were partly offset by a financial pressure in relation to the South Wales Trunk Road Agency (SWTRA) cost recovery mechanism. Although there were delays in implementing the LED street lighting and traffic signal conversion saving, it was possible to offset these shortfalls by a draw down from the Energy Conservation Reserve.

Further underspends resulted in relation to Schools Transport, Street Cleansing, Bereavement Services and Energy & Sustainability. The School Transport underspend of £176,000 was due to route optimisation savings above agreed targets, plus additional income through the sale of seats. The Street Cleansing underspend of £96,000 was due to employee cost savings resulting from the phased appointment to vacant

posts. Bereavement Services is underspent by £146,000 due to increased income, whilst still enabling a transfer to the earmarked reserve totalling £119,000. The £94,000 underspend within Energy & Sustainability was the result of significant reductions in the cost of the Carbon Reduction Commitment (CRC) which offset shortfalls against various energy income schemes.

Broadly in line with the overspend positions reported at Month nine, Play Services and Registration Services overspent by £98,000 and £60,000 respectively. The Play Services overspend was due to various difficulties and obstacles associated with the community asset transfers, some of which are linked to the uncertainties surrounding future Communities First funding. The overspend within Registration Services represented an operational deficit due to income shortfalls, despite income received being higher than the previous year. In addition, there was an overspend in relation to Environmental Enforcement totalling £64,000, which was due to an income shortfall and represented a significant change from the projected underspend position reported at month nine. Other minor variances within the Directorate related to Management & Support, Cardiff Dogs Home, Parks & Sport and Regulatory Services and totalled a net overspend of £16,000.

The budget for 2016/17 provided one-off resource totalling £320,000 to repair an additional 3,000 potholes and a further £320,000 to improve neighbourhood and city-centre street cleansing, drainage and gully cleaning. This work was actively managed by the Directorate and the expenditure is reflected in this report.

# Communities, Housing & Customer Services (£119,000) – Month 9 (£375,000)

The overall position shows an underspend of £375,000 against budget, compared to the £119,000 underspend reported at Month nine. This was due to an improvement in the Housing & Communities position. The position included underspends against the Housing overall & Communities, Partnership Delivery, Independent Living Services and Into Work Services Divisions, partly offset by overspends in relation to Customer Services and Libraries. The final outturn demonstrates savings totalling £814,000 were achieved against the 2016/17 target of £1.197 million, leaving a shortfall of £383,000. In addition, there was a shortfall of £186,000 in relation to unachieved savings targets brought forward from 2015/16. This represents a slightly increased shortfall on the position reported at Month nine. The shortfalls included £486,000 in relation to delays in the implementation of the Alarm Receiving Centre and this was reflected in the overall Directorate position.

The Housing & Communities division reported an increased underspend compared to Month nine, totalling £704,000, largely due to increased income from renovation grant administration fees. The position included an underspend of £40,000 in relation to Assessment & Support functions, resulting from savings on employees and the use of earmarked reserves to fund postage overspends arising in respect of welfare reform change notifications. The underspend within Preventative Services amounted to  $\pounds$ 462,000 due to Renovation Grant administration fees in excess of the target, partly offset by reduced income levels relating to Targeted Elderly provision. Further underspends were recorded within Face to Face Customer Services and Service Development and Improvement. These totalled  $\pounds$ 70,000 and  $\pounds$ 132,000 respectively and were due to reduced staff recharges from the Housing Revenue Account and savings within Housing Strategy Grants payable. All other budgets within this division reported balanced positions. The final outturn in respect of the Council Tax Reduction Scheme was  $\pounds$ 28.652 million, which represents a reduction on previous projections. As a consequence there was no requirement for a contribution from the corporate contingency budget set aside for increased in-year demand.

Customer Services reported a final overspend of £500,000, primarily in relation to the aforementioned £486,000 savings shortfall in connection with the Alarm Receiving Centre together with other income shortfalls. This particular overspend was partly mitigated by employee savings within the Contact Centre. A number of alternative income sources were also identified, however these will not materialise until after 31 March 2017. A £79,000 underspend within Partnership & Delivery, primarily related to employee costs and reduced project expenditure although Neighbourhood Partnership individual funds were fully spent. A reduced underspend of £26,000 in relation to Into Work Services is also contained within the final position, due to alternative funding for employee costs. In addition, an underspend of £174,000 was reported for Independent Living Services, which is the result of additional employee savings and recharge income, and minor premises and support underspends.

The Libraries service recorded a final overspend of £164,000, largely due to the delay in the roll out of the Libraries and Hub Strategy. This savings shortfall totalled £83,000 and forms the balance of the total savings shortfalls outlined previously. The remainder of the Libraries overspend is because of additional employee costs and income shortfalls, both of which are partly offset by underspends against supplies and services budgets. Neighbourhood Regeneration and Adult & Community Learning both recorded balanced positions and Supporting People Services and Management & Support underspent by £34,000 and £22,000 respectively. The Supporting People grant was utilised in full and there was a small underspend against the Communities First grant which will be repaid to the Welsh Government.

## Corporate Management +£329,000

### +£425,000 Month 9

The Corporate Management outturn shows on overspend of £329,000, a reduction of £96,000 compared to the position reported at Month nine. The improvement reflects additional savings in a number of areas including higher than anticipated savings on pension fund contributions relating to past service and savings on bank charges and various other budgets. The overall position includes a shortfall of £275,000 against the 2016/17 budget savings target of £875,000 in relation to savings arising

from the implementation of digitalisation across the Council. Work is continuing to identify further savings and this is being supported through the Organisational Development Programme. All other budget savings targets for 2016/17 were achieved.

A shortfall of £193,000 is reported in relation to the budget for the release of savings through voluntary schemes including the purchase of leave. There were also overspends of £58,000 in relation to a shortfall in income from commission earned mainly in relation to insurance services and £45,000 in respect of payments for the Coroner's service. These were partly offset by a range of savings including £109,000 in reduced contributions to the Mid Glamorgan Superannuation fund relating to past employees. Other savings included reduced costs in relation to audit fees and bank charges, levies and contributions and by reduced costs against Senior Management budgets.

## Economic Development (£25,000)

### (£95,000) Month 9

The final position for Economic Development shows an underspend of  $\pounds 25,000$ , compared to an underspend of  $\pounds 95,000$  as reported at month nine. The overall position included underspends against Business & Investment and Workshops, offset by overspends within Major Projects, City Centre Management, Culture Tourism & Events and Office Rationalisation. It also included an underspend of  $\pounds 10,000$  in Commercial Services. The overall Directorate position included savings shortfalls of  $\pounds 1.766$  million in respect of 2016/17. In addition, there was a shortfall of  $\pounds 95,000$  in relation to unachieved savings targets carried forward from 2015/16.

A significant underspend of £587,000 resulted against the budgets for Business & Investment. This was largely due to increased advertising income in connection with the contract for bus shelters totalling £475,000. In addition, there was a £95,000 underspend in relation to Cardiff Branding following a reduction in committed expenditure. An underspend was also reported in relation to Workshops totalling £42,000. This was due to additional rental income and savings in respect of nondomestic rates costs. Partly offsetting these underspends was a £72,000 overspend in relation to Major Projects, due to a shortfall in staff recharges to capital schemes. An overspend of £119,000 was reported against City Centre Management budgets and related to increased salary costs resulting from a delay in implementing a new operating model for the taxi marshalling service. These increased costs were partly offset by additional income and reduced premises and staffing costs. Service Management & Support overspent by £7,000.

An overspend was also reported in relation to the budget for Culture, Tourism & Events, totalling £62,000, despite previous projections indicating that an underspend would result. The change in position was largely due to income levels being lower than originally anticipated. The overall position is partly due to a £92,000 deficit within the Venues Division, primarily because of shortfalls in income across a range of venues, although Cardiff Castle and City Hall Functions both reported surpluses. Cardiff Caravan Park also generated a surplus, however Mansion House and Functions & Retail Catering, in particular, recorded deficits albeit against very challenging income targets. Protocol Services achieved a balanced position and Commercial Activities achieved a minor surplus totalling £2,000. Partly offsetting the Venues position was an underspend within Cultural Venues & Arts, where a £21,000 surplus resulted despite challenging savings targets. In addition, there was an underspend within Tourism totalling £16,000, which was the result of vacancy savings. The Events section reported an overspend of £9,000 due to equipment store costs above budget.

The overall position in relation to the Property Division was a surplus of £2,000, despite previous projections suggesting an overspend would result. Within the position were rental income shortfalls totalling £284,000, however these were partly mitigated by one-off licence income resulting in an overall Land & Buildings position which showed a £97,000 deficit. In addition, there was a shortfall in respect of recharges against capital receipts amounting to £29,000, however employee savings totalled £35,000. The final position in respect of the Cardiff Market was a £15,000 underspend and the Property Service reported underspends of £77.000 in relation to staff recharges. Capital receipts under £10,000 were in line with the budget target. Further to the Property overspend was an overspend of £356,000 in connection with Office Rationalisation. This was primarily in relation to the delayed transfer of the Global Link building to the Local Health Board, as well as delays in the disposal of Bessemer Close, Suffolk House and Penhill, resulting in increased nondomestic rates and utilities costs.

The new Commercial Services Division reported an overall underspend of £10,000, compared to the £127,000 underspend reported at Month nine. The overall position is largely due to surpluses within the Building Services section of Facilities Management. The £955,000 savings shortfall, in respect of 2016/17 targets, primarily related to digitalisation, HWRC closures, depot security and renewable gas income within Recycling Waste Services and vehicle utilisation within Fleet Services. In addition, there were savings shortfalls in relation to Cleaning Services and Security Services. However, it was possible to identify mitigations to offset both these shortfalls and other emerging financial pressures.

The Council's 2016/17 budget included specific contingencies totalling £1.168 million in relation to waste disposal, reflecting the difficulty of predicting tonnage figures and the consequent impact on disposals, and £350,000 to offset potential income shortfalls in relation to the Materials Recycling Facility (MRF) to reflect the volatility in the market for recyclate materials. Having reviewed these areas as part of the monitoring process, this report reflects the full use of the contingency budget for the MRF together with £959,000 allocated in respect of the impact of increased tonnages. These allocations were incorporated within the Directorate position.

The overall position for Recycling Waste Services was an overspend of  $\pounds 261,000$ . This included a  $\pounds 387,000$  shortfall in savings targets, as well

as significant in-year pressures. These in-year pressures related to higher third party payments associated with the treatment of glass and increased operating costs for the MRF. However, some mitigations were identified, including additional landfill income from inert materials, staff savings and an assumed transfer from earmarked reserves to offset the projected costs associated with the delay in the implementation of changes to the HWRC sites. Fleet Services reported an underspend of £31,000, representing a continuation of the position reported at Month nine, despite the savings shortfalls associated with vehicle utilisation and vehicle procurement efficiencies. A number of mitigations for the £389,000 savings shortfall were identified, including staffing savings and additional internal income. The main underspend within the division related to Facilities Management and amounted to £192,000, largely due to a significant surplus within the Building Services section, partly offset by a deficit on FM buildings. Pest Control also reported a surplus, as did the Accommodation Account, although Building Support, Cleaning and Security all reported deficits. The Design & Construction Unit improved upon the balanced position reported at month nine to record a surplus of £48,000. Underpinning the position was additional internal income.

## Education & Lifelong Learning £178,000

### +£100,000 – Month 9

The overall position was an overspend of £178,000, representing a  $\pounds$ 78,000 increase on the position reported at Month nine. The overall position was largely related to a significant overspend against out of county placements offset by savings elsewhere within the Directorate, particularly Catering. Total savings of £2.653 million were achieved against the 2016/17 savings target of £3.356 million, leaving a shortfall of  $\pounds$ 703,000. The shortfalls were largely in relation to out of county placements and Education Other than At School (EOTAS). In addition, there was a shortfall of £46,000 against the unachieved savings targets brought forward from 2015/16.

A total overspend of £699,000 was recorded in relation to the budgets for Inter-Authority Recoupment and Special Educational Needs (SEN). The majority of this related to the cost of out of county placements and shortfalls against savings targets totalling £560,000. The intention of the savings proposal was to reduce both the cost and number of placements and, whilst this was possible in a number of cases, it did not result in the full achievement of the target. In addition, there was an overspend of £192,000 in connection with the budget for EOTAS, as a result of delays in the implementation of a new approach to the delivery of one-to-one tuition and shortfalls in cost recovery relating to hospital tuition. Furthermore, there was an underspend in relation to the Pupil Referral Unit of £71,000, due, primarily, to the fallout of grant funding. Partly offsetting these variances was an underspend of £124,000 in relation to Services of a Specialist Nature, largely due to it being possible to make savings on the cost of resources and the use of earmarked reserves.

An additional overspend totalling £94,000 also resulted in relation to Management & Support Services, primarily due to the costs associated with the temporary closure of a number of school buildings and the nonachievement of a budget savings target relating to the Performance team. These overspends were partly offset by savings against staffing budgets through the recharging of costs to other parts of the Directorate. Further minor overspends totalling a combined £35,000 were reported in relation to Education Grant expenditure and the Youth Service. The Youth Service position included the full achievement of significant savings targets. Partly offsetting these overspends was an underspend of £87,000 against the Wellbeing & Compliance budget due primarily to savings against training budgets.

The remainder of the overspend outlined in the previous paragraphs was partly offset by a £377,000 underspend in relation to the Catering service. This underspend resulted because of additional income, following a price increase, and the continued identification of efficiencies against expenditure budgets. In addition, there was a £111,000 underspend within Early Years & Childcare due to in-year savings in relation to payments for independent nursery settings. The overall position for the Centrally Held School Funds division showed an underspend of £75,000, despite a shortfall of income in relation to the Music Service. Savings relating to the Storey Arms Centre, Estates Management and ongoing pension contributions more than offset the Music Service position.

## Governance & Legal Services (£230,000)

(£55,000) Month 9

The overall position for the Directorate shows a significantly increased underspend of £230,000 compared to the £55,000 underspend reported at Month nine. The main reason for the change in position is the increased income generated within Legal Services. The position included a shortfall of £24,000 in relation to the 2016/17 savings targets. The overall position comprised underspends against the Monitoring Officer budget, Legal Services and Democratic Services, partly offset by an overspend within Scrutiny Services. The Legal Services underspend of £225,000 was due to delays in appointing to vacant posts and additional income from both internal and external services, and was despite a shortfall against a previous initiative to reduce external legal costs totalling £200,000. The £44,000 underspend against the Monitoring Officer budget was the result of the vacant Monitoring Officer post, partly offset by the recruitment costs associated with filling the post. The overspend of £40,000 within Scrutiny Services was a combination of shortfalls against external income targets, partly offset by savings against staffing budgets. Democratic Services, Member Services and Electoral Services recorded a net underspend of £1,000, after transfers to earmarked reserves. Bilingual Cardiff reported a balanced position, however a transfer to earmarked reserves formed part of this position and was facilitated by additional external income.

# Resources (£165,000)

# (£160,000) Month 9

The outturn for the Resources Directorate shows a saving of £165,000, an increase of £5,000 compared to the position reported at Month nine. The change reflects an increased saving in ICT partly offset by increased

overspends in Human Resources and Health and Safety. Total savings of £1.681 million were achieved against the Directorate's 2016/17 savings target of £1.760 million leaving a shortfall of £79,000. In addition a shortfall of £16,000 was also reported in relation to the savings targets carried forward from 2015/16. These shortfalls are reflected in the Directorate outturn position.

Underspends were reported in a number of areas including £162,000 in ICT as a result of savings on printer rationalisation and across a range of other budgets including SAP support. An underspend of £104,000 in Performance and Partnerships reflected managed underspends and savings on employee costs as a result of vacancies in Performance Management, the Cabinet Office and Policy and Partnerships. The latter also includes savings on transport and support costs and grant income above budget. These were partly offset by a shortfall in income within the Corporate Communications budgets. Underspends of £67,000 in Finance and £21,000 against training and other directorate budgets were The underspend in Finance was mainly due to staff also reported. vacancies although this was partly offset by cost pressures and income shortfalls in the Revenue Service including a shortfall of £65,000 against the budget saving target relating to the extension of the income enforcement service. Work is continuing to ensure that this saving is fully achieved in the current financial year.

These were partly offset by overspends of £112,000 in Human Resources and £77,000 in Health and Safety. The overspend in Human Resources reflects a shortfall of £295,000 against the budgeted surplus for Cardiff Works. This was partly offset by a reduction in capital financing costs for HRPS systems and by additional support service income. The Academy reported a balanced position with underspends in the learning and development fund transferred to the Apprenticeship and Training Reserve to support costs in this area in future years. The overspend of £77,000 in Health and Safety was mainly due to a shortfall in central support income reflecting the need to prioritise work in other areas during the year thereby limiting the scope for income generation.

## Social Services +£6,745,000

### +£5,981,000 Month 9

The Directorate outturn shows an overspend of £6,745 million, an increase of £764,000 compared to the position reported at Month nine. The increase was mainly due to additional placement and external legal costs within Children's Services with costs in Adult Services reducing compared to Month nine mainly due to additional Intermediate Care Grant funding and some reduction in the demand for domiciliary care for older people. The overall Directorate position includes overspends of £4.277 million in relation to Children's Services and £2.468 million in Adult Services. The overspend reflects the impact of demographic and cost pressures, with significant increases in the number of placements and costs for looked after children particularly in relation to external fostering and increased levels of need and requirements for domiciliary care and nursing home placements. There have also been significant cost pressures particularly in relation to nursing home placements. The

overall position also reflects a significant shortfall against budget savings targets both in respect of the 2016/17 budget and in relation to on-going shortfalls against 2015/16 savings targets which had yet to be achieved. In terms of the overall Directorate, total savings of £4.010 million were achieved against the 2016/17 savings target of £5.539 million leaving a shortfall of £1.529 million. In addition a shortfall of £1.085 million was reported against the savings targets carried forward from 2015/16. These shortfalls are reflected in the Directorate outturn with details of individual variances set out in appendices 3(a) and 3(b) to this report.

Within the overall Directorate position, the Children's Services element of the budget reported an overspend of £4.277 million. This is after taking into account the allocation of the £950,000 specific contingency budget set aside to meet increased costs in relation to placements for looked after children. The requirement for the allocation of this contingency sum was set out in the Month four monitoring report and the allocation is incorporated into the Directorate budget position in this report. Although the service received an additional budget realignment of £1.6 million as part of the 2016/17 budget process, on-going pressures on the budgets for external placements, leaving care support costs and external legal costs have all contributed to the overspend. These pressures have been alleviated to an extent by mitigating actions taken in respect of guardianship allowances and by savings in Child Health and Disability Commissioning budgets and Internal Fostering and Adoption. The overall position for Children's Services includes a shortfall of £1.467 million against the savings targets for 2016/17 and carried forward from 2015/16 and this is reflected in the analysis of the variances below.

The Children's Services position includes an overspend of £3.788 million in respect of external placements for looked after children with on-going pressures on external residential placements and a significant rise in the number of external fostering placements during the year increasing costs in this area. This is after allowing for the drawdown of the £950,000 contingency budget which was set aside specifically to meet increased costs associated with external placements. Overall, the number of external fostering placements has increased by 47 during the year. The overspend on external placements includes a shortfall of £681,000 against the budget savings targets in this area with only partial savings achieved in 2016/17 in relation to a number of initiatives including the establishment of an Adolescent Resource Centre. These savings are anticipated to be fully achieved in 2017/18.

Other overspends include £461,000 on leaving care support costs for children aged 16+ reflecting the on-going high cost of supported accommodation and other support for those leaving care. An overspend of £988,000 was also reported in relation to Management and Business Support. This includes shortfalls in savings targets of £534,000 together with an overspend of £230,000 on external legal costs with significant pressures continuing to be experienced in this area. Other overspends include £133,000 on Safeguarding budgets, £168,000 on other social work terms and £28,000 in the Youth Offending Service.

A saving of £496,000 was reported in relation to guardianship orders with no increase in the level of residential order allowances taking place during the year. The saving arising from this was partly offset by the impact of an increase in the number of allowances. A saving of £350,000 was also reported in relation to Child Health & Disability Commissioning budgets mainly in respect of domiciliary and respite care. This reflects the continuing reduction in expenditure in this area following a process of reviews and a switch to direct payments in recent years. Other underspends include £229,000 in internal fostering reflecting reduced numbers and savings on staffing budgets, £123,000 on Adoption budgets and £91,000 on the Family Support/Personal Advisor Service mainly due to savings on staffing budgets.

The Adult Services element of the Directorate budget shows an overspend of £2.468 million a reduction of £217,000 compared to the position reported at Month nine. The improvement was mainly due to additional Intermediate Care Grant funding confirmed during the latter part of the year. There was also some reduction in the demand for domiciliary care for older people in the final quarter however this was largely offset by the on-going pressures in relation to the costs of nursing home placements. Overall, the overspend in Adult Services is due to a combination of shortfalls against budget savings targets for 2016/17 and on-going shortfalls from 2015/16 together with a number of demographic and cost pressures particularly in relation to domiciliary and nursing care for older people. The overspend takes account of the additional funding provided as part of the 2016/17 budget which included a budget realignment of £2.5 million in relation to savings targets from previous years, funding for demographic pressures of £1.6 million and additional funding set aside to meet fee increases including the impact of the National Living Wage. The overall position includes a shortfall of £1.147 million against the savings targets for 2016/17 and carried forward from 2015/16 and this is reflected in the analysis of the variances below.

Overall, the Commissioning budgets in Adult Services showed an overspend of £3.155 million. This includes overspends of £2.784 million on services for Older People, £641,000 on people with a physical disability including alcohol and drugs and £100,000 on people with a The overspends include both shortfalls against learning disability. savings targets and demographic and cost pressures particularly in relation to domiciliary and nursing care. The number of domiciliary care hours delivered to older people for example has increased by 9% in 2016/17 resulting in additional costs of £1.2 million. There has also been an increase of around 10% in the price of a nursing bed during the year increasing costs within services for older people by £1.3 million. There were also significant cost pressures in relation to domiciliary care and an increase in direct payment hours in services for people with a physical The overspends are partly offset by an underspend of disability. £370,000 in Mental Health Services. This is largely due to levels of expenditure on Deprivation and Liberty Safeguards (DOLS) continuing to be lower than anticipated, together with a reduction in residential placements compared to previous years.

The budget for directly provided Adult Services reported an underspend of £687,000. This is mainly due to a saving of £898,000 in Assessment and Care Management reflecting staff vacancies within the service together with Intermediate Care Grant funding which partly offset existing employee costs. Underspends of £57,000 in Internal Support and Management and £160,000 in relation to day care and reablement services for Older People were also reported reflecting a combination of employee and other cost savings including additional Intermediate Care Grant funding. These were partly offset by an overspend of £428,000 in relation to Learning Disabilities Supported Living and Day Care mainly as a result of shortfalls against savings targets.

## APPENDIX 3(a)

	REF	Directorate 16/17	Directorate Savings 2016/17	Total Saving (£000)	Savings achieved in 2016/17 (£000)	Savings not achieved in 2016/17 (£000)	
	1	City Operations	<b>New operator for Canton Community Hall via "stepping up process"</b> - new management operation for Canton Community Hall.	43	0	43	Whilst there were initial materialised. A review of t meantime the saving will not written out as part of the 201
	2	City Operations	Alternative Delivery Model (ADM) for Cardiff International Sports Stadium - Lease of asset - ADM for Cardiff International Sports Stadium (based on Cardiff & Vale taking over the facility in 2015/16).	78	78		The Lease with the Cardiff a 2016, therefore this saving ha
P	3	City Operations	Alternative delivery for Leisure - a new operating model in Leisure.	850	0		The management of the Cent Dec 2017. The saving generat has been allocated against th now be delivered in 201 arrangements.
Page 247	4	City Operations	Transfer of Insole Court to Community Trust, "stepping up process" - transfer of Insole Court to Community Trust (Friends of Insole Court).	59	59	0	Friends of Insole Court have the refurbishment. A budget other operational costs shoul fully realised.
	5	City Operations	<b>New model for Children's Play</b> - a new delivery model for Children's Play responsive to the needs of children and young people. Play, including after school club activities, will in future be run from a range of community facilities within Neighbourhood Partnership areas.		172	98	A proportion of the saving w year. A delivery plan is in pla the transfer of centres to a peripatetic team. Some of th part of the year thereby red around Communities First fun
	6	City Operations	<b>Parks reduced business administration/ efficiencies</b> - reduced business support through deletion of a vacant post and savings across supplies and services.	24	24	0	This saving has been achieve reductions in overheads.
	7	City Operations	<b>Tree Management efficiencies</b> - the Council in-house team will be reshaped, releasing capacity and enabling it to undertake work previously undertaken by a contractor.	25	25		Reduced maintenance costs £10k was delivered through ir
	8	City Operations	<b>Optimise Parks Income</b> - optimise income by increasing sales of nursery plants stock and increasing income from Roath Park Conservatory and Royal Horticultural Show.	41	41	0	Whilst there is a saving sl Conservatory this was cover Show.
	9	City Operations	<b>Reshaping of grounds maintenance service</b> - reshaping of grounds maintenance services to protect core services whilst increasing productivity.	450	395	55	The saving plan was made u budgets of which £395k was vehicle reductions which cou to catering concessions which
	10	City Operations	<b>Outdoor Sports - Reduce subsidies and outsource sport facilities -</b> reduce subsidy through reductions in employee expenditure, supplies and services budgets, implementation of alternative delivery models and remodelling of fees and charges.		50	0	The saving has been fully r employee costs, building cos and the generation of addition

#### Comments

I expressions of interest these have not f the future plans is now required. In the ot be achieved and the target is planned to be 017-18 budget proposals.

f and Vale College was signed on 31st March has been fully realised.

entres was transferred to GLL with effect from 1 rated over the first four months of the contract the saving target for 2015/16. This saving will 2017/18 as part of the new contractual

ve taken responsibility of the building following et has been retained to cover FM costs but no ould be incurred therefore the saving has been

g was realised from action taken the previous place to deliver the remaining saving through o alternative operators and the creation of a f these transfers only took place in the latter reducing the in year saving. In addition issues funding has delayed other transfers.

ved through the deletion of a vacant post and

ts realised £15k of the saving. The remaining nincreased income.

shortfall forecast against Nursery and the vered by an over achievement from the RHS

e up of a number of income and expenditure as been realised. The shortfall includes £40k of ould not be agreed with CTS and £15k relating ich proved challenging.

realised through a combination of reduced costs following the transfer of some facilities tional income.

-							
	REF	Directorate 16/17	Directorate Savings 2016/17	Total Saving (£000)	Savings achieved in 2016/17 (£000)	Savings not achieved in 2016/17 (£000)	
-	11	City Operations	Victoria Park Paddling Pool Wet Play Improvements - modernisation to a wet play area will result in lower maintenance, utilities, supplies and services costs.	45	45		The development of the we been completed and the save
-	12	City Operations	Landscape design fees - improve recharging process - a new mechanism for fees and charges will be introduced as part of a review of the landscape design service.	128	96	32	A large proportion of the save business. The remainder w with the Design & Delivery resulted in a shortfall.
-	13	City Operations	<b>New Operating Model for City Operations</b> - the business case for reshaping services within City Operations.	418	0		The saving is planned to cor flex-retirement and the d showed that implementatio year.
	14	City Operations	Planning Fee Income increase - through combination of volume and price increase.	100	323	-223	Increased income through for planning applications has re target.
	15	City Operations	Building Control - improve Business Process Efficiency.	46	46	0	The saving has already been costs and increased income
	16	City Operations	<b>Transportation Policy</b> - improved recharging for services and deletion of vacant posts.	90	90	0	A proportion of the saving posts. Further savings were capital/grant funded project
Page	17	City Operations	Public Transport - saving to be realised through transfer of Heliport to new operator.	40	0	40	The Heliport was transferred commitments have remained
248	18	City Operations	Electrical Team - contract rationalisation and improved business process efficiencies.	134	134	0	A new contract was introduced contracts which has delivered to the second secon
	19	City Operations	Butetown Tunnel - contract rationalisation, Business Process Efficiency and continued review of maintenance costs.	20	20	0	A new contract introduced i delivered this saving in full.
	20	City Operations	School Crossing Patrols - realignment of budget to reflect the staffing structure. There will be no change to the number of crossings supported by patrols. Locations will be reviewed as officers retire.		50	0	A number of vacant posts w full.
	21	City Operations	<b>Increase Civil Parking Enforcement contribution to fund Transport/Environment</b> <b>improvements currently funded by base revenue budgets</b> - increase in Moving Traffic Income (bus lane enforcement and yellow box junctions.) Delivery of on- line payments for residential permits.		370	0	The expansion of the enforc and Bus Lanes generated th
	22	City Operations	Design Team - improved business process efficiencies.	100	100	0	The increased target was ac
	23	City Operations	<b>Riverwalk Bridge - Reduction in base budget for maintenance</b> - saving to be achieved through the revision of the level of maintenance to the Riverwalk bridge to reflect existing requirements.	8	8	0	Maintenance of the bridge v future maintenance will be reducing costs.
	24	City Operations	Improved highway safety inspection will result in a reduction in the level of insurance claims - enhanced safety inspection information (introduction of new Asset Management system) will result in improved defence to claims.		60	0	Inspection staff were retrain claims.
	25	City Operations	Maintenance Operations - review of additional staff payments.	50	0		All standby payments were of payments in each team. H this saving.
	26	City Operations	Maintenance Operations (Foul drainage) - improved performance allowing for additional work to be undertaken internally.	40	40	0	A new recharging process w method capturing costs to b
	27	City Operations	<b>Roads &amp; Pavements Highway Services</b> - improved performance allowing for additional work to be undertaken internally. In-house work becomes a priority.	25	3	22	A new recharging process w being captured and recharg in the current year.

#### Comments

et play facility to replace the paddling pool has ving has been achieved in full.

saving was delivered following a review of the vas planned through the merging of the team ry service but this has yet to take place and

me from various employee savings through VS, deletion of vacant posts. The delivery plan on would not deliver the saving in this financial

ee increases and the number of large scale esulted in an over achievement of the saving

n realised through reductions in employee from fire assessment work.

was realised following the deletion of vacant e delivered through recharging of staff time to ts.

d to an operator but residual maintenance ed resulting in this saving not being achieved.

ced in July 2016 for Telematics and Tunnel ed the saving.

in July 2016 for Telematics contracts has

vere deleted thereby achieving the saving in

cement programme for Yellow Box Junctions ne additional income to meet this target.

hieved.

was transferred to the Structures Division and combined with existing structures thereby

ned enabling them to improve defence to

reviewed with a view to reducing the number However it has not been possible to achieve

vas established which ensured a more accurate be recharged.

vas established to ensure correct costs are ed but this was insufficient to meet the target

	REF	Directorate 16/17	Directorate Savings 2016/17	Total Saving (£000)	Savings achieved in 2016/17 (£000)	Savings not achieved in 2016/17 (£000)	
	28	City Operations	Highways Transport - vehicle reduction/rationalisation	50	50		A review to reduce the ove CTS charges was undertaker
-	29	City Operations	High Speed Routes & Public Rights Of Way - saving to be achieved through staffing restructure.	7	0	7	This saving has not yet been
-	30	City Operations	Drainage Staff recharging - optimise recharging of staff costs to applicable grants.	50	50		A new recharging process w being captured and recharg
	31	City Operations	Street Lighting Operations - improved performance allowing alternative chargeable works to be undertaken.	33	33		A new recharging process w being captured and recharg
	32	City Operations	Street Lighting Recharging - improve recharging of design and inspection both externally and internally.	26	13	13	A new process is being estal being captured and costs ar enabled this saving to be ac
	33	City Operations	<b>One Directorate Synergies</b> - alignment of core processes within the new City Operations Directorate will result in synergies.	157	58	QQ	Some of this target was ach voluntary severance, flex-ro There is however a shortfal year though the full year eff
Page	34	City Operations	<b>Commercialisation</b> - improved charging and income generation projects within the Transport Portfolio.	200	110	90	Progress was achieved throu and other sponsorship. Whi further opportunities are ex next year.
je 249	35	City Operations	Litter Enforcement - Increase enforcement powers to reduce Environment Crime (Full Year Effect) - implementation of the approved Cabinet decision to make use of new powers to set and apply levels of fines, in line with the Anti-Social Behaviour, Crime & Policing Act 2014. This includes Community Protection Notices (CPN) and consultation on Public Space Protection Orders (PSPO) for dog fouling, littering and highways.	50	50	()	New processes were develo on littering fines and enable
	36	City Operations	<b>Regulatory Collaboration</b> - ongoing savings through the single shared service which brought the Environmental Health, Trading Standards and Licensing functions of Cardiff, Bridgend and the Vale of Glamorgan Councils under a single management structure.		310	0	The saving represents the ag Regulatory Service.
	37	City Operations	<b>Cessation of Automated Public Conveniences</b> - the Council has seven Automated Public Convenience (APC) Units with an average cost of £16 per use. Formal notice has been given on the contract and the units will be taken out of operation from 1st April 2016.		137	0	The APC contract was termi been achieved in full.
-	38	City Operations	Capital investment of Butetown Tunnel Fans resulting in reduced maintenance costs (6 years only)	80	80	0	New contracts introduced e
F	39	City Operations	Conversion of CCTV cameras from BT lines to WIFI/own fibre	20	20	0	This saving has been achieve
	40	City Operations	Managing reinstatement of road working for Utility street works - street works to manage fines and reinstatement.	30	30	0	The Street Works Division h inspection and enforcement charges and achieved the sa
	41	City Operations	Trading - Street Lighting Maintenance (10 years)	27	27	0	The contract was in place from saving.
	42	City Operations	Improve charging for bespoke Planning Applications - support on design/master planning work	50	50	0	Charges agreed with applica determination timescales ge target.

### Comments

erall number of vehicles and examine existing n resulting in the saving being achieved in full.

n delivered.

vas established to ensure correct costs are ged.

vas established to ensure correct costs are ged.

blished to ensure all rechargeable works are re appropriately recharged. This has not yet chieved.

nieved through various employee savings from etirement and the deletion of vacant posts. Il but this should be delivered in the following fect.

ugh the marketing partnership (Bay Media) ilst there was a shortfall in the current year, spected to deliver the remaining income target

oped for parking on verges and increased focus ed this saving to be achieved in full.

greed reduction in payment to the Shared

nated on 31st March 2016 so the saving has

earlier in the year delivered this saving.

ed.

as implemented new processes for the to futility reinstatements generating penalty aving in full.

om 1st Jan 2016 for 10 years and delivered the

ants to secure an agreement on anticipated enerated additional income to meet the

REF	Directorate 16/17	Directorate Savings 2016/17	Total Saving (£000)	Savings achieved in 2016/17 (£000)	Savings not achieved in 2016/17 (£000)	
43	City Operations	Bereavement Service - Improved efficiency and income generation - saving to be achieved through reshaping services and delivering increased income opportunities.	100	84	16	A new fees and charges struct shortfall relates to Registratio increased by 7% compared to the new target.
44	City Operations	Improved digitalisation of services and payments - introduce E-auctioning to all areas of the City Operations directorate.	100	0	100	The income is anticipated to b other charging areas. Lead in t achieved in this financial vear.
45	City Operations	<b>Reduction in requirements of insurance claims provision</b> - review of the level of cover based on current claims history	277	277	0	The saving was achieved in ful
46	City Operations	Renewable Energy Generation	20	0	20	Operational delays for Radyr N Lamby Way solar farm due to not being realised.
47	City Operations	<b>Street Lighting Dimming</b> - The Council approved an invest to save scheme for the dimming of street lights in residential areas. The scheme is to be implemented over three years with a total of approximately 24,000 street lights being dimmed. It is planned to complete the installation of dimming units on 8,000 street lighting units this financial year with the result that savings will start to be made next year.	35	0	35	Savings from the dimming pro been allocated against an una 2015/16. It is anticipated this year.
48	City Operations	Street Lighting Conversion to LED - Replace main route lighting with LED to reduce long term energy expenditure.	150	79	71	The scheme was delayed due as a result only part of the sav
49	City Operations	Traffic Signals/Bollards - Conversion of traffic signals to LED lighting.	25	9	16	A plan is in place to deliver ne Service Contract however it w this financial year.
50	City Operations	<b>School Transport</b> - the full year effect of the withdrawal of non statutory primary school transport. Withdrawal of non statutory primary school transport from Sept 2015 - six routes: 614,621,624,626,633,638.	81	81	0	This is the full year effect of ro
51	City Operations	School Transport increase price of bus passes - Increase bus passes from £300 to £325.	5	5	0	The additional income has bee
52	City Operations	School Transport (Primary & Secondary) continued route retendering/optimisation - Continued route retendering/optimisation for mainstream primary and secondary transport. Mainstream school transport has reached its peak and should reduce as a result of the school reorganisation implementation.	60	60	0	Retendering and optimisation consequence delivered this sa
53	City Operations	School Transport - Additional Learning Needs (ALN) route optimisation, retendering of routes/mergers - continued route retendering/optimisation. Reviewing on a case by case basis and working closely with schools and Education. Review current transport provision - fits needs of pupil.	100	258	-158	Retendering and optimisation exceeded the target.
54	City Operations	Additional Learning Needs (ALN) withdrawal of transport for pupils within 2-3 miles (primary/secondary school) and review and implement new ALN policy - Review transport for statemented pupils who live within two miles from primary school and three miles from secondary. This will done on an individual case basis, to take into account of the individual child's needs based on ALN transport policy.	125	125	0	Discussions continue to take p needs on a case by case basis, Yr. 7/8/9/10 to encourage tra- saving has been achieved acro provision.
55	City Operations	Facilities Management Budget for Cardiff Athletic Stadium	175	175	0	The lease was signed with the 2016 and no further costs wer

### Comments

ucture was introduced in April 2016. The tion Services and whilst income levels to the previous year it was insufficient to meet

b be generated from developing 'Chipside' into n times have prevented the saving to be ar.

full.

r Weir and the withdrawal of a partner for the to policy changes means resulted in this saving

programme are being delivered but these have nachieved target brought forward from his will be realised in the following financial

ue to a trial to ascertain the best product and saving was achieved this year.

new improvements and savings via new was insufficient to deliver the saving in full in

routes being withdrawn in Sept 2015.

been realised.

on are an on-going process and as a saving.

on are an on-going process. The savings

e place with Education to review transport sis, targeting pupils living within distance and ravel training to assist independent travel. The cross the whole of the school transport

he Cardiff and Vale College on the 31st March vere incurred.

	REF	Directorate 16/17	Directorate Savings 2016/17	Total Saving (£000)	Savings achieved in 2016/17 (£000)	Savings not achieved in 2016/17 (£000)	
	56	City Operations	Fees & Charges	60	60	0	This saving was achieved.
	57	City Operations	Travel/Mileage	56	51	5	This saving was largely achiev
	58	City Operations	Reduction in Agency (Sickness & General) & General Staffing Savings	124	107	17	A significant proportion of th shortfalls in Parks (£9k) Bei (£1k).
			Total City Operations	6,334	4,618	1,716	
	59		<b>Refocusing Services from the Hubs</b> - currently advice in the Hubs is provided through a variety of approaches including via the Council, Partners and Council-funded partners. This review would reduce Council-funded partner advice services to specialist financial advice with lower level demand delivered by the Hub Advice Officers.	100	100	0	The CAB Advice Service Gran reduced rate and this savin working proactively with provision.
Page 251	60		<b>Alarm Receiving Centre Additional Income</b> - further realisation of income opportunities following the creation of the Alarm Receiving Centre.	300	0	300	Delays to the implementatio financial year resulting in inc target. Although five scheme impact only partly offset unachieved. Early projections be achieved in full and this ta
	61	Communities Housing & Customer Services	Additional income in relation to Adult Community Learning - this is the staged achievement of the council Adult Community Learning service to a nil subsidy position. The plan is to increase income in relation to the Learning for Life Programme, otherwise costs will be controlled in order that this element is cost neutral.	49	49		This saving was achieved in delivery with focus on the mo Learning for Life programme.
	62	Housing &	<b>Continued roll out of the Libraries/Hub Strategy</b> - this saving will be delivered through implementing the recommendations of the Cabinet Report in relation to Roath Library and the vacation of the Dominions Way storage facility.		167		This target was partly achieve with the closure of Roath li Library service.
	63	Housing &	Into Work Services - grant funded delivery - Universal Credit Face to Face grant funding and the alignment of the Adult Community Learning Grant will be used to deliver the outcomes of the Into Work Services.		130	0	This target partly relates to through the Adult Communit within that service. A restru achieved £45,000 savings tow has been achieved through ac
	64	Housing &	<b>Recharging of management costs to appropriate funding streams</b> - efficiencies to be found in the management costs of the directorate. This includes the correct allocation of management costs in respect of grant funded services.		65		This saving was achieved thr to the Adult Community Lear reflecting the level of manage

ieved.

f the saving was achieved although there were Bereavement Services (£7k) and Enforcement

ants contract has already been extended at the ving has been achieved. The service area is n partners to review the outreach advice

tion of this new service were experienced last income shortfalls against the £250,000 savings mes commenced during 2016-17, the part year at the 2015-16 shortfall leaving this target ons for 2017-18 indicate that 15/16 shortfall will target will be partly achieved.

I in full through planned changes to course more popular and profitable courses within the ne.

eved through the release of budgets associated n library and other rationalisations within the

o the funding of an Into Work Services trainer inity Learning grant thus releasing base budget tructure of the Into Work Service has already towards this target. The balance of the saving additional Universal Credit grant funding.

through the realignment of management costs earning grant and Rent Smart Wales fee income agement support.

REF	Directorate 16/17	Directorate Savings 2016/17	Total Saving (£000)	Savings achieved in 2016/17 (£000)	Savings not achieved in 2016/17 (£000)	
65	Communities Housing & Customer Services	Additional Web Income Generation - commercially exploit the expertise of the Council's web team to achieve additional income.	30	30	0	This saving was achieved in ful
66	Housing &	<b>Neighbourhood Regeneration</b> - recharging of service costs of the Neighbourhood Regeneration scheme to the appropriate funding source (either capital or housing revenue account), depending on the nature of the scheme.		142	0	This target was achieved thro to Capital Programme recharg recharges reflecting the appro
67	Communities Housing & Customer Services	Fees & Charges	13	13	0	This saving was achieved in ful
68 P	Communities Housing & Customer Services	Travel/Mileage	24	24	0	This saving was achieved in ful
Page 252	Communities Housing & Customer Services	Reduction in Agency (Sickness & General) & General Staffing Savings	85	85	0	This saving was achieved in ful
70	Communities Housing & Customer Services	<b>Reduction in requirements of insurance claims provision</b> - review of the level of cover based on current claims history	9	9	0	This saving was achieved in ful
		Total - Communities, Housing & Customer Services Total	1,197	814	383	
71	Corporate Management	<b>Corporate Initiative Efficiencies</b> - reduction in the amount available to support events and market the city.	131	131	0	This saving is achieved in full.
72	Corporate Management	<b>Reduction in Corporate Banking Charges</b> - savings in relation to the banking contract.	15	15	0	This saving is achieved in full.
73	Corporate Management	<b>Reduction in Corporate Audit Fees</b> - anticipated reduction in audit charges for 2016/17 as a result of partnership working.	30	30	0	This saving is achieved in full.
74	Corporate Management	Reduction in Agency (General)	2	2	0	This saving is achieved in full.
75	Corporate Management	General Staffing	3	3	0	This saving is achieved in full.
76	Corporate Management	<b>Precepts and Levies</b> - a targeted reduction on precepts and levies paid to other bodies. The level of reduction targeted has been set at 3% which is in line with the Council's anticipated funding reductions from Welsh Government.		32	0	Although the required reduct requests across all those org the overall net saving achieved
77	Corporate Management	<b>Reduction in External Audit Fee</b> - review of the audit fee to ensure that all areas of the Council are appropriately charged for audit work incurred.	25	25	0	This saving is achieved in full.

Comments
n full.
through the realignment of staffing costs partly harges and partly to Housing Revenue Account ppropriate level of staff support to those areas.
n full.
n full.
n full.
n full.
ull.
ull.
ull.
ull.
ull. duction has not been implemented in line with organisations precepting upon Cardiff Council, eved the total target.
ull.

REF	Directorate 16/17	Directorate Savings 2016/17	Total Saving (£000)	Savings achieved in 2016/17 (£000)	achieved in 2016/17	
78	Corporate Management	Reduction in requirements of insurance claims provision - review of the level of cover based on current claims history	1	1	0	This saving is achieved in full.
79	Corporate Management	Digitalisation	875	600	275	Work is continuing to ider digitalisation in the current ye reduce spend on postages, supported through the Organis the full saving was not achieved
		Total - Corporate Management	1,114	839	275	
80	Economic Development	<b>Economic Development Income</b> - generate additional income through sponsorship / advertising to cover a reduction in management costs.	88	88	0	This saving was achieved in full income.
81	Economic Development	<b>Capitalisation of posts - Major Projects</b> - appropriate charging of staffing costs within Major Projects (two full time and one part time post) to reflect capital works undertaken.	86	45	41	This saving has been partly a capital schemes that were iden in terms of timing and potenti be monitored closely in 2017/18
82	Economic Development	Service Redesign of Strategic Estates - to release one full time post.	41	41		This saving has been achieved in
83	Economic Development	<b>Reduced service in Economic Development</b> - reduce part-time hours in economic development to release 0.3 FTE.	15	15	0	This saving has been achieved place.
84	Economic		47	47	0	This saving has been achieved in
85	Economic	Reduction in Revenue Budget - reduction in miscellaneous revenue support budget.	7	7	0	This saving is achieved in full.
86	Economic Development	<b>Economic Development Revenue Budget Reduction</b> - remove budget for the provision of discretionary grants to Small to Medium Sized Enterprises (SMEs).	51	51	0	Discretionary grants are no lon was achieved in full.
87	Economic Development	Cardiff Business Council - reduce revenue subsidy to Cardiff Business Council.	120	120	0	Cardiff Business Council have this saving was therefore achiev
88	Economic Development			0	122	Although alternative models service have been considered implemented this financial y unachieved. This will continu resolved.
89	Economic Development	Increase in City Centre Management Income - through increased use of activity sites in the city centre.	45	0	45	Information received at the er this saving has not been achiev operator going into liquidation
90	Economic Development	<b>Increase in Tourism Income</b> - through increased local business subscriptions to the Cardiff Convention Bureau and the Cardiff Tourism Network.	33	33	0	This saving has been achieved i by the re-launch of the Visit Car
	78 79 80 81 81 83 83 83 83 83 83 83 83 83 83 83 83 83	REF16/1778Corporate Management78Corporate Management79Corporate Management80Economic Development81Economic Development82Economic Development83Economic Development84Economic Development85Economic Development86Economic Development87Economic Development88Economic Development89Economic Development90Economic Development	RFF         16/17         Directorate Savings 2016/17           78         Corporate on current claims history         Reduction in requirements of insurance claims provision - review of the level of cover based on current claims history           79         Corporate Management         Digitalisation           79         Corporate Management         Digitalisation           80         Economic Development         Economic Development Income - generate additional income through sponsorship / advertising to cover a reduction in management costs.           81         Economic Development         Capitalisation of posts - Major Projects - appropriate charging of staffing costs within Major Projects (two full time and one part time post) to reflect capital works undertaken.           82         Economic Development         Service Redesign of Strategic Estates - to release one full time post.           83         Economic Development to release 0.3 FTE.         Reduced service in Economic Development - reduce part-time hours in economic development           84         Economic Development         Reduction in Revenue Budget - reduction in miscellaneous revenue support budget.           85         Economic Development         Economic Development Revenue Budget Reduction - remove budget for the provision of discretionary grants to Small to Medium Sized Enterprises (SMES).           86         Economic Development Revenue Budget Reduction - remove budget for the provision of discretionary grants to Small to Medium Sized Enterprises (SMES). <td>REF 16/17Directorate 16/17Directorate Savings 2016/17Saving (£000)78Corporate MaagementReduction in requirements of insurance claims provision - review of the level of cover based179Corporate MaagementDigitalisation87579Corporate MaagementTotal - Corporate Management Economic1,11480Economic DevelopmentTotal - Corporate Management evelopment1,11481Economic DevelopmentCorporate Management income - generate additional income through sponsorship / Projects (two full time and one part time post) to reflect capital works undertaken.88681Economic DevelopmentCapitalisation of posts - Major Projects - appropriate charging of staffing costs within Major Projects (two full time and one part time post) to reflect capital works undertaken.84682Economic DevelopmentService Redesign of Strategic Estates - to release one full time post.44183Economic Development development or resease a D FTE.44784Economic DevelopmentReducted service in Economic Development - reduce part-time hours in economic over and above existing income targets.47785Economic DevelopmentReduction in miscellaneous revenue support budget.7386Economic DevelopmentCardiff Business Council - reduce revenue subsidy to Cardiff Business Council.12087Economic DevelopmentCardiff Business Council - reduce revenue subsidy to Cardiff Business Council.12188Economic DevelopmentCardiff Business</td> <td>REF IF 16/17Directorate Directorate SolutionDirectorate Savings 2016/17Intercent is solution (6000)achieved in 2016/17 (6000)78Corporate MaragementReduction in requirements of insurance daims provision - review of the level of cover based on current claims history1179Corporate MaragementDigitalisation8875600080Economic DevelopmentTotal - Corporate Management Economic1,11483980Economic DevelopmentEconomic Projects (two full time and one part time post) to reflect capital works undertaken.88881Economic DevelopmentService Redesign of Strategic Estates - to release one full time post.34134182Economic DevelopmentReduced service in Economic Development - reduce part-time hours in economic development over and above existing income tragets.34734783Economic DevelopmentReduced service in Economic Development - reduce part-time hours in economic development over and above existing income tragets.34734784Economic DevelopmentReduction in margement - reduce part-time hours in economic development over and above existing income tragets.34734785Economic DevelopmentReduction in miscellaneous revenue subport budget.377386Economic DevelopmentCoupling in Revenue Budget - reduction - remove hudget for the provision of disc</td> <td>RFF 15/17Directorate 15/17Directorate Savings 2016/17Directorate Savings 2016/17<t< td=""></t<></td>	REF 16/17Directorate 16/17Directorate Savings 2016/17Saving (£000)78Corporate MaagementReduction in requirements of insurance claims provision - review of the level of cover based179Corporate MaagementDigitalisation87579Corporate MaagementTotal - Corporate Management Economic1,11480Economic DevelopmentTotal - Corporate Management evelopment1,11481Economic DevelopmentCorporate Management income - generate additional income through sponsorship / Projects (two full time and one part time post) to reflect capital works undertaken.88681Economic DevelopmentCapitalisation of posts - Major Projects - appropriate charging of staffing costs within Major Projects (two full time and one part time post) to reflect capital works undertaken.84682Economic DevelopmentService Redesign of Strategic Estates - to release one full time post.44183Economic Development development or resease a D FTE.44784Economic DevelopmentReducted service in Economic Development - reduce part-time hours in economic over and above existing income targets.47785Economic DevelopmentReduction in miscellaneous revenue support budget.7386Economic DevelopmentCardiff Business Council - reduce revenue subsidy to Cardiff Business Council.12087Economic DevelopmentCardiff Business Council - reduce revenue subsidy to Cardiff Business Council.12188Economic DevelopmentCardiff Business	REF IF 16/17Directorate Directorate SolutionDirectorate Savings 2016/17Intercent is solution (6000)achieved in 2016/17 (6000)78Corporate MaragementReduction in requirements of insurance daims provision - review of the level of cover based on current claims history1179Corporate MaragementDigitalisation8875600080Economic DevelopmentTotal - Corporate Management Economic1,11483980Economic DevelopmentEconomic Projects (two full time and one part time post) to reflect capital works undertaken.88881Economic DevelopmentService Redesign of Strategic Estates - to release one full time post.34134182Economic DevelopmentReduced service in Economic Development - reduce part-time hours in economic development over and above existing income tragets.34734783Economic DevelopmentReduced service in Economic Development - reduce part-time hours in economic development over and above existing income tragets.34734784Economic DevelopmentReduction in margement - reduce part-time hours in economic development over and above existing income tragets.34734785Economic DevelopmentReduction in miscellaneous revenue subport budget.377386Economic DevelopmentCoupling in Revenue Budget - reduction - remove hudget for the provision of disc	RFF 15/17Directorate 15/17Directorate Savings 2016/17Directorate Savings 2016/17 <t< td=""></t<>

identify and realise savings arising from nt year with particular focus on initiatives to ges, printing and stationery. This is being anisational Development Programme although eved during the 2016-17 financial year.

full through additional bus shelter advertising

rtly achieved from various staff recharges to identified within 2016-17. Schemes will differ tential for recharges and this will continued to 17/18.

ed in full.

ved in full, as the reduction in hours has taken

ed in full

longer granted to SME's, therefore this saving

ave received a reduced budget allocation and chieved in full.

lels for the delivery of the taxi marshalling ered throughout the year, nothing has been al year and therefore this saving remains tinue to be a budget issue for 2017/18 until

e end of the financial year now indicates that hieved. This was as a result of the Street Food tion and failing to meet liabilities.

ved in full through additional income generated Cardiff Network.

REF	Directorate 16/17	Directorate Savings 2016/17	Total Saving (£000)	Savings achieved in 2016/17 (£000)	Savings not achieved in 2016/17 (£000)	
91	Economic Development	Arts Venues - review of costs, income and service delivery in Arts Venues.	430	430	0	The final analysis of service promoters for the venues inc full with no requirement to c result.
92	Economic Development	<b>Remove Cardiff Contemporary Project Budget</b> - release revenue saving by identifying alternative funding sources for the Arts Management budget associated with the Cardiff Contemporary project.	50	50	0	This saving was achieved in fu
93	Economic Development	Rationalisation of Culture, Venues and Events Sales, Marketing & Advertising Functions - rationalise existing Culture, Venues & Events Marketing and Sales provision releasing savings through reduced FTE.	95	95	0	Detail has now been provi identifies the vacant posts to Therefore, this saving was ach
94	Economic Development	<b>Income and Business Process Efficiencies - Strategic Estates</b> - generate additional rental income from the Council's property estate through the periodic rent review process.	56	0	56	This saving has not been achi of circa £284,000 within 2016 in 2017/18 will necessitate on
95	Economic Development	Fees & Charges	51	51	0	This saving has been achieved
96	Economic Development	Travel/Mileage	5	5	0	This saving is achieved in full.
97	Economic Development	Reduction in Agency (Sickness & General) & General Staffing Savings	51	51	0	This saving is achieved in full.
98	Economic Development	Reduction in requirements of insurance claims provision - review of the level of cover based on current claims history	19	19	0	This saving is achieved in full.
99	Economic Development	<b>Office Accommodation</b> - next phase of savings from the office rationalisation programme. Ensuring more effective use of the Council's existing property estate and considering opportunities to rationalise where possible.	1,250	703	547	This saving has been partly u Global Link and other sm Rationalisation division. This unbudgeted drawdown from u
		Total - Economic Development	2,662	1,851	811	
100	Economic Development (Commercial Services)	<b>New Operating Model for City Operations</b> - the business case for reshaping services within City Operations.	634	634	0	Details plans and modelling rounds and improve the effic were made through the gener
101	Economic Development (Commercial Services)	<b>One Directorate Synergies</b> - alignment of core processes within the new City Operations Directorate will result in synergies.	83	0	83	The achievement of this s annexing of Commercial Servi achieved through a small st 2017/18.
102	Economic Development (Commercial Services)	<b>Commercialisation</b> - Improved charging & income generation projects within the Environment portfolio - from areas such as sponsorship, selling services via the website, fees and charges.		200	0	This target has been achieve operation.
103	Economic Development (Commercial Services)	<b>Trade Waste - Increase commercialisation</b> - increase income through provision of new services and improved competitiveness.	78	78	0	This saving has been achie operational costs.

ice area retained income and payments to ndicates that this saving has been achieved in o drawdown from the earmarked reserve as a

full.

ovided by service area management which to be deleted as part of the service restructure. achieved.

chieved as there were rental income shortfalls 16-17. Increased budget pressures in this area ongoing detailed monitoring.

ed in full.

y unachieved mainly due to delays in vacating smaller council buildings within the Office his has been partly mitigated in year by an m reserves of £191,000.

ng have been developed to re-balance the ficiency of domestic collections. Further gains neration of additional trade waste income.

saving become challenging following the rvices from City Operations. This saving will be staff restructure in Waste planned in early

eved through the continuation of the landfill

ieved through increased income and lower

REF	Directorate 16/17	Directorate Savings 2016/17	Total Saving (£000)	Savings achieved in 2016/17 (£000)	Savings not achieved in 2016/17 (£000)	
104	Economic Development (Commercial Services)	Waste Disposal - Prosiect Gwyrdd & Interim Contract - in July 2015 Cabinet approved the Interim Contract for residual waste with four Council partners. The benefits of this were significant in 2015/16. In addition the Prosiect Gwyrdd (PG) 25 year residual waste treatment contract with Viridor formally commences on 1st April 2016 with a 7 month contract commissioning period preceding that, bringing about further savings per tonne for that year. In addition Waste Collection changes have meant less residual waste per household being sent to treatment as more is recycled.	759	759	0	The saving was based on t changes due to demographics
105	Economic Development (Commercial Services)	<b>Materials recycling Reshaping Services</b> - Increase productivity and plant maintenance of materials recycling processing. Improving flexibility to operate services for other Local Authorities and with partner operators.	252	252	0	Detailed plans were develope the release of the night shift a
106	Economic Development (Commercial Services)	Marketing Bulking facility - income generated by optimising the marketing of transfer waste and recycling bulk loading facility with other local authorities and businesses.	90	80	10	The majority of the saving wa
107	Economic Development (Commercial Services)	Household Waste Recycling Centres - full year effect of seasonal opening hours and charging for non-Cardiff householders. Full year effect of two-site operations for productivity and effectiveness once new planned Household Waste Recycling Centre opens in summer 2016.	76	0	76	This saving was planned throu but is dependent on the site a As all three sites have been te achieved this year.
108	Economic Development (Commercial Services)	Improved automated security at Lamby Way depot - security operation replaced by CCTV.	68	0	68	This is linked to new Lamby W as a consequence none of the year.
109	Economic Development (Commercial	Further increasing income opportunity from renewal of landfill gas generator contract - contract negotiations in place.	100	0		The operator has reduced th reflecting the lower levels consequence this increased in
110	Economic Development (Commercial	Cost reduction from implementation of improved Customer Management Processes	105	105	0	This saving was achieved thr year.
111	Economic Development (Commercial Services)	Improved digitalisation of services and payments - introduce E-auctioning to all areas of the City Operations directorate.	100	0		The directorate are giving fur be achieved, as it was not p 2016/17.
112	Economic Development (Commercial Services)	<b>Building general savings</b> - general efficiency savings across a number of budget headings within Facilities Management Buildings.	11	11	0	This saving was achieved ac including security, pest contro
113	Economic Development (Commercial Services)	<b>Deletion of two Grade 3 posts in Business Support</b> - the saving can be made without any impact on service delivery.	42	42	0	The employee budgets were r

n the original tonnage profile. This position ics, however the full saving was achieved.

pped with the Partner which have resulted in ft and the saving was achieved in full.

was realised although there is a small shortfall.

rough the rotation of staff and shift changes te at Lamby Way and the reduction to two sites. In temporarily retained, this saving was not

y Way HWRC build which has been delayed and the savings have been achieved in this financial

I the number of generators from four to two Is of gas extracted from the landfill. As a I income target was not achieved.

through action taken in the previous financial

further consideration as to how this saving can t possible to achieve in the intended way in

across a range of premises related budgets atrol and cleaning.

e reduced and the saving was achieved.

REF	Directorate 16/17	Directorate Savings 2016/17	Total Saving (£000)	Savings achieved in 2016/17 (£000)	Savings not achieved in 2016/17 (£000)	
114	Economic Development (Commercial Services)	Alternative Delivery Model - Security and Cleaning.	135	54	81	The Cleaning and Security se respectively. This was prima relief and agency staff to cove
	Economic Development (Commercial	Efficiencies in Security and Cleaning - maximising income and savings from partnership with the Alarm Receiving Centre.	30	30	0	This saving was achieved in fu
116	Economic Development (Commercial Services)	Building Services Income - maximise all internal sources of income and market services to public sector bodies.	50	50	0	This saving was achieved th during the year.
117	Economic Development (Commercial Services)	Staffing savings in Central Transport Services - Impact of team restructure.	30	30	0	The employee budgets were r
118	Economic Development (Commercial	<b>Central Transport Services parts procurement &amp; supply framework</b> - improving the supply, stock and managing of parts.	20	20	0	This saving was fully achiever parts and stores in 2016/17.
119	Economic Development (Commercial Services)	Vehicle replacement programme - efficiencies through procurement.	68	0	68	The savings weren't achieved implementation of the new fl the resource required to achie
120	Economic Development (Commercial Services)	Fees & Charges	53	53	0	This saving was achieved in fu
121	Economic Development (Commercial Services)	Reduction in Agency (Sickness & General) & General Staffing Savings	324	276	48	This saving has largely been a the cleaning trading account expenditure on temporary an
	Resources	Energy	70	70	0	The £70k saving was applied The saving was fully achieve through improved manageme Strategy).
123	Economic Development (Commercial Services)	Vehicle Utilisation	400	79	321	The saving was implemented developed. As no resources Peopletoo were asked to prog September. From then, despi vehicle trackers, good progres £79k and annual equivalent so has now handed over the veh full achievement of the target
		Total - Economic Development (Commercial Services)	3,778	2,823	955	

services reported shortfalls of £24k and £57k marily due to increased spend on temporary over increased sickness levels.

n full.

through additional internal work undertaken

re reduced and the saving was achieved.

ved, as an underspend of £48,000 resulted on

ed due to the priorities for CTS staff being the v fleet management system, which has directed chieve this saving elsewhere.

n full.

n achieved, however the element relating to nt was only achieved in part, due to continued and relief staff due to ongoing sickness levels.

ed to the utilities budgets across FM Buildings. eved via a reduction in bills across the estate ment and behaviour change (Carbon Reduction

ed without any delivery plan being first es had been identified to work on the project, progress the work which commenced in espite problems being identified with the gress was achieved with an in year saving of at saving of c£186k being achieved. Peopletoo vehicle utilisation project to the OD Team for get saving.

REF	Directorate 16/17	Directorate Savings 2016/17	Total Saving (£000)	Savings achieved in 2016/17 (£000)	Savings not achieved in 2016/17 (£000)	
		Grand Total - Economic Development	6,440	4,674	1,766	
124	Education & Lifelong Learning	<b>Rationalisation of centrally held budgets for school related issues</b> - a reduction in centrally held budgets that fund school initiatives which will fall out in 2016/17, or costs within schools for which the full responsibility will be delegated to schools as part of the 2016/17 school budget strategy. This will include savings identified nationally, through the revision of the All Wales Service Level Agreement with the WJEC for the provision of educational services to schools and the current energy efficiency invest to save scheme.	5691	569	0	Specific budgets were identi therefore, the saving was achi
125	Education & Lifelong Learning	<b>Reduction in costs of placements with other Local Authorities</b> - when a pupil has a statement of Special Educational Need and has been placed in a school or educational establishment outside of Cardiff, the educational costs have to be met by Cardiff Council. In 2015/16 there are 146 pupils placed in local authorities other than Cardiff, an increasing number of whom have placements being charged at enhanced rates or with additional support costs. Officers will work with the Health Authority to improve joint commissioning arrangements with clear targets for reducing costs from other local authority placements.	150	75	75	Although some initial work h external placements, further v
126	Education & Lifelong Learning	<b>Reduction in number of Looked After Children placed Out Of County</b> - 81 of the current Out Of County placements are children who are also Looked After. Officers will work with colleagues in Children's Services to identify children who potentially could be brought back into County and educated within an existing Cardiff provision.		50	50	Although some initial work ha of looked after children, whi back into Cardiff, further work
127	Education & Lifelong Learning	<b>Reduction in number of new placements</b> - the age profile of children currently placed out of county will mean that there are a significant number who will cease to be the financial responsibility of the Council during 2016/17 financial year. Officers will work with the Health Authority, Children's Services, the Vale of Glamorgan Council and other neighbouring authorities to significantly reduce the numbers of new placements required outside of Cardiff. This will be complimented by the review work currently being undertaken with regards to the capacity and range of SEN Specialist provision within Cardiff.		245	435	Whilst the total cost of pla achieved, further work is requ
128	Education & Lifelong Learning	<b>Rationalisation of staff costs centrally retained to provide services of a specialised nature</b> - The savings will be achieved by a restructure of the Specialist SEN teams.	60	60	0	This saving was achieved in fi delegation to the school budg
129	Education & Lifelong Learning	<b>Reduction in central costs for the Education of Children not in School</b> - over the past three financial years there has been a reduction in the level of central subsidy for pupils who are not educated in school. This saving will be achieved through the examination of a different delivery model for tuition through the commissioning of an external agency as opposed to direct employment of tutors which will reduce the overall cost of the service. Whilst it is expected that the full saving will be deliverable in this manner any shortfall will be recouped through an additional charge being levied on schools for providing tuition to pupils on roll in a school but educated elsewhere.	149	0	149	Changes made were delayed the service from schools ar required in 2017/18 as part of
130	Education & Lifelong Learning	<b>Reduction in centrally retained budgets for supporting Childcare Providers</b> - the Council has a statutory duty to assess the demand for, and supply of, childcare provision within the geographical area of Cardiff and provide a Family Information Service. In the past two years this team within the Education Service has been more closely aligned with the grant funded Flying Start provision which has facilitated significant savings. This proposal takes these savings further and will reduce the Childcare Team further. Support for childcare providers would be limited to that which is grant funded.	100	100	0	Despite challenges during the

Comments	
----------	--

ntified where savings could be achieved and, achieved in full.

k has been undertaken on reducing the cost of er work is required to achieve this saving in full.

k has been undertaken on reducing the number which enabled some placements to be brought york is required to achieve this saving in full.

placements allowed part of this saving to be equired in 2017-18 to achieve this saving in full.

n full as the necessary costs were identified for udget.

ed and did not result in the full cost recovery of and other local authorities. Further work is t of the ongoing EOTAS review.

he year, this saving was achieved in full.

	REF	Directorate 16/17	Directorate Savings 2016/17	Total Saving (£000)	Savings achieved in 2016/17 (£000)	Savings not achieved in 2016/17 (£000)	
	131	Education & Lifelong Learning	<b>Reduction in contribution towards the Central South School Improvement Consortium</b> - the Council currently contributes £1.5m towards the costs of providing an Education School Improvement Service across the Central South region of Wales. This accounts for 35% of the total costs of the service. This saving will be achieved through passing at least a 5% reduction in contribution onto the Consortium.	81	81	0	The final charge from the Co allow the saving to be achieve
	132	Education & Lifelong Learning	<b>Further rationalisation of Education Service business processes</b> - to achieve these savings the Education Service will work with the Council's Organisational Development Team to improve the efficiency and effectiveness of the current processes for dealing with pupil admissions, statements of Special Educational Need, fines for pupil non-attendance and parental payment for school delivered services.	100	100	0	Specific budgets were identifi
	133	Education & Lifelong Learning	<b>Reduction in staffing for Performance Management</b> - the Performance and Information team provide a central resource to gather, analyse and disseminate the relevant pupil led, school level and authority level data necessary to allow the Council to discharge its statutory reporting duties. This saving will be achieved through a restructuring of this team which will align itself with other data functions both inside and outside the Council.	35	0	35	A restructure was undertaker it was felt this would compro The directorate are committe directorate to offset in 2017/2
Page 258	134	Education & Lifelong Learning	<b>Youth Service Budget</b> - this is a continuation of the 2015/16 budget decision to fundamentally change the provision of Youth Services in Cardiff and through this to save £1.7m of revenue budget over the medium term. This second year target of £650k will be achieved through a reduction in the numbers of full and part time youth workers delivering services across the City with a greater focus on meeting the needs of priority groups of young people.	650	650	0	This saving was achieved des staffing reductions.
	135	Education & Lifelong Learning	Annual Increase in the price of School Meals plus rationalisation of the service delivery model - this saving will be achieved through a combination of an increase of 10p in the price of a school meal, alongside a review of all costs not directly associated with the production of a school meal.		341	(41)	The final outturn position for price increase delivered this s
	136	Education & Lifelong Learning	<b>Reduction of central budgets for the Education Welfare Service (EWS)</b> - in recent years much work has been done between schools and the Central Team to improve the attendance service, which has resulted in a significant improvement in pupil attendance across the city. The Central EWS Team has become involved in individual cases which have to be escalated sometimes through the legal process. This budget saving will be achieved through a reduction in the staffing capacity within the service.	100	100	0	This saving was realised throu
	137	Education & Lifelong Learning	Fees & Charges	39	39	0	This saving was achieved in f within the Catering service an
	138	Education & Lifelong Learning	Travel/Mileage	44	44		This saving was achieved thr directorate
	170	Education & Lifelong Learning	Reduction in Agency (Sickness)	25	25	0	This saving was achieved in fu
	140	Education & Lifelong Learning	Reduction in Agency (General)	21	21	0	This saving was achieved in fu

Consortium reflected a sufficient reduction to eved.

tified where savings could be achieved.

ken but did not deliver the required savings as promise service delivery within the directorate. itted to making savings from other areas of the .7/18.

despite delays in the vacation of premises and

for the Catering service indicates that the 10p is saving, as with a similar proposal for 15/16.

rough the reduction of staff within the section.

n full based on the additional income received and Storey Arms Centre.

through increased use of pool cars across the

full.

full.

	REF	Directorate 16/17	Directorate Savings 2016/17	Total Saving (£000)	Savings achieved in 2016/17 (£000)	Savings not achieved in 2016/17 (£000)	
	141	Education & Lifelong Learning	General Staffing	36	36	0	This saving was achieved in fu
	142	Education & Lifelong Learning	<b>Reduction in requirements of insurance claims provision</b> - review of the level of cover based on current claims history	117	117	0	This saving was achieved in fu
			Total - Education and Lifelong Learning	3,356	2,653	703	
	143	Governance & Legal Services	<b>Review scrutiny research function</b> - Reduction in vacant posts. Funding to be reinstated for 2016/17 to retain necessary resource and to carry out a review of the service.	50	50	0	Sufficient salary savings were this saving was achieved in fu
	1/1/1	Governance & Legal Services	<b>Provision of in-house welsh language translation at council meetings</b> - moving to a welsh translation service for public meetings that will be dealt with in house resulting in savings.	3	3	0	This saving was achieved in fu
	145	Governance & Legal Services	<b>Reduce level of directorate printing</b> - a review of printing costs reflecting printing levels in the current year.	7	7	0	This saving was achieved in fu
		Governance & Legal Services	Additional land charges income - additional income in land charges through a combination of increased demand and price.	41	41		The price increase did not contract the saving was achieved
Page 2	147	Governance & Legal Services	Welsh translation new income source - via a proposed invest to save initiative.	24	0	24	This saving was not achieve allowing for the time to However the unachieved savi generation of external income
259	148	Governance & Legal Services	Fees & Charges	3	3	0	This saving was achieved in fu
	149	Governance & Legal Services	Travel/Mileage	2	2	0	This saving was achieved in fu
	150	Governance & Legal Services	Reduction in Agency (Sickness)	9	9	0	This saving was achieved in fu
	151	Governance & Legal Services	Reduction in Agency (General)	6	6	0	This saving was achieved in fu
	152	Governance & Legal Services	General Staffing	6	6	0	This saving was achieved in fu
	153	Governance & Legal Services	<b>Reduction in requirements of insurance claims provision</b> - review of the level of cover based on current claims history	1	1	0	This saving was achieved in fu
			Total - Governance & Legal Services	152	128	24	
	154	Resources	<b>Deletion of two posts within Exchequer and Development</b> - 1) voluntary severance of one Operational Manager in connection with on-going discussions regarding the future structure of Finance 2) voluntary severance of one Grade 7. Some of the work has been transferred to other areas within finance and there will be a merger of admin teams.	QQ	99	0	This saving was achieved as took voluntary redundancy.
F	155	Resources	<b>Reduction in Subscriptions</b> - a review to streamline subscriptions has generated savings in relation to health and safety and credit checks.	8	8	0	Neither subscription was machieved in full.
	156	Resources	<b>Projects and Technical Accountancy Additional Income</b> - additional income in respect of activities in relation to major projects.	14	0	14	The total savings target was £14k for 2016/17. Additiona respect of various training ini income was used to offset the

Comments
full.
full.
ere identified during the year and, therefore, full.
full.
full.
come into effect until July, however, despite d in full. ved as intended due to workload issues not undertake simultaneous translation work. aving was more than offset during 2016/17 by me from other sources.
full.
s both posts were deleted and the occupants

renewed in 2016-17 and this saving was

vas £59k and consists of £45k for 2015/16 and onal income of £29k was achieved in total in initiatives and projects, including City Deal. This the 2015/16 target.

REF	Directorate 16/17	Directorate Savings 2016/17	Total Saving (£000)	Savings achieved in 2016/17 (£000)	Savings not achieved in 2016/17 (£000)	
157	Resources	<b>Deletion of two auditor posts and utilisation of reserve to enable fraud team to become self-financing</b> - 1) deletion of one principal auditor and one senior auditor post. 2) Use of fraud detection reserve (£54k) as an interim measure to allow the fraud team two years to become self-financing through income generation measures.	140	140	0	Two vacant posts were delete was met from a contribution f
158	Resources	<b>Staff savings within Service Accountancy</b> - reduction of up to three posts in Service Accountancy. This will be achieved through a review of team structures and responsibilities and business process efficiencies.		80	0	This saving was achieved thro
159	Resources	<b>Extension of Income Enforcement Service</b> - continue with recent changes to bring more of the enforcement of Penalty Charge Notices (PCNs) directly under the control of Local Authority staff. The majority of compliance and enforcement activity required to collect outstanding PCN notices will be carried out by directly employed Council staff.	150	85	65	The total saving target in res the 2015-16 target of £80,000 meeting the full £80k target fi 2016/17.
160	Resources	<b>Business rates additional court cost income</b> - robust recovery procedures are in place for businesses that default on their scheduled payments. The proposal reflects securing additional income over and above the existing budget.		15	0	This saving was fully achieved
	Resources	<b>Commissioning &amp; Procurement Employee Owned Mutual 2016-17</b> - a proposed reduction in the fixed costs of the Strategic Procurement Team through 'sale' of full costed staff time to an employee owned mutual or local authority trading company.		60	0	Cabinet approved the creatio was met as well as the unachi
age 260	Resources	<b>Corporate Digital Efficiencies</b> - the introduction of an income target to reflect the Enterprise Architecture Team's support in driving out the adoption of digital services across the organisation which will result in improved customer experience, increased automation and employee efficiencies.	125	125	0	This saving was achieved undertaken internally.
163	Resources	<b>Post Deletions – HRPS Partnership Co-Ordinator (Grade 6) and Service Delivery Advisor</b> <b>(Grade 4)</b> - in February 2015 Welsh Government announced that from September 2015 it would no longer require Careers Wales to have any involvement in the National Database which many schools use when sourcing potential placements. Instead, they now place the onus on schools to make their own arrangements directly with employers. The above posts are employed within HRPS to act as an intermediary which is no longer required. One expression of interest in voluntary redundancy has been received and one post holder is retiring in February 2016.	61	61	0	The relevant employee bud achieved.
164	Resources	Post Deletion – HRPS First Point of Contact Team (1 x Grade 4 and vacant hours at Grade 4) – This is based on reviewing demands and efficiencies in managing the Contact Team.	40	40	0	The relevant employee bud achieved.
165	Resources	<b>Post Deletion – HRPS Manage Team (2 x Grade 4)</b> - related to back office/systems efficiencies for example, the consolidation of the reduction to two Council payrolls, the roll out of DigiGOV to schools and proposed introduction of DBS on-line. This will reduce demand on the team. Post reduction will be made through the deletion of a vacant Grade 4 post and vacant hours at Grade 4.	50	50	0	The relevant employee bud achieved.
166	Resources	Savings from vacant hours across HR People Services - the permanent redesignation of full time employee posts to contracted hours.	24	24	0	The relevant employee bud achieved.
167	Resources	<b>Review of HR Organisational Development Team</b> - as Employee Engagement Programme is now more embedded and Directors are responsible for engagement activity within their Directorates, there will be a reduced requirement for this level of activity to be supported corporately from within the Council's HRPS OD Team. Consequently vacant hours at Grade 7 and Grade 4 post is deleted.		40	0	The relevant employee bud achieved.

leted to achieve £86,000. The balance of £54k on from the fraud detection reserve.

nrough the deletion of vacant posts.

respect of this was £230,000. Only £23,000 of 000 was achieved. Overall, £165k was achieved, et from 2015/16 and £85k of the £150k target in

/ed.

tion of the company in June and the full target chieved target from 2015/16.

ed through charging directorates for work

budgets were reduced and this saving was

REF	Directorate 16/17	Directorate Savings 2016/17	Total Saving (£000)	Savings achieved in 2016/17 (£000)	Savings not achieved in 2016/17 (£000)	
168	Resources	Staff savings within ICT - deletion of one vacant ICT Developer post and one vacant technical administrative post.	56	56	0	The relevant employee buc achieved.
169	Resources	<b>Reduction in spend on licences, network, telephony links, support and maintenance</b> - this will include negotiations with suppliers and driving down costs.	111	111	0	This saving was fully achieve (Citrix, IBM Domino, One Mo PSBA and voice circuits to SIP.
170	Resources	Alternate Delivery Models (ADMs) ICT implementation - income in relation to two posts to reflect transitional support provided to ADMs.	105	105		This saving was fully achieved to various projects during the
171	Resources	Training budget savings - reduction in training budget.	5	5	0	This saving was fully achieved.
172	Resources	<b>Deletion of Grade 3 post or reduction of hours</b> - release or reduction in hours in this post will be linked to any decision to future Flexi Time arrangement.	10	10	0	The relevant employee buc achieved.
173	Resources	Restructure of the Improvement and Information Team - reduction in posts.	22	22	U	The relevant employee buc achieved.
174	Resources	Streamlining business processes and income generation through delivering Information Governance responsibilities across Council services	82	82	0	This saving was fully achieved.
175	Resources	<b>Competitive charging model for the Council's Record Centre</b> - reviewing the pricing and charging model for the Records Centre in order to generate additional income.	35	35	()	The charges for 2016-17 hav achieved.
176	Resources	Cardiff Works Income - securing additional income over existing budget.	29	29		This saving was fully achieve external income target.
177	Resources	<b>Reduction to Third Sector Infrastructure Funding</b> - following alignment of third sector infrastructure support within the city, further efficiencies would be sought in relation to increasing collaboration of back office functions (Cardiff Third Sector Council/VCS/Diverse Cymru and Race Equality First) and exploring joint opportunities with Cardiff & Vale UHB, Vale of Glamorgan Council and the Wales Council for Voluntary Action regional grant allocation.	60	60	0	This saving was fully achieved
178	Resources	<b>Reduction in Community Safety Funding</b> - the existing community safety budget provides support to initiatives such as Victim Support; mobile CCTV; Operation Mistletoe to help manage the night time economy over the festive period; and additional support for major events. The saving includes £10k from removal of obsolete mobile CCTV cameras following cost benefit review, plus £25k reduction to the events/Operation Mistletoe budget (required December 2016). It is anticipated that by this date alternative funding mechanisms would be in place eg. BID/Late Night Levy (to be voted on in summer 2016).	35	35	0	This saving was fully achieved.
179	Resources	<b>Reduction in Cabinet Office</b> - staffing reductions in Cabinet and Policy.	54	54	0	This target was partly achiev Whilst the balance of the sav stage, in-year mitigations e achieved.
180	Resources	Efficiencies within Communications & Media - reduction in campaign budgets.	77	77	0	This saving was fully achieved.
	Resources	Fees & Charges	5	5		This saving was fully achieved
182	Resources	Travel/Mileage	24	24	0	This saving was fully achieved.
183	Resources	Reduction in Agency (Sickness & General) & General Staffing Savings	84	84		The full saving was achieved t agency plus general staffing sa
184	Resources	General Staffing	4	4	0	This saving was fully achieved.

budgets were reduced and this saving was

eved through reductions in software licensing Modules, Fast) plus the migration of circuits to SIP.

ved through a combination of recharging costs he year plus savings on staff budgets.

ed.

budgets were reduced and this saving was

budgets were reduced and this saving was

ed.

have been made and the savings target fully

eved, as income achieved was £12k above the

ed.

ed.

nieved through the deletion of a vacant post. saving has not been found permanently at this s enabled the balance of the target to be

ed.

ed by Cardiff Works. ed.

ed through a combination of reduced spend on g savings (reduced hours, vacant posts).

ed.

	REF	Directorate 16/17	Directorate Savings 2016/17	Total Saving (£000)	Savings achieved in 2016/17 (£000)	Savings not achieved in 2016/17 (£000)	
	185	Resources	<b>Reduction in requirements of insurance claims provision</b> - review of the level of cover based on current claims history.	56	56	0	This saving was fully achieved
			Total - Resources	1,760	1,681	79	
Ū.	186	Social Services	<b>Early Help Strategy</b> - introduction of 'Early Help Strategy' to promote and facilitate early interventions to tackle problems emerging for children, young people and their families. Steering Group developed with partners to establish and develop a multi-agency approach, promoting early support, better outcomes and more cost effective delivery of services. The aim is to reduce demand for external placements over a three year period. It is estimated that implementation of the early help strategy will lead to a 5% reduction in the looked after children population leading to savings of approximately £1.3m over three years. This proposal is a gross saving with an associated cost included in the financial pressures.	340	340	0	A range of early help initiati number of children looked a rapid response team to pro development of a family g prevention of family breake referrals to the team and th assumed that, for the period after' and there is therefore referrals to family group co home thus avoiding potent preventative initiatives, the opposed to cashable saving. I an overall increase in the num
Page 262	187	Social Services	<b>Establish an Adolescent Resource Centre</b> - this is a resource to assist in supporting young people to stay at home. It is based on a model operated in other authorities and will require some initial investment to establish the facility. This proposal is a gross saving with an associated cost included in the financial pressures.		218	482	The process for the establish 2016/17 due to issues surrou There was therefore a signific The recruitment process for limited outreach service prov agreed. Although, specific sav there were some offsetting sa the other early help initiative avoiding rather than cashabl however sufficient to prevent
	188	Social Services	<b>Safer Families Initiative</b> - utilise and encourage volunteering in the community to provide a mentoring service aimed at reducing Looked After Children admissions. Based on pilot in other authorities, it is anticipated that the scheme will reduce the numbers of children coming into the care system. Research suggests an average saving of £5.4k per child referred. Forty referrals are targeted for 2016/17. This proposal is a gross saving with an associated cost included in the financial pressures.	210	136	74	The saving was predicated or mentoring services aimed at or reducing the intensity and was dependent on the number although efforts were made initiative did not have the d saving shortfall. The initiative increase its effectiveness.

ed.

iatives were developed aimed at reducing the d after. These included the introduction of a provide a crisis intervention service plus the y group conferencing service aimed at the takdown. The rapid response saving reflects d the length of time of the intervention. It is od of the intervention, children are not 'looked re a resultant cost avoidance saving. Similarly, conferences have helped children remain at entially high cost placements. As these are ne saving largely reflects a cost avoidance as ig. Due to underlying pressures, there was still umber of looked after children in 2016/17.

ishment of the ARC was significantly delayed in rounding the building identified for the project. nificant shortfall against this saving in 2016/17. for the ARC did however commence and a rovided. A location for 2017/18 has now been savings from the ARC were limited in 2016/17, g savings arising from the over-achievement of ives referred to above, albeit these were costable in nature. The offsetting saves were not ent the significant savings shortfall identified.

I on volunteering groups providing respite and at preventing children becoming looked after and cost of any care requirement. The saving mber of referrals. Take up was initially low and ade to increase the number of referrals the e desired impact. This has led to a significant ive will be re-focused in 2017/18 in an effort to

	REF	Directorate 16/17	Directorate Savings 2016/17	Total Saving (£000)	Savings achieved in 2016/17 (£000)	Savings not achieved in 2016/17 (£000)	
	189	Social Services	<b>Reduction in the Number of Children Placed in Out Of Area Placements</b> - Review of children currently placed in out of area placements. Aim to step down children who are currently in residential care into alternative care settings, including enhanced fostering. Combine with other preventative initiatives aimed at reducing the number of looked after children in external placements.	500	624	(124)	A number of children, previo have , on review, stepped do Other forms of care include also reflects those whose pa returned home. The savings external residential package the high cost of external plac saving over achieved in 2016 2017/18.
	190	Social Services	<b>Restructure of Social Work Teams</b> - remodelling of social work service to reflect early help, targeted and specialist services that encourage prevention.	90	90	0	A number of vacant posts and possible deletion. The service 2016/17 which offset the cost
Page 263	191	Social Services	<b>Review of Commissioned Services</b> - a number of commissioning opportunities have been identified by the directorate to be targeted in 2016/17.	1,000	826	174	This saving was predicated or opportunities. Although, a r there were some shortfall dynamic purchasing bidding p the saving will slip into 202 achieved, notably the revier continuing health care, helpin also an element of offsetting offset savings shortfalls in relative which did not become fully op
	192	Social Services	<b>Learning Disabilities Supported Living Contract</b> - full year effect of the saving realised on the re-commissioning of the supported living contract for service users with learning disabilities. New contract arrangements commenced in August 2015 and a part year saving achieved in 2015/16. The full realisation of the saving will thus be achieved in 2016/17.	350	350	0	This was the full year effect o re-commissioning of the Learr
	193	Social Services	<b>Reshape Day Services for Older People</b> - develop a new model for Day Opportunities which will be subject to specific consultation with users of the service. Savings will be achieved through the development of day opportunities that will be more outcome focused. This will include a review of the organisational resources required to meet the changing needs of the population.	250	250	0	A number of vacant posts w structuring and re-modelling recent years, including the clo
	194	Social Services	<b>Review of Continuing Health Care eligibility for Physical Disability care packages</b> - review care packages for people with a physical disability to identify those service users who are eligible for continuing health care/joint funding.	100	236	(136)	A number of reviews were s funding in 2016/17. The revie agreement to share costs o number of CHC cases identif 2016/17.
	195	Social Services	<b>Review of Third Sector grants</b> - Review of third sector grants to identify areas where funding can be reduced.	75	75	0	A review of the level of comr ensured that the required sav
	196	Social Services	<b>Review of commissioning within the Community Alcohol and Drug Team</b> - Review of the use of residential placements for people with substance misuse issues.	100	0	100	Given the ongoing demand for substance misuse needs, it warea in 2016/17.

viously in expensive out of county placements, down to lower cost forms of care in 2016/17. de fostering or independent living. The saving package of care was reduced and those who ngs reflects the cost differential between the ge and the stepped down form of care. Due to placements and the number of step downs, this 016/17. The process of review will continue in

and hours were held in 2016/17 with a view to ice also received additional ICF grant funding in ost of existing posts.

d on a number of different re-commissioning a number of these were realised in 2016/17, falls against certain initiatives, notably the ng process and also, extra care, where some of 2017/18. Some savings within this area overview of transitioned cases and transfers to lping offset shortfalls in other areas. There was ing ICF grant funding in 2016/17, which helped relation to initiatives such as the bridging team, operational until the latter part of the year.

t of the saving achieved in 2015/16 through the arning Disabilities supported living contract.

were identified for deletion following the reing of the older people day care service in closure of Gabalfa day centre.

e successful in securing continuing health care views concentrate on high cost packages so any s can provide significant savings. Given the tified, the proposal over-achieved its target in

mmitments against third sector grants budgets saving was achieved in 2016/17.

d for commissioned care for service users with was not possible to achieve any saving in this

REF	Directorate 16/17	Directorate Savings 2016/17	Total Saving (£000)	Savings achieved in 2016/17 (£000)	Savings not achieved in 2016/17 (£000)		
197	Social Services	<b>Review of administrative arrangements for Direct Payments</b> - This will include the current contract with a support provider. Consideration to be given to alternative service delivery focussing on quality and best use of resources whilst continuing to maintain existing service user support to those receiving a direct payment.	200	0	200	A new contract for the ad recently been agreed and wil the outcome of the commiss achieved, these will not accru	
198	Social Services	<b>Reduction in external legal costs</b> - Proposed reduction in the external legal advice costs incurred in relation to Children's services, including the examination of alternative internal arrangements.		0		The cost of external legal adv level of expenditure incurred addition of a number of his courts. No saving was therefo	
199	Social Services	Family Support/ Youth Offending Services (YOS) staffing review - Review of staffing in Family Support/YOS, involving increased use of grant funding.	65	65	0	Part of saving was achieved Additional FIS related vacau advance of wider restructurin	
200	Social Services	Reduction in Travel Costs - arising from office rationalisation.	25	6	19	It was anticipated that the re working would result in a t limited saving was achieved in	
201	Social Services	<b>Efficiency savings due to integration of directorate's central functions</b> - Merger of directorates will enable business process efficiencies and facilitate a reduction in staffing, including finance assessment functions.		0	130	On review it was evident that	
age 202	Social Services	<b>Review of staffing within Assessment &amp; Care Management</b> - There will be a review of case management roles, responsibilities and assessment processes to ensure optimum efficiency in service delivery.		100	0	This saving was achieved v deletion plus the holding of a	
203	Social Services	<b>Demand Management - Signposted alternative provision</b> - increased sign-posting of service users (via the One Point of Contact service) to alternative forms of care and preventative services in order to reduce overall demand and cost. This will also contribute to a reduction in assessment activity via alternative models of care delivery, including equipment, alarm and universal services.	250	250		Initiatives such as the FPOC number of referrals being sig largely a cost avoidance rath numbers in receipt of a ser demographic pressures) ther those already in receipt of a s	
204	Social Services	<b>Locality based service delivery</b> - initial mapping on a pilot basis would appear to indicate opportunities for improved service delivery and reduced costs through service redesign on a locality focused basis. This would include consideration of accommodation models, commissioned services and community opportunities. It is likely however that significant work will be required to implement a revised commissioning model for care services, with a roll out likely to take place over a number of financial years.	250	124	126	The locality based service d 2016/17. However, additiona develop some of the initiativ existing costs in the Llanis offsetting saving.	
205	Social Services	<b>Review of Reablement Services</b> - restructure of reablement services, refocussing towards reablement activities with fewer and better trained staff.	193	193	0	The service received a signific aimed at intermediate care pressure on existing budgets and helping the achievemen small savings, such as in overt	
206	Social Services	Fees & Charges	26	26	0	General growth in income (e. has contributed to the achieve	
207	Social Services	Travel/Mileage	194	8	186	Limited savings on social work	

administration of direct payments has only will not commence until August 2017. Although hissioning process suggests that savings will be crue until the latter part of 2017/18.

advice commissioned in 2016/17 exceeded the red in 2015/16. This was due in part to the high cost, complex cases going through the efore achieved in this area in 2016/17.

ed by transferring staff costs to the YOS grant. cancies were identified and were frozen in ring.

re-location of staff and the adoption of agile travel saving in 2016/17. However, only a in 2016/17.

hat no savings could be realised from central

I via the identification of specific posts for f a significant number of vacancies in 2016/17.

DC have assisted in controlling demand with a signposted to alternative forms of care. This is ather than cashable saving, as although overall service have been held constant (in spite of here has been an increase in care hours for a service.

delivery model was not fully operational in anal ICF grant was utilised in 2016/17 both to tives implicit in the locality model and to offset nishen locality, thus providing a degree of

ificant increase in ICF grant funding in 2016/17, are services such as reablement. This eased gets, providing an offset against existing costs ent of savings targets. There were also other ertime, as a result of mobile, agile working.

(e.g.. grants, domiciliary care and joint funding) evement of the saving.

ork travel was evident in 2016/17.

REF	Directorate 16/17	Directorate Savings 2016/17	Total Saving (£000)	Savings achieved in 2016/17 (£000)	achieved in 2016/17	
208	Social Services	Reduction in Agency (Sickness & General) & General Staffing Savings	241	73	168	There was no reduction in a however there were significa staff turnover.
209	ISocial Services	<b>Reduction in requirements of insurance claims provision</b> - review of the level of cover based on current claims history.	20	20	0	This was achieved as part of c
		Total - Social Services	5,539	4,010	1,529	
COUN	CIL TOTAL		25,892	19,417	6,475	

n agency costs evident compared to 2015/16, icant staff savings arising due to vacancies and

f corporate review.

This page is intentionally left blank

# **BUDGET SAVINGS POSITION - 2015/16 SAVINGS**

	REF	Directorate 16/17	Directorate Savings 2015/16	Total Saving (£'000)	Savings already achieved 2015/16 (£'000)	Balance of savings to be found (£'000)		Savings not achiev 2016/17 (£'000)
	1	City Operations	In House Improvements (Council wide) and Neighbourhood Services (Council wide) - the saving involves delivering year one modified in-house services through an improved in-house infrastructure services and neighbourhood based approach to service delivery across council functions of several directorates. This cost benefit proposal is not confined to the Environment directorate as it is a cross directorate 'One Council' project to bring resilience to services that manage streetscene, parks, bereavement maintenance of land, open landscape, enforcement activities including waste and parking enforcement, highways maintenance, technical design. It will include savings for directorate areas that support them, e.g. fleet services, facilities management and depots.	600	304	296	188	
Page	2	City Operations	<b>Redesign of cleansing as part of Neighbourhood Services (Environment only)</b> - as part of neighbourhood services project and in-house improvements the cleansing of all Council land operational methods across the city would be redesigned. This is an approach taken by other authorities in Britain, which often results in a 'Streetscene' service that not only achieves efficiency in back office support and budgetary savings, but also see the services become more responsive to the needs of the local community and allows staff to have more autonomy in responding and addressing these needs. The service changes will be responding to needs of local communities rather than relying on frequency as a measure of quality, savings will be found by bringing service teams together, removing duplicate work, based on local areas, pooling skills and resources such as enforcement and cleansing activities. This will maintain current quality standards and build resilience in these critical frontline services.	450	431	19	19	
N	3	City Operations	<b>Bute Park Horticultural Nursery</b> - increase income from the nursery by selling hardy stock and bedding plants throughout the city.	40	26	14	14	
67	4	City Operations	Highways Income - fee increases in line with inflation.	10	0	10	10	
	5	City Operations	<b>Highways Street Lighting</b> - LED conversion main routes - replace main route lighting with LED to reduce long term energy expenditure.	50	0	50	50	
	6	City Operations	Highways Charge for Land Searches - bench marking exercise undertaken - other authorities charge for this service.	50	12	38	38	
	7	City Operations	<b>Renewable Energy Generation</b> - a number of renewable energy schemes will become operational by or during 2015/16. Income will be derived from these through government incentives related to energy generation (feed In tariffs, etc), the sale of energy to the grid and/or other rental income.	85	0	85	12	
	8	City Operations	<b>Reduction in sport, leisure and culture staffing</b> - Deletion of 13 posts including vacant and VS in Parks (11) and Leisure (1) with the impact mitigated via flexible deployment of staff.	329	293	36	36	
	9	City Operations	<b>Canton Community Centre</b> - new management operator for Canton Community Centre to be operational by September 2015.	53	11	42	0	
	10	City Operations	<b>New Operating Model for Leisure Centres</b> - the Council has agreed to progress with a procurement process to determine a new operating model for its leisure centres which will be tested against the current in-house provision. Saving expected to be generated for the final quarter of 2015/16. The level of saving is dependent on the procurement process that is being run in respect of leisure centre management throughout the first half of 2015/16. At this stage the level of savings to be achieved can only be estimated until the outcome of the procurement process in Autumn 2015.	435	0	435	80	
	11	City Operations	Leisure Centres - reduced subsidy to be achieved through a combination of expenditure efficiencies and additional income generation.	340	102	238	363	
	12	City Operations	Cardiff International White Water - increase income.	30	0	30	30	
		City Operations	Total City Operations	2,472	1,179	1,293	840	
l l								

# APPENDIX 3(b)

eved in	Comments
108	The balance of savings was to be delivered through further voluntary severances and small scale staff restructures. The delivery plan indicated a shortfall in 2016-17 but that it should be fully deliverable in 2017- 18.
0	This saving has now been fully achieved, due to the full year effect of posts deleted in 2015/16.
0	The saving was achieved through various internal and external promotions.
0	Fees were increased for 2016-17 and generated the income in full.
0	The LED programme was delayed in 2015-16 as additional trials were required due to public concern. The implementation went ahead in January 2017 and achieved the savings target.
0	The increased income target has been achieved.
73	The Radyr Weir Scheme is complete and income is being generated however this is currently insufficient to meet the target.
0	The deletion of a post has enabled this saving to be achieved.
42	Whilst there were initial expressions of interest these have not materialised. A review of the future plans is now required. In the meantime the saving will not be achieved and has been written out as part of the 17-18 budget.
355	The transfer to the new operator took place on 1st December 2016. The saving of £80k reflects the benefit the Council received for the four months of the year. This has left a shortfall but will be realised in the following year in line with the contract arrangements.
(125)	Improved performance up to the transfer to the new operator was sufficient to exceed the target.
0	Turnover has increased compared to the previous year so the saving has been fully realised.
453	

REF	Directorate 16/17	Directorate Savings 2015/16	Total Saving (£'000)	Savings already achieved 2015/16 (£'000)		Savings achieved	Savings not achiev 2016/17 (£'000)
13	Communities Housing & Customer Services	Alarm Receiving Centre Income - additional income through the creation of an Alarm Receiving Centre	250	0	250	64	
14		<b>Implementation of Community Hub Strategy</b> - saving is associated with the implementation of the Hub Strategy. The strategy addresses the need for change including financial pressures and changing demand through a range of themes including co-delivering services through Community Hubs, greater community involvement and use of technology.	100	50	50	50	
15	Communities Housing & Customer Services	<b>Development of a City Centre Superhub</b> - Central Library currently accounts for a significant amount of the overall Libraries' budget. In order to achieve the savings and safeguard Central Library, it is necessary to review the delivery options and/or the potential to bring services together.		233	116	116	
	Communities Housing 8	Total Communities Housing & Customer Services	699	283	416	230	
16	Corporate Management	Management and Related Savings - review of the Council's management structures.	650	563	87	87	
	Corporate Management	Total Corporate Management	650	563	87	87	
17	Economic Development	<b>Capitalisation of posts in Major Projects</b> - two part-time posts and one full time post in Major Projects to be funded via capital rather than revenue.	163	0	163	163	
18	Economic Development	Capitalisation of Posts in Strategic Estates - two full-time posts in Strategic Estates that work on the disposal of Council properties generating capital receipts to be funded through capital rather than revenue.	96	38	58	58	
19	Economic Development	<b>Rent review income</b> - generate additional income as result of future rent reviews that need to be negotiated in 2015/16.	120	0	120	25	
22	Economic Development	Increased income through rent reviews of non-operational property - Strategic Estates-Review rental income on properties across the Council owned non-operational estate.	100	25	75	75	
	Economic Development	Total Economic Development	479	63	416	321	
20	Economic Development (Commercial Services)	<b>Waste Disposal Stop Post Sort</b> - the allocation is used to support the post sort of waste received to increase recyclables and reduce residual waste and to ensure that Local Authority recycling targets are met. Loss of this budget can only be accommodated if the Waste strategy with residual waste restriction in relation to collections is also implemented.	316	101	215	215	
	13 14 15 16 17 18 19 22	13Communities Housing & Customer Services13Communities Housing & Customer Services14Communities Housing & Customer Services15Communities Housing & Customer Services16Corporate Management16Corporate Management17Economic Development18Economic Development19Economic Development22Economic Development20Economic Development	Image: Communities Housing & Larm Receiving Centre Income - additional income through the creation of an Alarm Receiving Centre           13         Communities Housing & Larm Receiving Centre Income - additional income through the creation of an Alarm Receiving Centre           14         Communities Housing & Implementation of Community Hub Strategy - saving is associated with the implementation of the Hub Strategy.           14         Communities Housing & Implementation of Community Hub Strategy - saving is associated with the implementation of the Hub Strategy.           14         Communities Housing & Instems Including to -delivering services through Community Hubs, greater community involvement and use of technology.           15         Communities Housing & Development of a City Centre Superhub - Central Library currently accounts for a significant amount of the overall libraries' Jouget. In order to achieve the savings and safeguard Central Library, it is necessary to review the delivery options and/or the potential to bring services together.           16         Corporate Management         Management           17         Corporate Management         Total Corporate Management           18         Economic Development of pots in Management         Could capital rather than revenue.           19         Economic Development         Capitalisation of posts in Management and related Savings - review of the Council's management structures.           18         Economic Development         Capitalisation of posts in Management           19         Economic D	Her         Directorate 3A/17         Directorate Savings 2013/16         (£'000)           13         Communities Housing & Customer Services         Alarm Receiving Centre Income - additional income through the creation of an Alarm Receiving Centre         250           14         Communities Housing & Customer Services         Implementation of Community Hub Strategy - saving is associated with the implementation of the Hub Strategy. The strategy addresses the need for change including financial pressures and changing demand through a range of technology.         100           14         Communities Housing & Customer Services         Development of a City Centre Superhub - Central Library currently accounts for a significant amount of the overall Unrates' budget. In order to achieve the savings and safeguard Central Library, it is necessary to review the delivery options and/or the potential to bring services together.         699           15         Communities Housing & Total Communities Housing & Customer Services         650           16         Communities Housing & Total Communities Housing & Customer Services         650           17         Economic Development         Calaforate Management funded via capital rather than revenue.         650           18         Economic Development         Capitalisation of posts in Major Projects - two part time posts and one full time post in Major Projects to be funded via capital rather than revenue.         650           19         Economic Development         Capitalisation of Posts in Major Projects - two part time pos	REF         Directorate 5A/7         Directorate Saving 2015/16         Directorate Saving 2015/16 <thdirectorate 16<="" 2015="" saving="" th=""></thdirectorate>	RFF       Directorics 16/77       Directorics Savings 2015/16       Priod Saving	IFF       Directorize 16/17       Directorize 16/1

eved in	Comments
186	This target was linked to the construction of the new Alarm Receiving Centre (ARC) which experienced delays to the full implementation of the new initiative. Due to these delays, the target was not achieved in 2015-16 and was underachieved by £186,000 in 2016-17. The balance of this saving is expected to be fully achieved in 2017-18.
0	This saving target was linked to the creation of the Community Partnership Hub in Rumney and the closure of Rumney Library. A part year saving and a £50,000 shortfall was achieved due to the delays in property moves and closures with the transfer of the library completed in November 2015. The full year impact was achieved in 2016/17.
0	This target was linked to the demolition of Marland House and the transfer of staff and services to the new Superhub at the Central Library. This transfer was not completed until August 2015 and part year premises costs at both venues resulted in part savings of £233,000 achievable in the year. The full year impact was achieved in 2016/17.
186	
0	Full achievement of this target was not possible due to part year impacts in 2015/16 and a final shortfall of £87,000 was reported last year. The full year impact of the changes to the Council's management structure fully achieved this target in 2016/17.
0	
0	This saving has been achieved by a combination of various staff recharges to capital schemes that were identified within 2016-17 and the transfer of three members of staff who are no longer charged to Major Projects.
0	The saving has been achieved in full.
95	Although rental income shortfalls of circa £284,000 were reported within 2016-17, this saving has been partly achieved due to rent reviews due throughout 2016-17. Increased budget pressures in this area in 2017/18 will necessitate ongoing detailed monitoring.
0	This saving has been achieved in full as a result of rent reviews throughout the year.
95	
0	The Post sort budget was removed, with no post sorting undertaken in 2016-17.

_								
	REF	Directorate 16/17	Directorate Savings 2015/16	Total Saving (£'000)	Savings already achieved 2015/16 (£'000)	Balance of savings to be found (£'000)		Savings not achieve 2016/17 (£'000)
	21	Development	<b>Remaining two Household Waste Recycling Centres (HWRC) with reduced operating days and hours</b> - the proposal is that both sites will operate five days per week with reduced opening times and that they would be closed on different days enabling access to a HWRC facility seven days a week. Both facilities will open on Saturdays and Sundays to manage the busiest periods of usage at weekends. Bank holiday opening will be maintained for the same reasons. Savings are generated from different working patterns and plant and equipment resources. The proposal enables the retention of sufficient resources and the ability to achieve high recycling and tonnage throughputs with customer care and education to further improve recycling rates.	42	0	42	42	
		Economic Development (Commercial Services)	Total Economic Development	358	101	257	257	
		Economic Development	Grand Total Economic Development	837	164	673	578	
Page	23	Education	<b>Education Other Than at School (EOTAS)</b> - the Local Authority has the statutory responsibility to provide full time educational opportunity for all pupils of statutory school age. There are occasions when individual tutors have to be engaged to provide ongoing educational support. Historically this has been achieved through the direct employment of tutors. With effect from 1 February 2014 the All Wales Framework Agreement for Educational temporary staff was introduced which included a single provider for the provision of all educational temporary staff and a maximum charge rate. By implementing the framework agreement the service area will make savings on the cost of providing tutors, current rates paid to tutors range from £27.00 to £45.00 per hour.	150	42	108	108	
	24	Education	<b>Pupil Referral Unit</b> - an important part of the Council's provision for pupils with behavioural challenges is the Pupil Referral Unit based at Mynachdy. The unit provides educational provision for pupils at Key Stage 3 and Key Stage 4. Although managed through a management board its budget is not part of the schools delegated budget. Savings could be achieved through a rationalisation of provision and further exploration of the sharing of certain costs with schools.	100	50	50	50	
269	25	Education	<b>Staffing Realignments and Restructures within Education</b> - the 2014/15 budget savings for the Education directorate included £450k to be achieved through a rationalisation of management arrangements. These further savings will be achieved through making further cuts to management capacity and exploring further opportunities for collaborative working with other directorates and possibly other Local Authorities.	3/18	188	160	160	
	26	Education	Admissions and Education Welfare - increasing demands on school places has led to pressures on the admissions function with a significant increase in the number of appeals having to be administered. The current process, whilst meeting statutory requirements is particularly paper intensive. An online system has been in place now for two years and many more applications are received through this process, however this has not led to any efficiencies. Savings could be achieved through exploring business process efficiencies from the on line application process and potential greater use of the Council Hubs. Additionally the changes made to the Attendance Policy and greater delegation of funds and responsibilities to schools may provide further opportunity to reduce the size of the centrally held Education Welfare Team.	50	20	30	30	
	27	Education	School Effectiveness Grant - following a reduction in Welsh Government grant funding, there will be a cut in the match funding element of the School Effectiveness Grant.	79	33	46	0	
		Education	Total Education	727	333	394	348	
	28	Resources	<b>Projects Accountancy Additional Income</b> - additional internal income from support provided by Project Accountancy to Major Projects across the Council including an additional recharge in respect of city centre major project initiatives.		0	45	29	
	29	Resources	<b>Implementation of Corporate Debt Approach</b> - Implement a more Corporate and strategic approach to debt management by moving responsibility for the bailiff collection function of Penalty Charge Notices to Revenues and also consideration of the transfer of the accounts receivable function. These changes should enable a more holistic approach to debt management. There should also be opportunities to improve the level of income collected and the amount of internal bailiff fee income generated.	80	23	57	57	
	30	Resources	<b>Commissioning and Procurement Local Authority Trading Company</b> - to allow the Strategic Commissioning team to trade through the creation of an alternative trading company.	30	12	18	18	
-								

eved in	Comments
0	A delay to the introduction of reduced opening hours at the HWRC's resulted in the 2015-16 saving being delayed until 2016-17.These savings have now been achieved.
0	
95	
0	These savings were only partially achieved in 2015-16, due to the resistance from delegated schools in accepting the charges and charges not reflecting a recovery of total cost. Despite challenges within this budget, it was possible to achieve this saving.
0	The savings were only partially achieved in 2015-16. Despite other challenges within this budget, it was possible to achieve this saving this year.
0	The savings were only partially achieved in 2015-16. However, due to management actions taken to review the distribution of costs across the directorate and a vacant post, it has been possible to report this saving as achieved in full.
0	This saving was achieved in full.
46	This saving was not achieved, however it is anticipated that it will be achieved in 2017-18.
46	
16	Additional income of £29k has been achieved in respect of various training initiatives and projects, including City Deal.
0	The total saving target in respect of this is £230k. Overall £165k has been achieved, meeting the full £80k target from 2015-16 and £85k of the £150k target in 2016-17.
0	The £30k saving was impacted by delays with company proposals resulting in a saving of only £12k in 2015-16. Cabinet approved the creation of the company in June and the saving of £18k was achieved.

-								
	REF	Directorate 16/17	Directorate Savings 2015/16	Total Saving (£'000)	Savings already achieved 2015/16 (£'000)	Balance of savings to be found (£'000)		Savings not achieve 2016/17 (£'000)
	31	Resources	Recharge Mobile & Scheduling Licenses to Directorate Services - recover licence costs through service areas for utilising corporate technology	16	0	16	16	
	32	Resources	Resources Mediation Service - this is a new mediation service which will be offered to directorates including Schools to support the Council in resolving disputes, thereby, reducing conflict and time involved in potentially lengthy disagreements. Human Resources People Services has trained mediators who will help resolve difficult situations and issues regarding employees, team leaders and senior managers using the mediator as an impartial third party.		0	10	10	
	33	Resources	<b>Restructure the way in which Cardiff manages its partnership working</b> - we are working with our partners (particularly the Cardiff University Health Board) to join up our partnership support arrangements more effectively. The saving includes staff reductions however, partnership activity will also continue to be mainstreamed within Council services so that the activity is correctly funded as business as usual.		45	65	65	
		Resources	Total Resources	291	80	211	195	
	34	Social Services	<b>Supervised Contact Service</b> - the service provides supervised contact for Looked After Children who meet their parents in supervised conditions because other types of contact have been deemed unsafe. Currently half the service is provided in-house and half is provided by Barnardos under a contract that ends in June 2015. Efficiencies will be achieved by externally commissioning the whole service given its size and the desirability of the contract; we would not expect to reduce the level of service. Externally commissioning the service would also address the challenges we experience in identifying internal accommodation that is fit for purpose to meet demand.	60	0	60	0	
Page 270	35	Social Services	Payment by Results - Looked After Children & Rehabilitation Project Year 1 - a Social Impact Bond (SIB) Feasibility study provided a robust business case for significant savings to be achieved by developing a local enhanced fostering scheme that provides wrap around support to enable children placed in residential care to step down into a family placement. Potential providers and investors have been identified and have indicated that they have finance to take this forward. The service will therefore tender for a payment by results contract rather than a SIB arrangement that would seek to secure external funding as well as identify an appropriate provider of the service. The approach identified by the winning provider will have an evidence base that has robustly demonstrated success. The saving could be achieved alongside improving outcomes for this cohort of looked after children. This proposal is supported by the on-going care planning to return young people from placements outside of Cardiff to home or local placements.	674	198	476	476	
	36	Social Services	<b>Business Support Review (LEAN Review)</b> - a Lean Review has commenced in the directorate and four value stream analysis workshops have been held where it has been identified that efficiencies can be made in relation to a wide range of operational processes. This may include further savings being achieved against the directorate's business support provision in addition to the savings already put forward (CHD10) as a result of a further review of business support arrangements.	327	0	327	0	
	37	Social Services	<b>Block Purchase of residential beds</b> - this saving is attributed to work that will be undertaken with an external residential provider to achieve a volume discount reduction against a block purchase arrangement of nine placements for children. The pattern of previous and current usage strongly indicates that this level of demand will continue. The savings is attributed to a 5% discount in the overall spend of £1.3m which is felt to be proportionate and achievable.	25	0	25	0	

eved in	Comments
0	This saving was achieved through charges to directorates for work undertaken internally.
0	The mediation service is built into the new Resolution Policy as a tool to achieve resolution of issues.
0	Following a detailed review of related budgets within the service area, savings were identified which have fully achieved the remaining savings target.
16	
60	The procurement process for re-commissioning contact service was completed towards the end of 2015/16 and the new contract with the new provider subsequently commenced. Although the tendered prices initially suggested that this saving would be achieved in 2016/17, subsequent increases in usage and costs have offset initial price reductions.
0	The scope of this saving was widened in 2015/16 to include the return or step down of children from out of county placements to lower cost forms of care or independence. The service identified a number of children who were out of area and suitable for step down and returned them to foster care or independence during 2016/17. This led to significant savings which also contributed to targets in relation to 2016/17.
327	Although a BPR/lean review was undertaken in 2015/16 it is evident that no significant cashable savings could be generated as a result. A significant element of administrative savings were achieved separately in 2015/16 as part of a review of business support arrangements but these contributed to another specific savings target. The saving will be written off as part of the 2017/18 budget.
25	This saving was predicated on a block booking arrangement with a specific provider. Demand for LAC ASD placements has however subsequently reduced meaning that block booking arrangements are not currently considered viable. The saving will be written off as part of the 2017/18 budget.

	REF	Directorate 16/17	Directorate Savings 2015/16	Total Saving (£'000)	Savings already achieved 2015/16 (£'000)	Balance of savings to be found (£'000)		Savings not achiev 2016/17 (£'000)
	38	Social Services	<b>Leaving Care Support</b> - this saving can be broken down into two elements: a) negotiation with key incumbent providers to achieve efficiencies and better value for money based on volume discounts. b) six months saving on Accommodation 16-24 through a Joint Commissioning approach between Children's Services and Communities, Housing and Customer Services. Spend in this area of provision is £1.2m and therefore this level of savings is felt to be achievable based on current spend and the proposals to develop a different approach to re-commissioning that involve joint working with the Communities Directorate.	120	60	60	60	
	39	Social Services	Market and Demand Management of Commissioned Residential Services - there is currently a spend of £8m on external residential placements for Looked After Children. The proposed review methodology has been tried and tested elsewhere and provides a price and cost challenge. The methodology is implemented via a project based approach and based on the current level of spend and the lessons learned from use of the methodology in adult social care.		35	165	0	
Pa	40	Social Services	Reshaping the Internal Supported Living Service for people with learning disabilities - the current interna supported accommodation service supports 36 individuals living in community settings. There will be a review o the service to reflect changes in the needs of individual service users. The proposal will enable rationalisation o existing schemes and reduce the overall level of service provided.		0	250	0	
Page 271	41	Social Services	<b>Re-shape the Internal Day Opportunity Service for people with learning disabilities</b> - this service will be reviewed in order to develop a new service with two distinct functions. These will be support planning and brokerage that will provide support for people to organise the way their care needs are met. There will also be a specialist provision for service users who have complex and challenging needs. Following review of the service users we believe that some people's needs can be best met in the community rather than internal day provision. This will result in savings made from the reduction of agency staffing and some voluntary severance of posts. The uptake of Direct Payments will also be encouraged through the support planning and brokerage service.		450	100	100	
	42	Social Services	<b>Review of Care Management across Health &amp; Social Care</b> - there will be a review of care management roles and responsibilities and assessment processes, arising out of the Business Process Review to support more effective delivery of the service. Implementation of mobile working and improvements in the support planning function will facilitate this.	681	660	21	21	
	43	Social Services	"Closer To Home" service for people with Learning Disabilities - service users currently living away from the city often in high cost residential placements will, where appropriate, move back to the city, to supported housing where their needs can continue to be met.		0	300	125	
	44	Social Services	Full year effect of 2014/15 savings Review of Mental Health Out of County Placements in residential care and re- commission - Service users have been consulted about moving from residential care to supported living within Cardiff. Care support would be provided to meet their needs in a model of accommodation with support in 2015/16.		0	200	87	
	45	Social Services	<b>Recommissioning of Direct Payments Support Provision</b> - the contract with the current Direct Payments Support Provider will expire on 31/03/15. The re-tendering process will focus on quality and competitive pricing for the service. The re-tendering process will be completed to maintain existing service user support to those receiving Direct Payments.	30	0	30	60	
		Social Services	Total Social Services	3,417	1,403	2,014	929	

eved in	Comments
0	Jointly commissioned arrangements with Housing/Supporting People (SP) were not fully operational during 15/16 therefore there was a shortfall against the savings target. A number of savings opportunities have subsequently been pursued in relation to joint working and maximising the SP grant in light of the changes to Housing Legislation (making Leaving Care YP a priority). These include a gateway for all referrals and SP funded supported lodgings as well as direct negotiations/discussions with staffed accommodation providers.
165	Negotiations were undertaken in 2015/16 with a number of key specialist (non framework) residential providers who hold multiple placements. However, given the countrywide demand for this form of care, no significant cost reductions were obtainable. The saving will be written off as part of the 2017/18 budget.
250	Certain schemes were reviewed in 2016/17, however, the resultant savings were offset against the shortfall carried forward from 2014/15 and did thus not impact on the shortfall carried forward from 2015/16. An element of the saving will be written off as part of the 2017/18 budget.
0	Savings of £100,000 were identified in 2016/17 as a result of the full year effect of service reviews in 2015/16 and new reviews in 2016/17. Additional income was also received from the UHB in this area.
0	The balance of this saving was met via the full year effect in 2016/17 of counselling staff who took voluntary severance in 2015/16.
175	There was a full year effect saving in relation to service users who stepped down to lower cost forms of care in 2015/16. There were also savings arising from the new Meteor Street scheme that became operational in 2016/17. The savings were however insufficient to meet the whole of the target.
113	A contract for floating support is in place and there was a full year effect saving in relation to a number of service users who stepped down to lower forms of care in 2015/16. Some further step downs and related savings were achieved in 2016/17 though not sufficient to meet the whole of the target brought forward.
(30)	Negotiation with external provider in 2015/16 led to an agreement to reduce the management fee for direct payments in advance of a potential commissioning exercise. The saving reflects the additional impact of this new arrangement in 2016/17.
1,085	

REF	Directorate 16/17	Directorate Savings 2015/16	Total Saving		Balance of savings	Savings achieved	2016/17 (£'000)	Comments
			9,093	4,005	5,088	3,207	1,881	

6

RESERVE	£	PURPOSE
Strategic Budget	2,531,987	To support financial resilience and the future budget requirements of the Council over the three year budget period within the Medium Term Financial Plan.
Corporate Landlord Function	800,000	To support the corporate landlord functions across the Council in orde to provide a cohesive and commercial operating model.
Shared Regulatory Service	242,688	To provide future flexibility in relation to the Council's costs of the Shared Regulatory Service.

This page is intentionally left blank

# HOUSING REVENUE ACCOUNT 2016/17 - OUTTURN

#### **APPENDIX 5**

EXPENDITURE	2016/17 Estimate £000	2016/17 Outturn £000	2016/17 Variance £000
Employees	12,641	12,136	(505)
<b>Premises</b> Council House Repairs Other Premises Expenditure <b>Total Premises</b>	18,000 3,868 21,868	16,404 3,658 20,062	(1,596) (210) (1,806)
Transport	111	112	1
Supplies & Services	2,220	2,177	(43)
Third Party Payments	10	0	(10)
Support Services	5,978	5,794	(184)
Capital Financing Capital Financing DRF Total Capital Financing	21,012 5,400 26,412	20,579 6,009 26,588	(433) 609 176
Contributions to Funds/Doubtful Debts	1,010	650	(360)
Contribution to Reserves	0	3,132	3,132
GROSS EXPENDITURE	70,250	70,651	401
INCOME			
Rents	(63,157)	(63,351)	(194)
Service Charges	(4,776)	(4,858)	(82)
Interest Mortgage Interest Interest On Balances Total Interest Receivable	(2) (50) (52)	(1) (71) (72)	1 (21) (20)
Grants income	(506)	(580)	(74)
Other Income	(578)	(627)	(49)
Total Recharges	(1,031)	(1,163)	(132)
Contribution from Reserves	(150)	0	150
TOTAL INCOME	(70,250)	(70,651)	(401)
NET EXPENDITURE	0	0	0

# Page 276

# Appendix 6 - Capital Schemes Update

The following provides an update of capital schemes to accompany the detailed list at Appendix 7.

#### City Operations

 The 2016/17 programme for the Directorate was £27.708 million, with a variance identified of £7.742 million. This variance is primarily in relation to the timing of schemes such as leisure centre investment as part of the new contract with GLL, LED lighting on principal roads, Greener Grangetown scheme, highways schemes and expenditure using funding from S106 agreements.

# Energy Projects & Sustainability

- 2. The energy retrofit scheme will implement energy saving technologies at various sites at a cost estimate for the first tranche of schemes of £1.23 million. Works in this phase will now be implemented in 2017/18 and relate to Cardiff Castle, City Hall, Lamby Way Waste Depot, Radyr Comprehensive School, Fitzalan High School, Willows High, Plasmawr School and Llanedeyrn Primary School. Funded by borrowing from the Welsh Government Green Growth Wales Fund, this will need to be repaid from savings arising from the measures introduced. Further buildings are under consideration as part of a second phase subject to a business case.
- 3. The Radyr Weir hydro scheme, became operational in July 2016 at a total cost of £4.2 million. This figure includes additional expenditure funded by grants which ensured that as well as the turbines, there is a specially constructed fish pass, picnic area and wider improvements for cyclists and walkers on this section of the Taff Trail. Options are being considered to create infrastructure that would allow direct sale of energy generated to nearby users, rather than supply to the National Grid
- 4. Expenditure of £269,000 was incurred on LED lighting installation at various schools with projects funded by SALIX with investment to be repaid by Schools from proposed energy savings.
- 5. During 2014/15, expenditure of £560,000 was incurred in connecting Lamby Way landfill site to the grid as part of a proposal for the creation of a solar farm. Feasibility studies are being undertaken to determine enhanced business cases and delivery models for such a scheme in the current context of reduced Government incentives for solar farms.

# Regulatory

6. The Council contributed towards a new software database, hardware and mobile working solutions for the joint regulatory service. Expenditure of £195,000 was less than anticipated resulting in an underspend of £104,000.

#### Parks & Green Spaces

7. The property asset renewal budget was allocated for Splott Pavillion and improvements and boiler replacement at Hailey Park Changing rooms. The water play area at Victoria Park opened during the year, however delays in finalising the parks play equipment programme for the year has resulted in works at Sanatorium

Road, the Marl and Wilson Road extending into the new financial year. Slippage of £52,000 is reported.

- 8. In order to address flooding issues on land adjoining parks sites, investigations have been undertaken to determine the condition of existing drainage systems and to understand the underlying reasons for the flooding problems. The delay in implementation is reflected by slippage of £213,000 into next year. Expenditure includes surveys to Roath Park Dam as part of a review of dam safety required to be undertaken under the Reservoirs Act 1975.
- 9. Existing hard surface pitches at Trelai Park and at the Marl were upgraded to 3G pitches using a repayable loan of £432,000 from Welsh Government. Drainage issues, associated artificial turf system testing and planning permission requirements resulted in additional costs of circa £67,000, which were met from S106 developer contributions.
- 10. As part of the UEFA Champions League legacy, £98,000 of funding has been received from the Football Association of Wales for an artificial pitch installation at Grange Gardens. This is to be complete in June 2017, with limited spend (£2,000) in 2016/17.

# Leisure

- 11. The building lease and operational transfer of Insole Court to Insole Court Trust was completed at the end of September 2016. The Council retains responsibility for external repairs and such obligations of the Council will need to be managed within existing budgets.
- 12. Eastern Leisure Centre opened following refurbishment in August 2016 at a cost of £6.5 million. Additional costs of £176,000 have been incurred in order to purchase the fitness equipment, instead of leasing it as this was specified in the Leisure Alternate Delivery procurement. The same issue applies in relation to equipment at STAR and this equipment has been purchased outright in 2017/18 by terminating the existing lease.
- 13. The Council's contract for leisure services includes contractor investment of £1 million as well as use of a £3.5 million recoverable investment to be provided by the Council over a 20-year period as an Invest to Save allocation. Full slippage of £1 million is currently shown whilst a process for drawing down investment and determining priorities are determined.
- 14. The Capital Programme also includes £531,000 of the initial £750,000 made available in 2015/16 to undertake priority works to leisure sites as part of any transfer. Works undertaken during the year include pool lighting and filter replacements at various sites, with slippage of £273,000 carried forward into 2017/18.

#### **Bereavement & Registration services**

15. Expenditure of £106,000 in the year reflects replacement plant and equipment, infrastructure works and building enhancements at Cathays Chapel.

# Highway Maintenance

- 16. A capital budget of £750,000 was requested in 2016/17 for the reconstruction of structurally failed roads. Site investigations and data analysis was completed in December to determine the most appropriate treatment to address the problem. Procurement for the works took place at the end of 2016/17 resulting in works commencing in April 2017 with slippage of £747,000 for the following sites at Grand Avenue, Cae Glas Road, Rhydhelig Avenue, Caegwyn Road, Ty Gwyn Road and Llandennis Ave.
- 17. Expenditure of £2.661 million was undertaken on resurfacing and footpaths using a range of treatments. This included urgent resurfacing works on the A48 and A4232 as a result of deterioration due to poor weather and very high usage.
- 18. The Bridges and Structures budget of £759,000 for 2016/17 includes the balance of the Council's agreed £1.628 million contribution to Network Rail of 20% towards the cost of the works for Windsor Road Bridge. The route re-opened during the year, however slippage of £330,000 is shown until confirmation of the final account has been received by the Council from Network Rail. Works to install a new footbridge at Gelynis farm were completed in May 2017.
- 19. Installation of LED lighting on principal roads commenced in the year with circa 20% of the 13,600 units replaced by 31 March 2017 prioritising the most energy inefficient lanterns first. The estimated total cost is £4.8 million with £1.252 million spent in 2016/17 including purchasing materials in advance to allow quicker completion which is forecast to be in November 2017. Loan approval has been received from SALIX to fund expenditure.
- 20. In addition, the street lighting energy reduction scheme to introduce dimming technology to circa 22,500 columns in residential areas completed most modifications in July 2016. The financial savings from reduced energy usage from both these street lighting schemes will be used to repay initial investment and achieve revenue savings.
- 21. The Greener Grangetown scheme started in January 2017 and will retrofit sustainable drainage systems and in the process improve the public realm. The total cost of the scheme, including design, is forecast to be £200,000 higher than initial assumptions at £2.7 million. Given the infrastructure nature of the scheme, any risks of additional costs during the construction period will need to be closely monitored and the forecast overspend met from within existing Highways Capital Programme resources in 2017/18.

# Traffic & Transportation

- 22. Expenditure of £2.069 million on Transport, Traffic Management, Cycling and Telematics was undertaken on a range of schemes including:-
  - road safety schemes such as a new crossing on Tyndall Street and safety zone installation at Ysgol Bro Eirwg
  - replacement of fans in Butetown Tunnel
  - construction of A469 parallel cycle route and design of phase two
  - completion of phase one of the Cardiff to Newport cycle route
  - modelling and design to develop the main East to West and North to South cycling corridors
  - development of key city centre transport improvement projects to support funding bids for WG grants.

- 23. Fan installation in Butetown tunnel will be complete in July 2017 requiring slippage of £340,000. Council match funding budget of £250,000 is also being carried forward to support future WG grant bids.
- 24. Welsh Government grant allocations for Local Transport, Metro, Road Safety and Safe Routes in Communities were fully utilised during the year. Works included:-
  - construction of the A469 and A470 Improvement Scheme
  - pedestrian safety improvements in Splott & Pentwyn
  - safety improvements at the Newport Road / Cypress Drive roundabout, including traffic calming measures to reduced speed
  - construction and installation of a new bridge over the River Ely to make it easier for people living in Ely and Caerau to walk and cycle to destinations east of Ely Bridge and for access to the Ely Trail
  - Newport Road / Fitzalan Place junction improvements with the final section to be constructed in 2017/18.
- 25. Moving Traffic Offences enforcement expenditure of £831,000 included bus lane enforcement, yellow box junctions and replacement of aged pay and display machines. The borrowing to fund these costs will be repaid from use of the parking reserve as approved in the 2016/17 budget.
- 26. Cabinet in December 2016 agreed to proceed with the Western Transport Interchange at Waungron Road, with an estimated cost of £1.7m. Initial site clearance and preparation costs have been paid using the Parking Reserve. Additional contractor claims are likely on this first phase and the next steps include the procurement of a contractor for the main works.
- 27. A CCTV system upgrade budget of £340,000 was requested in 2016/17 to replace aged and unsupported software and IT equipment in the control room. A final specification is yet to be determined, with tenders now expected to be sought in June 2017.
- 28. A grant award letter of £500,000 was received from WG in March 2017 requiring sums to be spent by 31 March 2017 for purchase of bollards and equipment necessary to complete the higher level hostile vehicle mitigation protection of the St Mary Street and the Hayes. Installation works will be completed in 2017/18 with funding approved from the Financial Resilience Mechanism in the Revenue Budget and earmarked reserves.

# Harbour Authority

29. Harbour Asset Renewal expenditure was £290,000 and included street furniture renewal, replacement of equipment in the children's play area and replacement of vessels.

# Communities, Housing and Customer Services

30. The 2016/17 programme for the Directorate is £14.269 million, with an initial variance identified of £3.408 million in relation to the timing of implementation of remaining hub projects, disabled adaptations and neighbourhood regeneration schemes. Details of schemes within the Directorate are shown below.

# **Community Hubs**

- 31. The schemes included in the current programme will complete the Hub Strategy approved by Cabinet. Where cost estimates received have been in excess of budgets available, opportunities have been sought for external grant funding, utilisation of receipts arising from schemes or to reduce scope where feasible in order to remain within the overall budgets allocated for the programme.
- 32. Fairwater Hub opened in May 2016 and the new STAR Hub opened to the public at the end of September 2016 with a project cost of £6.9 million. Fitness equipment at STAR is currently leased, but will be purchased outright in 2017/18 in order to meet the requirements of the agreement with Greenwich Leisure Limited.
- 33. Phase 2 of the planned extension of St Mellons Hub involves a community hall, youth den, changing facilities, multi-use rooms, flying start provision and a café area. The expected start date is June 2017, with completion 12 months later. Slippage of £748,000 is currently shown.
- 34. Contractors have been appointed to undertake works to create Llanishen Hub and a start on site is expected in June 2017 with completion in November, resulting in slippage of £436,000.
- 35. Llandaff North & Gabalfa Hub opened in January 2017 with a project cost of circa £1.335 million of which £280,000 is a contribution from the public housing capital programme.
- 36. Llanedeyrn Hub is now scheduled to be completed in July 2017 with estimated costs of £1.9 million of which £450,000 is a proposed contribution from the public housing capital programme. Slippage of £906,000 is shown.

# Neighbourhood Regeneration

- 37. The Neighbourhood Renewal schemes utilised £724,000 to provide environmental, public realm, access and park improvements across the City. Particular schemes of note were Trenchard Drive and the Crystals Environemntal improvements (£215,000), Sanquhar and East Tyndall 'Safer Splott' improvements (£177,000) and Heol y Delyn Park improvements (£82,000). Design delays and the need for stakeholder agreements for some schemes has resulted in slippage of £261,000.
- 38. The community shopping centre programme of shop front improvements in Penarth Road / Clare Road District Centre in Grangetown cost £369,000 in 2016/17, with £200,000 of additional WG Vibrant & Viable Places Grant made available during the year. In order to prioritise the use of grant, slippage of £214,000 is recognised.
- 39. The Maelfa regeneration scheme includes construction of new retail units for commercial rent, public realm improvements, and the delivery of affordable and private sale homes. In total £533,000 was spent in 2016/17 with £92,000 brought forward from future year's budgets for this scheme.
- 40. The ongoing alleygating scheme cost £119,000 in year to deliver additional security and reduced antisocial behaviour in areas of need.

# Housing (General Fund)

- 41. The Disabled Facilities Service budget of £4.905 million included a one off allocation of £1.9 million of revenue budget in order to help reduce waiting times and meet additional pressures on this budget during 2016/17. The number of referrals was as expected and the full budget of £4.905 million was committed. This ensured delivery times were reduced from 247 days to 200 days which is less than the current Welsh average and the waiting time for contact has reduced from 22 weeks to 8 weeks. However, it was not possible to commit and spend the budget within 12 months, therefore slippage of £605,000 has occurred, which will be spent by mid-June. The slippage is necessary to ensure the waiting list and delivery times do not increase in 2017/18.
- 42. The estate environmental improvements capital allocation supports the costs of works to owner-occupier properties to complement schemes being undertaken in public housing. This includes the Welsh Government grant funded Arbed warmer homes scheme (£177,000) which allows over 100 properties in Trowbridge to have additional insulation installed to raise energy efficiency. The remainder of the £733,000 grant will be drawn down in 2017/18.
- 43. The Enable Adaptations Project (£373,000) is fully funded by ICF grant, providing improvements to private homes to support, facilitate and encourage independent living.

# **Economic Development**

44. The 2016/17 programme for the Directorate is £10.012 million. Whilst slippage of £3.013 million is recognised in relation to Central Square projects, waste management and investment in arts venues, £12.075 million of budget from future years has been brought forward for land acquisition. Details of schemes within the Directorate are shown below.

# **Business and Investment**

45. The extended Voucher Scheme funded by the Department of Culture Media and Sports (DCMS) was launched on 1 April 2015 providing voucher applications towards the capital costs of installing new broadband connection in order to access high speed connectivity and capability. The scheme closed for applications in 2016/17 with £191,000 of support provided.

Schemes to support business and social enterprise investment include the Capital Cardiff Fund, which incurred support expenditure of £76,000 during the year. Loans previously provided under this scheme are being reviewed to determine recoverability. Two schemes were approved for the S4C Joint Investment Fund totalling £100,000, with slippage of £50,000. Slippage of £29,000 is shown for the Social Innovation fund pending a review of applications.

# **City Development & Major Projects**

46. Budget of £12.075 million in relation to Central Enterprise Zone (CEZ) has initially been brought forward from future years to purchase land at Dumballs Road. The Council will work with the development partner Vastint to redevelop the area through

a residential-led mixed-use development delivering up to 2000 new homes, including affordable homes, commercial and community uses.

- 47. A scheme to remove waste materials from land at the International Sports Village is complete and will allow land to be used for further development in line with the masterplan. Final verification of site levels and quantities have resulted in costs of £641,000 during the year. Planning permission has been received to develop the site into a surface car park during 2017/18.
- 48. Design work for the transport interchange is continuing as well as an options appraisal and costing to recommend a strategic approach to the delivery of the scheme at Central Square. An update was provided to Cabinet in September, where approval was given to underwrite the second phase of design works. The design costs will form part of a wider package of pre-development costs being incurred by the developer in progressing the scheme. Demolition of the NCP car park is currently being undertaken and slippage of £500,000 is shown for this scheme.
- 49. Central Square public realm design has now been finalised, with the developer delivering the scheme over the next two years with any Council contribution anticipated at circa £9 million as part of the original estimate when setting the Capital Programme. The actual cost is yet to be agreed along with any specified maximum or contractual ceiling. Expenditure of £1.097 million is recognised in the year, with slippage of £903,000.
- 50. As part of proposals for further development of the House of Sport in Leckwith, the Council is providing funding of £150,000 for allotment works, to be undertaken. This amount is repayable as part of an option agreement to undertake a lease for land.

# **Commercial Services**

- 51. Previous monitoring reports highlighted that the £1.941 million cost to replace the Household Waste Recycling Centre (HWRC) at Lamby Way was £396,000 in excess of the budget available. This was primarily due to an increase in size of the recycling facility in order to future proof the requirement and the addition of a canopy to keep recycling streams dry. Whilst there is slippage of £345,000 in 2016/17 the total forecast cost is now expected to increase by a further £613,000 resulting in an overspend in 2017/18. These additional costs are in relation to civil engineering works and are to discharge planning condition requirements relating to; drainage, landscape design and construction, unforeseen ground conditions and services for the recycling structure. Funding for these additional costs in 2016/17 and 2017/18 are to be from earmarked revenue reserves set aside to cover these costs.
- 52. The Property Asset Renewal expenditure for City Hall and County Hall is £308,000 and includes fire safety and electrical works to ensure continuity of power supply. Slippage of £71,000 is shown and carried forward for priority one issues in 2017/18.
- 53. A number of vehicles that have reached the end of their useful life for Facilities Management and Social Services were replaced as part of the £250,000 annual capital budget for outright purchase.

#### Venues and Cultural Services

54. The property asset renewal allocation of £485,000 is for St David's Hall, New Theatre and Cardiff Castle. Of this £350,000 is to refurbish escalators at St David's Hall following repeated mechanical breakdown and slippage of £159,000 is carried

forward to complete the scheme. Property Asset Renewal works of £130,000 at the Castle include health and safety lighting, boiler renewal, emergency lighting upgrades to meet fire regulations, CCTV and intercom upgrades to the main car park.

55. A budget of £623,000 was available in 2016/17 for priority works at St David's Hall and New Theatre prior to any alternative service delivery. Work on the roof of the New Theatre was completed in May requiring slippage of £115,000 to be recognised along with the unspent allocation of £306,000 for St David's Hall.

# Property and Asset Management

- 56. In accordance with the Council's Investment Property Strategy, the leasehold interest of a former veterinary site on Bute Street was purchased for £273,000 and a short-term letting is being sought. Options for further investment from the proceeds of sold investment property are being considered and will be reported in future monitoring reports.
- 57. The outturn for the Office Accommodation Rationalisation budget which supports the efficient use of administrative buildings is £939,000. This includes expenditure to relocate staff to County Hall from Global Link and other accommodation as well as a £400,000 payment in full and final settlement for any dilapidations liability in the lease assignment to Cardiff and Vale University Health Board. This liability has been met from capital receipts arising from office rationalisation projects.
- 58. Further building rationalisation priorities in the short term are implementation of a Children's Services accommodation strategy allowing the relocation of the Youth Offending Service from Penhill and also a project reviewing depots across the City.
- 59. The Community Asset Transfer budget provides up to £25,000 for improvement works to individual buildings taken on by third party organisations. Expenditure during the year was £48,000 with £44,000 slippage into the following year.
- 60. Property asset renewal expenditure is £231,000 and includes the final contractor payment for the rebuilding of Longcross farm following a fire, boiler replacement at Enterprise House, works to the heliport alarm systems and boiler as well as roof facia improvements to St Mellons Workshops.

# Education & Lifelong Learning

61. The 2016/17 programme for the Directorate is £47.587 million, with an initial variance identified of £14.873 million and therefore a total spend of £32.714 million. The variance relates to timing of costs expected in relation to a number of large schemes, most notably the new Eastern High School and three new primary schools. Further details of schemes within the Directorate are shown below.

# Planning and Development

- 62. The outturn position for expenditure on Schools Asset Renewal and Suitability works in 2016/17 is £7.951 million. The revised budget allocation for the financial year is £5.848 million and therefore funding to the value of £2.103 million has been brought forward from the 2017/18 capital programme allocations.
- 63. The revised budget allocation of £5.848 million includes a combination of budget virements and new approvals totalling £1.545 million agreed by Cabinet to fund the

works required to Cantonian High and Willows High to ensure electrical compliance and safety during the year.

- 64. The variance of £2.103 million relates to a number of schemes exceeding their anticipated costs during the financial year. The most substantial variance relates to works carried out at Cantonian High following electrical safety issues at the school. This scheme overspent by £800,000 during the financial year as additional requirements were being added to the works requested following feedback from the contractor. Another large contributor to the variance was an overspend of £400,000 on the 21<sup>st</sup> Century Schools project to upgrade the sports barn at Willows High School. As all approved 21<sup>st</sup> Century Schools funding had been utilised for the scheme, the overspend was required to be funded from Asset Renewal. Further significant overspends were incurred in relation to Kitchen Improvement Works at Bryn Deri Primary and Ton Yr Ywen.
- 65. Following the difficulties identified in 2016/17 in controlling expenditure against Asset Renewal schemes the Education Directorate have set up an Asset Programme Management Board. The aim of this board is to improve governance and provide control over the approval of Asset Renewal Schemes, effective utilisation of limited budgets and control and challenge over the level of expenditure incurred.
- 66. Flying Start scheme expenditure was £553,000, the majority of which related to the modular accommodation build at St Cadoc's Primary school. Expenditure on this scheme totalled £427,000, with a variance of £115,000 as follows; slippage of £64,000 and underspend of £51,000. Eight smaller flying start schemes were completed during the year at a cost of £126,000.
- 67. A budget of £2.0 million was approved within the 2016/17 Capital Programme for improvement works to comply with disabled accessibility requirements at Whitchurch High School. In year expenditure amounted to £1.025 million leaving slippage of £975,000 against this budget for 2017/18.

# Schools Organisation Planning (SOP)

- 68. Outturn expenditure on 21<sup>st</sup> Century Schools Projects and former SOP projects in 2016/17 totalled £22.015 million across a range of projects. This is lower than anticipated with delays to a number of schemes leading to net slippage of £15.022 million into later years of the capital programme. This is combined with net underspends against completed projects of £1.104 million to give a variance of expenditure to budget of £16.126 million for the financial year.
- 69. The largest project, with expenditure during 2016/17 of £13.744 million, is the new Eastern High School which is expected to be complete in December 2017. Delays in beginning work on site has led to significant slippage in profile of expenditure for 2016/17 of £8.454 million.
- 70. In addition to Eastern High a number of other projects were delayed in 2016/17 and have contributed to the large value of slippage into later years of the Capital Programme. Works at Howardian Primary, Ysgol Glan Morfa and Ysgol Hamadryad encountered a number of delays due to planning requirements and tender evaluation, resulting in combined slippage of £7.297 million from 2016/17.
- 71. Other projects with significant expenditure in 2016/17 include Adamsdown Primary extension (£2.092 million), Ysgol Y Wern extension (£1.347 million), Cantonian High super block installation (£1.0 million), Fitzalan High new science demountable block

(£1.034 million) and the demolition of Glyn Derw High School as part of the Cardiff West Community High project (£884,000).

72. The SOP Earmarked revenue reserve balance at 31 March 2017 is £6.415 million (£8.123 million at 31 March 2016) with a net drawdown from the reserve in 2016/17 of £1.708 million. The forecast SOP reserve balance over the life of the programme and repayment period is used as a measure of affordability. It was previously agreed at Investment Review Board that the balance on the future profile of the reserve should not fall below a threshold of £1.5 million.

#### **Resources**

73. The 2016/17 programme for the Directorate was £2.830 million, with a variance identified of £1.795 million in relation to projects to improve business process. Details of schemes within the Directorate are shown below.

#### Technology

- 74. The main priority for the Modernising IT to Improve Business Processes budget is to support key projects in the Organisational Development Programme and the digitisation of business services utilising modern technology. Expenditure is £670,000 from a budget of £2.446 million resulting in slippage of £1.776 million into 2017/18. Expenditure included purchase of equipment to support flexible mobile working to facilitate the release of the Global Link building and also expenditure on the further development of the SAP Corporate Resource Management System. Future expenditure includes the creation of several new eligible staff posts to accelerate delivery of digital services by creating technical capacity to build IT infrastructure.
- 75. Expenditure of £365,000 was incurred on ICT refresh projects to support resilience, capacity and capability.

#### Corporate

- 76. The Capital scheme contingency budget of £250,000 has been vired towards the costs of addressing emergency electrical compliance works required in high schools during the year.
- 77. Of the original £500,000 invest to save budget, £150,000 was required to be allocated for an Economic Development scheme towards fencing and infrastructure at Leckwith allotments.

#### Social Services

- 78. A total revised programme of £591,000 was made available in year with an outturn position of £333,000.
- 79. The refurbishment of Minehead Road Day Centre is due for completion in June with Grand Avenue Day Centre projected to begin October 2017 subject to a successful tender. Total spend across these projects stands at £290,000 for the year of which £185,000 has been secured via Intermediate Care Fund (ICF) grant funding.
- 80. Further ICF funding was made available for improvements to several sites across the authority late in the year. This was utilised to improve Market Road and Tremorfa sites to improve accessibility, security and functionality to improve respite services.

#### Housing Revenue Account

- 81. The revised HRA Capital Programme of £26.845 million reported a net slippage of £2.691 million based on the level of works that was to be undertaken.
- 82. The Outturn included £5.156 million spent on estate regeneration. Schemes undertaken include Trowbridge Mawr (£1.962 million) which delivered much needed improvements including new boundary walls, railings, gully and courtyard enhancements. Similar schemes were also delivered in Hodges Square (£724,000) and Trenchard Drive (£374,000). Further spend (£1.359 million) has been used on the garage and asset improvements scheme with future phases brought forward due to the speed of works.
- 83. Housing Development works continue on Edinburgh Court (£1.712 million) and the development of Thornhill Road (£654,000) into eight homes for the over 50's.
- 84. Other City wide improvements to dwellings include kitchen and bathroom replacements (£1.128 million), roof replacement schemes (£1.078 million), and continued works on the upgrading and remodelling of sheltered accommodation (£1.826 million) to make it fit for purpose and offer flexible, independent living.
- 85. HRA funded Disabled Facilities Services reported slippage of £71,000 due to contractor delays with a total spend of £2.429 million in 2016/17.
- 86. The Housing Partnership Programme continues to deliver design and planning for new build sites along with demolitions and other associated costs. Against a revised programme of £3.316 million £2.082 million has been slipped into 2017/18 with the Willowbrook site due to commence in June.
- 87. The HRA's contribution to community hubs of £2.095 million will provide benefits for tenants utilising the facilities at Llanedeyrn, Llandaff North and STAR Hubs.

#### Section 106 and other contributions

The table below shows the Section 106 and other contributions held at 31 March 2017 based on the area of expenditure. During the year, contributions are received in accordance with planning obligations or other agreements and then spent on capital or other schemes in line with those agreements. The amounts held below are proposed to be spent in future years, with the profile of expenditure to be updated at the next Cabinet monitoring report for 2017/18.

Service Area	Balance as at 31.3.2017
	£000
Traffic & Transportation	1,985
Parks & Sport	3,435
Neighbourhood Regeneration	907
Planning	309
Economic Development	1,613
Housing	2,756
Schools	568
Other	270
Total	11,843

This page is intentionally left blank

			PROGRA	MME						VARIANO	<u>CE</u>		
DIRECTORATE & SCHEME	2016-17 Programme	2015-16 Slippage	Budget revision	Virements	Changes & New Approvals	Total Programme 2016-17	Outturn	(Underspend)/ Overspend GF	Overspend Other	Invest to Save slippage/SOP 'reserve'	Slippage GCF	Slippage Other	Total Variance
	£000	£000	£000	£000	£000	£000	£000	£000	£000	£000	£000	£000	£000
CITY OPERATIONS													
Energy Projects and Sustainability													
Energy Retrofit of Buildings	0	0	0	0	21	21	21	0	0	0	0	0	0
Radyr Weir	0	0	0	0	348	348	348	0	0	0	0	0	-
Salix Energy Efficiency Loan Scheme (SEELS)	0	0	0	0	269	269	269	0	0	0	0	0	-
Heritage Energy Efficiency Retrofit Grant	0	38	(32)	0	0	6	6	0	0	0	0	0	-
Performer Grant Grant Matchfunding	0	17	3	0	0	20	20	0	0	0	0	0	•
Solar Power	0 0	0	0 (29)	0	(245) <b>393</b>	(245)	(245)	0 0	0	0	0	0	
Total Energy Projects and Sustainability	0	55	(29)	0	393	419	419	0	0	0	0	0	0
Regulatory													
Regionalising Regulatory Services	83	216	0	0	0	299	195	(104)	0	0	0	0	<u> </u>
Total Regulatory	83	216	0	0	0	299	195	(104)	0	0	0	0	(104)
Parks & Green Spaces													
Asset Renewal Buildings	86	0	0	0	0	86	86	0	0	0	0	0	0
Asset Renewal Parks Infrastructure	140	0	0	0	0	140	117	(13)	0	0	(10)	0	(23)
Play Equipment	90	0	0	0	0	90	38	0	0	0	(52)	0	(52)
Flood Risk Prevention	100	144	0	0	0	244	31	0	0	0	(213)	0	
Parc Cefn Onn	30	0	0	0	0	30	2	0	0	0	(28)	0	(28)
<b>T</b> <sup>3G</sup> Pitches - Sports Facilities Loan (WG)	0	0	0	0	432	432	432	0	0	0	0	0	0
3G Pitches - Grage Gardens UEFA	0	0	0	0	2	2	2	0	0	0	0	0	0
Water Play Park at Victoria Park	0	185	0	0	0	185	168	(17)	0	0	0	0	(17)
• Heath Park Tennis Courts	0	13	0	0	0	13	2	(11)	0	0	0	0	(11)
Note: The second state of	0	28	0	0	0	28	28	0	0	0	0	0	0
Bishops Palace & Llandaff Belltower	0	7	0	0	0	7	12	5	0	0	0	0	5
S106 schemes	1,324	705	(705)	0	0	1,324	595	36	0	0	0	(765)	
Total Parks & Green Spaces	1,770	1,082	(705)	0	434	2,581	1,513	0	0	0	(303)	(765)	(1,068)
Leisure													
Asset Renewal Buildings	0	0	0	0	0	0	0	0	0	0	0	0	0
Insole Court Conservation	0	643	0	0	(42)	601	601	0	0	0	0	0	0
Eastern Leisure Centre Refurbishment	1,500	610	0	0	0	2,110	2,286	176	0	0	0	0	176
Pentwyn Leisure Centre Accessibility (Dome)	0	165	0	(31)	0	134	134	0	0	0	0	0	0
Leisure Centres Alternative Service Delivery (Loan)	1,000	0	0	0	0	1,000	0	0	0	(1,000)	0	0	(1,000)
Leisure Centres Priority Works	0	531	0	0	0	531	258	0	0	0	(273)	0	<u> </u>
Total Leisure	2,500	1,949	0	(31)	(42)	4,376	3,279	176	0	(1,000)	(273)	0	(1,097)
Bereavement & Registration Services													
Improvements funded by Bereavement reserve	140	0	0	0	(54)	86	86	0	0	0	0	0	0
S106 schemes	20	0	0	0	0	20	20	0	0	0	0	0	0
Total Bereavement & Registration Services	160	0	0	0	(54)	106	106	0	0	0	0	0	0
Highway Maintenance													
Highway Reconstruction	750	0	0	0	0	750	3	0	0	0	(747)	0	(747)
Highway Resurfacing	1,350	86	0	637	100	2,173	2,173	0	0	0	(/+/)	0	
Footpath Resurfacing	595	428	0	(535)	0	488	488	0	0	0	0	0	-
Bridges & Structures	500	259	0	(333)	0	759	429	0	0	0	(330)	0	-
Street Lighting Column Replacement	270	93	0	(102)	0	261	173	0	0	0	(88)	0	
Street Lighting Energy Use Reduction (Invest to Save)	0	259	0	(10)	172	431	431	0	0	0	0	0	0
LED Lighting on Principal Roads (Invest to Save)	0	1,984	0	0	0	1,984	1,252	0	0	(732)	0	0	•
Greener Grangetown	1,687	1,389	(851)	0	0	2,225	450	0	0	0	(151)	(1,624)	
Rhiwbina Flood Defence scheme	0	36		0	0	36	15	0	0	0	(21)	(_,=_ /, /)	
Total Highway Maintenance	5,152	4,534	(851)	0	272	9,107	5,414	0	0	(732)	(1,337)	(1,624)	
<b>.</b> ,	· · ·	• -	. ,			•	•			. /			<u>,                                 </u>

DIRECTORATE & SCHEME	2016-17 Programme	2015-16 Slippage	Budget revision	Virements	Changes & New Approvals	Total Programme 2016-17	Outturn	(Underspend)/ Overspend GF	(Underspend)/ Overspend Other	Invest to Save slippage/SOP 'reserve'	Slippage GCF	Slippage Other	Total Variance
	£000	£000	£000	£000	£000	£000	£000	£000	£000	£000	£000	£000	£000
Traffic & Transportation													
Asset Renewal Transport & Traffic Management	670	4	0	0	32	706	706	0	0	0	0	0	0
Asset Renewal Telematics/Butetown Tunnel	860	0	0	0	150	1,010	670	0	0	0	(340)	0	(340)
Cycling Development Asset Renewal	400	0	0	0	0	400	362	0	0	0	(38)	0	(38)
Transport Grant Matchfunding	375	206	0	0	0	581	331	0	0	0	(250)	0	(250)
Local Transport Fund - Active Travel Mapping	0	0	0	0	21	21	21	0	0	0	0	0	0
Local Transport Fund - Western Corridor Active Travel	0	0	0	0	531	531	531	0	0	0	0	0	0
Local Transport Fund - Eastern Corridor Active Travel	0	0	0	0	292	292	292	0	0	0	0	0	0
Local Transport Fund - Newport Rd/Fitzalan Place	0	0	0	0		767	767	0	0	0	0	0	0
Local Transport Fund - A469 Corridor Cycle Route	0	0	0	0		89	89	0	0	0	0	0	0
Local Transport Fund - Cathedral Road	0	0	0	0		39	39	0	0	0	0	0	0
Metro Ph1 - A469/A470 Bus Corridor Improvements	1,523	1,713	(1,523)	0		2,144	2,144	0	0	0	0	0	0
Road Safety Grant - Highway Junction Improvements	1,525	1,713	(1,523)	0		325	325	0	0	0	0	0	0
Safe Routes in Communities	0	0	0	0		595	525	0	0	0	0	0	0
Moving Offences Enforcement	750	0	-	0			831	0	0	0	0	0	0
		0	0	-		831		-	-	0	-	0	•
Cardiff West Interchange	500	0	0	0		523	173	0	0	0	(350)	0	(350)
CCTV System Upgrade	340	0	0	0	-	340	3	0	0	0	(337)	0	(337)
Hostile Vehicle Mitigation Grant	0	0	0	0		500	500	0	0	0	0	0	0
S106 schemes	703	31	(31)	0		703	349	0	0	0	0	(354)	
Total Traffic & Transportation	6,121	1,954	(1,554)	0	3,876	10,397	8,728	0	0	0	(1,315)	(354)	(1,669)
Strategic Planning													
S106 schemes	133	93	(93)	0	0	133	22	0	0	0	0	(111)	(111)
Total Strategic Planning	133	93	(93)	0	0	133	22	0	0	0	0	(111)	
0 U													
Q Harbour Authority													
D Harbour Asset Renewal	350	0	0	0	(60)	290	290	0	0	0	0	0	0
N Total Harbour Authority	350	0	0	0		290	290	0	0	0	0	0	
N Total Harbour Authority													
TOTAL CITY OPERATIONS	16,269	9,883	(3,232)	(31)	4,819	27,708	19,966	72	0	(1,732)	(3,225)	(2,854)	(7,742)
COMMUNITIES, HOUSING & CUSTOMER SERVICES													
Citizen Hubs													
<u>Citizen Hubs</u> Hubs proposals - ongoing schemes	200	0											
		0		(200)	0	0	0	0	0	٥	0	0	0
STAR Hub STAR Hub - MALD Grant			0	(200)		0	0	0	0	0	0	0	
SLAR HUD - MALLI (-rant	1,450	171	0	213	100	1,934	1,934	0	0	0	0	0	0
	80	171 0	0 0	213 0	100 40	1,934 120	1,934 120	0 0	0 0		0 0		0 0
St Mellons Hub Phase 1	80 0	171 0 0	0 0 0	213 0 0	100 40 0	1,934 120 0	1,934 120 17	0 0 17	0 0 0	0	0 0 0	0	0 0 17
St Mellons Hub Phase 1 St Mellons Hub Phase 2	80 0 900	171 0 0 0	0 0 0 0	213 0 0 0	100 40 0 0	1,934 120 0 900	1,934 120 17 152	0 0 17 0	0 0 0 0	0	0 0 0 (748)	0	0 0 17 (748)
St Mellons Hub Phase 1 St Mellons Hub Phase 2 Llanishen Hub	80 0 900 490	171 0 0 0 0	0 0 0 0 0	213 0 0 0 0 0	100 40 0 0 0 0	1,934 120 0 900 490	1,934 120 17 152 54	0 0 17 0 0	0 0 0 0 0	0	0 0 (748) (436)	0	0 0 17 (748) (436)
St Mellons Hub Phase 1 St Mellons Hub Phase 2 Llanishen Hub Llandaff North & Gabalfa Hub	80 0 900 490 941	171 0 0 0 0 0	0 0 0 0 0	213 0 0 0 0 (180)	100 40 0 0 0 0 255	1,934 120 0 900 490 1,016	1,934 120 17 152 54 971	0 0 17 0 0 0	0 0 0 0 0	0	0 0 (748) (436) (45)	0	0 0 17 (748) (436) (45)
St Mellons Hub Phase 1 St Mellons Hub Phase 2 Llanishen Hub Llandaff North & Gabalfa Hub Llanedeyrn Hub	80 0 900 490 941 1,129	171 0 0 0 0	0 0 0 0 0 0	213 0 0 0 (180) 198	100 40 0 0 0 255 0	1,934 120 0 900 490 1,016 1,416	1,934 120 17 152 54 971 510	0 0 17 0 0 0 0	0 0 0 0 0	0	0 0 (748) (436)	0	0 0 17 (748) (436) (435) (906)
St Mellons Hub Phase 1 St Mellons Hub Phase 2 Llanishen Hub Llandaff North & Gabalfa Hub	80 0 900 490 941 1,129 90	171 0 0 0 0 0 89 0	0 0 0 0 0	213 0 0 0 (180) 198 0	100 40 0 0 255 0 0	1,934 120 0 900 490 1,016 1,416 90	1,934 120 17 152 54 971 510 80	0 0 17 0 0 0 0 (10)	0 0 0 0 0	0	0 0 (748) (436) (45) (906) 0	0	0 0 17 (748) (436) (436) (45) (906) (10)
St Mellons Hub Phase 1 St Mellons Hub Phase 2 Llanishen Hub Llandaff North & Gabalfa Hub Llanedeyrn Hub	80 0 900 490 941 1,129	171 0 0 0 0 0 89	0 0 0 0 0 0	213 0 0 0 (180) 198	100 40 0 0 0 255 0 0	1,934 120 0 900 490 1,016 1,416	1,934 120 17 152 54 971 510	0 0 17 0 0 0 0	0 0 0 0 0 0	0 0 0 0 0 0 0	0 0 (748) (436) (45) (906)	0	0 0 17 (748) (436) (436) (45) (906) (10)
St Mellons Hub Phase 1 St Mellons Hub Phase 2 Llanishen Hub Llandaff North & Gabalfa Hub Llanedeyrn Hub Fairwater Hub <b>Total Citizen Hubs</b>	80 0 900 490 941 1,129 90	171 0 0 0 0 0 89 0	0 0 0 0 0 0 0 0	213 0 0 0 (180) 198 0	100 40 0 0 255 0 0	1,934 120 0 900 490 1,016 1,416 90	1,934 120 17 152 54 971 510 80	0 0 17 0 0 0 0 (10)	0 0 0 0 0 0 0 0	0 0 0 0 0 0 0 0	0 0 (748) (436) (45) (906) 0	0 0 0 0 0 0 0 0	0 0 17 (748) (436) (436) (45) (906) (10)
St Mellons Hub Phase 1 St Mellons Hub Phase 2 Llanishen Hub Llandaff North & Gabalfa Hub Llanedeyrn Hub Fairwater Hub <b>Total Citizen Hubs</b> <u>Neighbourhood Regeneration</u>	80 0 900 490 941 1,129 90 <b>5,280</b>	171 0 0 0 0 0 89 0 <b>260</b>	0 0 0 0 0 0 0 0 0 0	213 0 0 0 (180) 198 0	100 40 0 0 255 0 0 0 395	1,934 120 0 900 490 1,016 1,416 90 <b>5,966</b>	1,934 120 17 152 54 971 510 80 <b>3,838</b>	0 0 17 0 0 0 0 (10)	0 0 0 0 0 0 0 0	0 0 0 0 0 0 0 0	0 0 (748) (436) (45) (906) 0 (2,135)	0 0 0 0 0 0 0 0	0 0 17 (748) (436) (45) (906) (10) (2,128)
St Mellons Hub Phase 1 St Mellons Hub Phase 2 Llanishen Hub Llandaff North & Gabalfa Hub Llanedeyrn Hub Fairwater Hub <b>Total Citizen Hubs</b> <u>Neighbourhood Regeneration</u> Neighbourhood Renewal schemes	80 0 900 490 941 1,129 90 <b>5,280</b>	171 0 0 0 0 0 89 0 <b>260</b> 390	0 0 0 0 0 0 0 0	213 0 0 0 (180) 198 0 <b>31</b>	100 40 0 0 255 0 0 0 395	1,934 120 0 900 490 1,016 1,416 90 <b>5,966</b>	1,934 120 17 152 54 971 510 80 <b>3,838</b>	0 0 17 0 0 0 0 (10) <b>7</b>	0 0 0 0 0 0 0 0 0 0 0 0	0 0 0 0 0 0 0 0 0 0 0	0 0 (748) (436) (45) (906) 0 (2,135) (261)	0 0 0 0 0 0 0 0 0 0 0	0 0 17 (748) (436) (45) (906) (10) (2,128)
St Mellons Hub Phase 1 St Mellons Hub Phase 2 Llanishen Hub Llandaff North & Gabalfa Hub Llanedeyrn Hub Fairwater Hub <b>Total Citizen Hubs</b> <u>Neighbourhood Regeneration</u> Neighbourhood Renewal schemes Local Shopping Centre Regeneration	80 0 900 490 941 1,129 90 <b>5,280</b> 595 442	171 0 0 0 0 89 0 <b>260</b> 390 (59)	0 0 0 0 0 0 0 0 0 0 0 0 0	213 0 0 0 (180) 198 0 <b>31</b> 0 0	100 40 0 0 255 0 0 0 395 0 200	1,934 120 0 900 490 1,016 1,416 90 <b>5,966</b> 985 583	1,934 120 17 152 54 971 510 80 <b>3,838</b> 724 369	0 0 17 0 0 0 0 (10) <b>7</b> 0 0 0	0 0 0 0 0 0 0 0 0 0 0	0 0 0 0 0 0 0 0 0	0 0 (748) (436) (45) (906) 0 (2,135) (261) (214)	0 0 0 0 0 0 0 0	0 0 17 (748) (436) (45) (906) (10) (2,128) (261) (214)
St Mellons Hub Phase 1 St Mellons Hub Phase 2 Llanishen Hub Llandaff North & Gabalfa Hub Llanedeyrn Hub Fairwater Hub <b>Total Citizen Hubs</b> <u>Neighbourhood Regeneration</u> Neighbourhood Renewal schemes Local Shopping Centre Regeneration Maelfa Centre Regeneration	80 0 900 490 941 1,129 90 <b>5,280</b> 595 442 100	171 0 0 0 0 89 0 <b>260</b> 390 (59) 341	0 0 0 0 0 0 0 0 0 0 0 0 0 0 0 0 0 0 0	213 0 0 0 (180) 198 0 31 0 0 0 0 0	100 40 0 0 255 0 0 0 395 0 395	1,934 120 0 900 490 1,016 1,416 90 <b>5,966</b> 985 583 441	1,934 120 17 152 54 971 510 80 <b>3,838</b> 724 369 533	0 0 17 0 0 0 0 (10) <b>7</b> 0 0 0 0	0 0 0 0 0 0 0 0 0 0 0 0 0 0 0 0	0 0 0 0 0 0 0 0 0 0 0 0 0 0 0 0 0 0	0 0 (748) (436) (45) (906) 0 (2,135) (261) (214) 92	0 0 0 0 0 0 0 0 0 0 0	0 0 17 (748) (436) (45) (906) (10) (2,128) (261) (214) 92
St Mellons Hub Phase 1 St Mellons Hub Phase 2 Llanishen Hub Llandaff North & Gabalfa Hub Llanedeyrn Hub Fairwater Hub <b>Total Citizen Hubs</b> <u>Neighbourhood Regeneration</u> Neighbourhood Renewal schemes Local Shopping Centre Regeneration	80 0 900 490 941 1,129 90 <b>5,280</b> 595 442	171 0 0 0 0 89 0 <b>260</b> 390 (59)	0 0 0 0 0 0 0 0 0 0 0 0 0	213 0 0 0 (180) 198 0 <b>31</b> 0 0	100 40 0 0 255 0 0 255 0 0 0 255 0 0 0 200 0 200 0 0	1,934 120 0 900 490 1,016 1,416 90 <b>5,966</b> 985 583	1,934 120 17 152 54 971 510 80 <b>3,838</b> 724 369	0 0 17 0 0 0 0 (10) <b>7</b> 0 0 0	0 0 0 0 0 0 0 0 0 0 0	0 0 0 0 0 0 0 0 0 0 0 0 0	0 0 (748) (436) (45) (906) 0 (2,135) (261) (214)	0 0 0 0 0 0 0 0 0	0 0 17 (748) (436) (45) (906) (10) (2,128) (261) (214) 92 (15)
St Mellons Hub Phase 1 St Mellons Hub Phase 2 Llanishen Hub Llandaff North & Gabalfa Hub Llanedeyrn Hub Fairwater Hub <b>Total Citizen Hubs</b> <u>Neighbourhood Regeneration</u> Neighbourhood Renewal schemes Local Shopping Centre Regeneration Maelfa Centre Regeneration Alleygating <b>Total Neighbourhood Regeneration</b>	80 0 900 490 941 1,129 90 <b>5,280</b> 595 442 100 155	171 0 0 0 0 89 0 <b>260</b> (59) 341 (21)	0 0 0 0 0 0 0 0 0 0 0 0 0 0 0 0 0 0 0	213 0 0 0 (180) 198 0 31 0 0 0 0 0 0 0	100 40 0 0 255 0 0 0 <b>395</b> 0 200 0 0 0 0	1,934 120 0 900 490 1,016 1,416 90 <b>5,966</b> 985 583 441 134	1,934 120 17 152 54 971 510 80 <b>3,838</b> 724 369 533 119	0 0 17 0 0 0 0 (10) 7 0 0 0 0 0	0 0 0 0 0 0 0 0 0 0 0 0 0 0 0 0 0 0 0	0 0 0 0 0 0 0 0 0 0 0 0 0 0 0 0 0 0 0	0 0 (748) (436) (45) (906) 0 (2,135) (261) (214) 92 (15)	0 0 0 0 0 0 0 0 0 0 0 0 0	0 0 17 (748) (436) (45) (906) (10) (2,128) (261) (214) 92 (15)
St Mellons Hub Phase 1 St Mellons Hub Phase 2 Llanishen Hub Llandaff North & Gabalfa Hub Llanedeyrn Hub Fairwater Hub <b>Total Citizen Hubs</b> <u>Neighbourhood Regeneration</u> Neighbourhood Renewal schemes Local Shopping Centre Regeneration Maelfa Centre Regeneration Alleygating <b>Total Neighbourhood Regeneration</b> Libraries	80 0 900 490 941 1,129 90 <b>5,280</b> 595 442 100 155 <b>1,292</b>	171 0 0 0 0 89 0 260 390 (59) 341 (21) 651	0 0 0 0 0 0 0 0 0 0 0 0 0 0 0 0 0 0 0	213 0 0 0 (180) 198 0 31 0 0 0 0 0 0 0 0	100 40 0 0 255 0 0 0 395 395 0 0 0 200 0 0 0 200	1,934 120 0 900 490 1,016 1,416 90 <b>5,966</b> 985 583 441 134 <b>2,143</b>	1,934 120 17 152 54 971 510 80 <b>3,838</b> 724 369 533 119 <b>1,745</b>	0 0 17 0 0 0 0 (10) 7 7 0 0 0 0 0 0 0 0 0	0 0 0 0 0 0 0 0 0 0 0 0 0 0 0 0 0 0 0	0 0 0 0 0 0 0 0 0 0 0 0 0 0 0 0 0 0 0	0 0 (748) (436) (45) (906) 0 (2,135) (261) (214) 92 (15) (398)	0 0 0 0 0 0 0 0 0 0 0 0 0 0 0 0 0 0 0	0 0 17 (748) (436) (45) (906) (10) (2,128) (261) (214) 92 (15) (398)
St Mellons Hub Phase 1 St Mellons Hub Phase 2 Llanishen Hub Llandaff North & Gabalfa Hub Llanedeyrn Hub Fairwater Hub <b>Total Citizen Hubs</b> <u>Neighbourhood Regeneration</u> Neighbourhood Renewal schemes Local Shopping Centre Regeneration Maelfa Centre Regeneration Alleygating <b>Total Neighbourhood Regeneration</b> <u>Libraries</u> Asset Renewal Buildings	80 0 900 490 941 1,129 90 <b>5,280</b> 595 442 100 155 <b>1,292</b> 33	171 0 0 0 0 89 0 260 390 (59) 341 (21) 651	0 0 0 0 0 0 0 0 0 0 0 0 0 0 0 0 0 0 0	213 0 0 0 (180) 198 0 31 0 0 0 0 0 0 0 0 0 0	100 40 0 0 255 0 0 0 395 395 0 0 0 200 0 0 0 0 0 0	1,934 120 0 900 490 1,016 1,416 90 <b>5,966</b> 985 583 441 134 <b>2,143</b>	1,934 120 17 54 971 510 80 <b>3,838</b> 724 369 533 119 <b>1,745</b>	0 0 17 0 0 0 0 (10) 7 7 0 0 0 0 0 0 0 0	0 0 0 0 0 0 0 0 0 0 0 0 0 0 0 0 0 0 0	0 0 0 0 0 0 0 0 0 0 0 0 0 0 0 0 0 0	0 0 (748) (436) (45) (906) 0 (2,135) (261) (214) 92 (15) (398)	0 0 0 0 0 0 0 0 0 0 0 0 0 0 0	0 0 17 (748) (436) (45) (906) (10) (2,128) (261) (214) 92 (15) (398)
St Mellons Hub Phase 1 St Mellons Hub Phase 2 Llanishen Hub Llandaff North & Gabalfa Hub Llanedeyrn Hub Fairwater Hub <b>Total Citizen Hubs</b> <u>Neighbourhood Regeneration</u> Neighbourhood Renewal schemes Local Shopping Centre Regeneration Maelfa Centre Regeneration Alleygating <b>Total Neighbourhood Regeneration</b> Libraries	80 0 900 490 941 1,129 90 <b>5,280</b> 595 442 100 155 <b>1,292</b>	171 0 0 0 0 89 0 260 390 (59) 341 (21) 651	0 0 0 0 0 0 0 0 0 0 0 0 0 0 0 0 0 0 0	213 0 0 0 (180) 198 0 <b>31</b> 0 0 0 0 0 0 0 0	100 40 0 0 255 0 0 0 395 0 395 0 200 0 0 0 0 0 0 0 0 0 0 0 0 0 0 0 0	1,934 120 0 900 490 1,016 1,416 90 <b>5,966</b> 985 583 441 134 <b>2,143</b>	1,934 120 17 152 54 971 510 80 <b>3,838</b> 724 369 533 119 <b>1,745</b>	0 0 17 0 0 0 0 (10) 7 7 0 0 0 0 0 0 0 0 0	0 0 0 0 0 0 0 0 0 0 0 0 0 0 0 0 0 0 0	0 0 0 0 0 0 0 0 0 0 0 0 0 0 0 0 0 0 0	0 0 (748) (436) (45) (906) 0 (2,135) (261) (214) 92 (15) (398)	0 0 0 0 0 0 0 0 0 0 0 0 0 0 0 0 0 0 0	0 0 17 (748) (436) (45) (906) (10) (2,128) (261) (214) 92 (15) (398) 0 0

#### Appendix 7

DIRECTORATE & SCHEME	2016-17 Programme	2015-16 Slippage	Budget revision	Virements	Changes & New Approvals	Total Programme 2016-17	Outturn	(Underspend)/ Overspend GF	Overspend Other	Invest to Save slippage/SOP 'reserve'	Slippage GCF	Other	Total Variance
Housing (General Fund)	£000	£000	£000	£000	£000	£000	£000	£000	£000	£000	£000	£000	£000
Disabled Facilities Service	4,970	(65)	0	0	0	4,905	4,300	0	0	0	(605)	0	(605)
	4,970	(65)	0	0			4,300		0	0	(603)		
Enable Adaptations Support for Independent Living	0	-	0	0	398	398		(25)	-	-	-	0	(25)
Assisted Living Technology	0	0	0	0	100	100	81	(19)	0	0	0	0	(19)
Step Down Accommodation	0	0	0	0	80	80	24	(56)	0	0	0	0	(56)
Estate Environmental Improvements	280	124	0	0	0	404	227	0	0	0	(177)	0	(177)
WG ARBED ECO Grant	0	0	0	0	177	177	177	0	0	0	0	0	0
Traveller Site Refurbishment	0	0	0	0	63	63	63	0	0	0	0	0	0
Total Housing	5,250	59	0	0	818	6,127	5,245	(100)	0	0	(782)	0	(882)
TOTAL Communities, Housing & Customer Services	11,855	976	0	31	1,407	14,269	10,861	(93)	0	0	(3,315)	0	(3,408)
ECONOMIC DEVELOPMENT		570				1,200	10,001	(30)			(0)0107		(0) 1007
Business & Investment													
Urban Broadband	0	0	0	0	191	191	191	0	0	0	0	0	0
Cardiff Capital Fund	0	0	0	0	76	76	76	0	0	0	0	0	0
Council/S4C Investment Fund	0	150	0	0	0	150	100	0	0	0	(50)	0	(50)
Cardiff Social Innovation fund	0	48	0	0	0	48	19	0	0	0	(29)	0	(29)
Total Business & Investment	0	198	0	0	267	465	386	0	0	0	(79)	0	(79)
City Development and Major Projects													
Dumballs Road Regeneration	0	0	0	0	0	0	12,075	0	0	12,075	0	0	12,075
Cardiff Enterprise Zone	0	163	0	0	0	163	163	0	0	0	0	0	0
ISV Waste Removal	600	0	0	41	0	641	641	0	0	0	0	0	0
USV Temporary Car Park	200	0	0	(41)	0	159	46	0	0	0	0	(113)	(113)
Central Square Integrated Transport Hub	500	0	0	0	0	500	0	0	0	0	(500)	0	(500)
Central Square Public Realm Detailed Design	2,000	0	0	0	0	2,000	1,097	0	0	0	(903)	0	(903)
D Leckwith Allotments	0	0	0	150	0	150	0	0	0	(150)	0	0	(150)
	294	250	(250)	0	0	294	0	0	0	0	0	(294)	(294)
Tennis Centre Ocean Way	88	0	0	0	0	88	0	0	0	0	0	(88)	(88)
Total City Development & Major Projects	3,682	413	(250)	150	0	3,995	14,022	0	0	11,925	(1,403)	(495)	10,027
Commonwell Commission													
Commercial Services											(0.47)		(0.17)
New HWRC Lamby Way	0	1,545	0	0	050	2,241	1,896	0	0	0	(345)	0	(345)
Waste Material Recycling Facility Upgrades	45	13	0	0	0	58	58	0	0	0	0	0	0
Recycling Bins 2015/16	0	0	0	0	(19)	(19)	(19)	0	0	0	0	0	0
Asset Renewal Buildings FM	308	0	0	0	0	308	308	0	0	0	0	0	0
Asset Renewal - Spare Non-Schools	171	0	0	(100)	0	71	0	0	0	0	(71)	0	(71)
Asset Renewal - Vehicle Replacement	250	0	0	0	0	250	254	0	0	0	4	0	4
Total Commercial Services	774	1,558	0	(100)	677	2,909	2,497	0	0	0	(412)	0	(412)
Venues & Cultural Facilities													
Asset Renewal Venues	485	0	0	0	0	485	326	0	0	0	(159)	0	(159)
New Theatre	0	295	0	0	0	295	180	0	0	0	(115)	0	(115)
St David's Hall	0	328	0	0	-	328	22	0	0	0	(306)	0	(306)
Total Venues & Cultural Facilities	485	623	0	0	_	1,108	528	0	0	0	(580)	0	
Property & Asset Management													
Office Accomodation Rationalisation	681	338	0	0	(80)	939	939	0	0	0	0	0	0
Investment Property Strategy	0	0	0	0	273	273	273	0	0	0	0	0	0
Community Asset Transfer	0	92	0	0	0	92	48	0	0	0	(44)	0	(44)
Asset Renewal Buildings	231	0	0	0	0	231	231	0	0	0	0	0	0
Total Property and Asset Management	912	430	0	0		1,535	1,491	0	0	0	(44)	0	(44)
	5,853	3,222	(250)	50	1,137	10,012	18,924	0	0	11,925	(2,518)	(495)	8,912
TOTAL ECONOMIC DEVELOPMENT	5,855	3,222	(250)	50	1,137	10,012	10,924	0	0	11,925	(2,518)	(495)	0,912

EDUCATION & LIFELONG LEARNING

#### Appendix 7

D	RECTORATE & SCHEME	2016-17 Programme £000	2015-16 Slippage £000	Budget revision £000	Virements £000	Changes & New Approvals	Total Programme 2016-17 £000	Outturn £000	(Underspend)/ Overspend GF £000	(Underspend)/ Overspend Other £000	Invest to Save slippage/SOP 'reserve' £000	Slippage GCF £000	Slippage . Other £000	Total Variance £000
		£000	£000	1000	£000	£000	£000	£000	£000	1000	£000	1000	£000	£000
Sc	hools - General													
Pl	anning & Development													
As	set Renewal Buildings	2,910	272	(50)	350	1,315	4,797	6,900	0	0	0	2,103	0	2,103
Su	itability and Sufficiency	1,000	171	0	(120)	0	1,051	1,051	0	0	0	0	0	0
Ea	rly Years - Flying Start	0	51	0	0	617	668	553	0	(51)	0	0	(64)	(115)
	hitchurch High School	2,000	0	0	0	-	2,000	1,025	0	0	0	(975)	0	(975)
То	otal Planning & Development	5,910	494	(50)	230	1,932	8,516	9,529	0	(51)	0	1,128	(64)	1,013
0	ther schemes													
	hools Challenge Cymru	0	35	0	0	49	84	49	0	(35)	0	0	0	(35)
	antonian SRB	0	0	0	120		346	43	128	(33)	0	0	0	128
	yn Deri Nursery Kitchen	410	0	0	0		500	647	128	0	0	0	0	147
	otal Other schemes	410	35	0	120		930	1,170	275	(35)	0	0	0	240
		410		Ū	120	303	530	1,170	2,5	(33)	Ū	Ū	Ŭ	240
То	otal Schools	6,320	529	(50)	350	2,297	9,446	10,699	275	(86)	0	1,128	(64)	1,253
Sc	hools Organisation Planning													
	Lst Century Schools	39,186	18,246	(19,291)	0	0	38,141	22,015	(1,104)	0	(12,895)	0	(2,127)	(16,126)
Тс	otal Schools Organisation Planning	39,186	18,246	(19,291)	0		38,141	22,015	(1,104)	0	(12,895)	0	(2,127)	(16,126)
т	DTAL EDUCATION & LIFELONG LEARNING	45,506	18,775	(19,341)	350	2,297	47,587	32,714	(829)	(86)	(12,895)	1,128	(2,191)	(14,873)
a	ESOURCES echnology													
IV	odernising IT to improve Business Processes	1,670	776	0	0		2,446	670	0	0	0	(1,776)	0	(1,776)
С С С С С	T Refresh otal Technology	400	(16)	0	0		384	365	0	0	0	(19)	0	(19)
$\bar{N}^{TO}$	otal Technology	2,070	760	0	0	0	2,830	1,035	0	0	0	(1,795)	0	(1,795)
<u>C</u>	prporate													
	ontingency	250	0	-	()		•	•	-	-	-	0	-	-
	set Renewal Building Contingency	0	0	0	0		0	0	0	0	0	0	0	0
	vest to Save annual allocation	500	0	0	(150)		0	0	0	0	0	0	0	0
То	otal Corporate	750	0	0	(400)	(350)	0	0	0	0	0	0	0	0
т	DTAL RESOURCES	2,820	760	0	(400)	(350)	2,830	1,035	0	0	0	(1,795)	0	(1,795)
<u>so</u>	DCIAL SERVICES													
	dult Services	140	0	0	0	105	225	200	0	0	0	(25)	0	(25)
	ay Centre Opportunities sset Renewal	140	0	0	0		325	290	0	0 0	0	(35)	0	(35)
	F Respite	16 0	0	0 0	0 0		16 250	16 27	0 0	(223)	0	0 0	0 0	0 (223)
	ntal Adult Services	0	0		0 0			333	0	(223)	0	(35)	0	(223)
, it				<b>U</b>						(223)		(33)		(230)
	nildrens Services nildrens Social Services Asset Renewal	0	0	0	0	0	0	0	0	0	0	0	0	0
т	DTAL SOCIAL SERVICES	0	0	0	0	435	591	333	0	(223)	0	(35)	0	(258)
			33.646	(22.022)	~	0.745	102.007	02.022	(050)	(200)	(2 702)	(0.735)	(5 5 40)	(10.120)
<u>T0</u>	DTAL GENERAL FUND	82,303	33,616	(22,823)	0	9,745	102,997	83,833	(850)	(309)	(2,702)	(9,725)	(5,540)	(19,126)
<u>P</u> I	JBLIC HOUSING (HRA)													
	pusing Development	2,500	0	0	0	0	2,500	2,374	37	0	0	(163)	0	(126)
	tate Regeneration and Stock Remodelling	2,750	0	0	0	1,720	4,470	5,156	745	0	0	(59)	0	686
	-													

4

DIRECTORATE & SCHEME	2016-17 Programme £000	2015-16 Slippage £000	Budget revision	Virements £000	Changes & New Approvals £000	Total Programme 2016-17 £000	Outturn £000	(Underspend)/ Overspend GF £000	(Underspend)/ Overspend Other £000	Invest to Save slippage/SOP 'reserve' £000	Slippage GCF £000	Slippage Other £000	Total Variance £000
· · · · · · · · · · · · · · · · · · ·		1000	LOOD						LOOD	LOOO		1000	
External and Internal improvements to buildings	13,150	C	0	250	(1,506)	11,894	10,749	554	0	0	(1,699)	0	(1,145)
Disabled Facilities Service	1,800	C	0	0	700	2,500	2,429	0	0	0	(71)	0	(71)
Housing Partnerships Project	2,400	C	0	0	916	3,316	1,281	47	0	0	(2,082)	0	(2,035)
Hubs	2,055	C	0	0	40	2,095	2,095	0	0	0	0	0	0
Modernising IT to improve Business Processes	250	C	0	(250)	70	70	70	0	0	0	0	0	0
TOTAL PUBLIC HOUSING	24,905	C	0	0	1,940	26,845	24,154	1,383	0	0	(4,074)	0	(2,691)
TOTAL	107,208	33,616	(22,823)	0	11,685	129,842	107,987	533	(309)	(2,702)	(13,837)	(5,540)	(21,855)

5

This page is intentionally left blank

# CARDIFF COUNCIL CYNGOR CAERDYDD



# CABINET MEETING: 6 JULY 2017

# 2016-17 QUARTER 4 PERFORMANCE REPORT

# **REPORT OF CORPORATE DIRECTOR RESOURCES**

# AGENDA ITEM: 9

# PORTFOLIO: FINANCE, MODERNISATION AND PERFORMANCE (COUNCILLOR CHRIS WEAVER)

#### Reason for this Report

- 1. To present the City of Cardiff Council's Performance Report for Quarter 4 of the 2016-17 financial year, providing Cabinet with an opportunity to review full year performance.
- 2. The report on the 2016-17 performance of the measures in the Corporate Plan is attached at **Appendix A**.
- 3. The Performance Report for Quarter 4 2016-17 is attached at **Appendix B**.

#### Background

4. The Performance Management Framework includes the production of quarterly performance reports designed to provide an overview of directorate performance. Effective scrutiny of performance is an important component of the Framework as it provides the opportunity to challenge performance levels, and helps the Council reprioritise efforts to deliver the Council's priorities and targets.

#### Performance Overview

5. This report provides a summary of the progress and challenges faced by each directorate, in key performance areas during 2016-17.

#### Quarter 4 Performance Report Structure

- 6. Attached at Appendix A is a report on the 2016-17 performance of the measures included in the 2016-18 Corporate Plan.
- 7. Attached at Appendix B is the Performance Report for Quarter 4 2016-17.

- 8. The report includes a Council Overview Scorecard, which gives an at-aglance picture of the health and effectiveness of the organisation. The Scorecard covers four key areas:
  - Financial
  - Customer
  - Internal Processes
  - Learning & Growth
- 9. The report includes directorate scorecards that:
  - Show performance and describe progress against the Corporate Plan priorities and Improvement Actions.
  - Show performance against the commitments and actions in the Corporate Plan
  - Provide commentary on the directorate's achievements, challenges and mitigating actions.

## Summary of 2016-17 Performance

Corporate Plan 2016-18

- 10. The Corporate Plan included 75 performance measures that supported the delivery of the Corporate Plan priorities and Improvement Objectives.
- 11. Appendix A provides a report on the performance of these measures at the end of 2016-17. Information on the 2016-17 targets and the performance in 2015-16 is also provided, to allow a means of comparing current performance.
- 12. For some measures in the report, data may not yet be available. Here is a summary of what data may be missing and for what reason:
  - 2016-17 result This may not yet be available
  - 2016-17 target The measure may be new for this year and so the 2016-17 result will be used to create an accurate baseline
  - 2015-16 result The measure may be new for this year and so no result was produced for last year.

	Green	Amber	Red	Not available	No comparison	Total
No. of measures	30	14	17	10	4	75
% of all measures	40%	19%	23%	13%	5%	100%
% of results available	49%	23%	28%			

13. Comparison of 2016-17 performance against 2016-17 targets.

14. Comparison of 2016-17 performance against 2015-16 performance.

	Improved	Deteriorated	No change	Not available	No comparison	Total
No. of measures	27	19	1	10	18	75
% of all measures	36%	26%	1%	13%	24%	100%
% of results available	58%	40%	2%			

# National Strategic Indicators / Public Accountability Measures (NSIs / PAMs)

- 15. Of the performance measures collected and monitored by the Council, 28 are national measures. These measures are referred to as either a National Strategic Indicator (NSI) or a Public Accountability Measure (PAM). All Local Authorities (LA) in Wales are required to collect and report on these measures on an annual basis, in line with detailed and specific guidance provided by the Local Government Data Unit, Wales (referred to as the Data Unit).
- 16. Each LA was required to submit their 2016-17 results to the Data Unit in May 2017 so the results can be validated. Once this validation has been completed, usually towards the end of August, the Data Unit send each LA their validated results.
- 17. In September 2017, the Data Unit will publish the Local Government Performance Bulletin for 2016-17, which contains information on a range of Local Authority services, using data to highlight the overall level and range of performance across the 22 Wales LAs. This Bulletin contains comparisons of results for all LAs on a range of, but not all, national measures. Until the release of the Bulletin in September all national indicator results are embargoed.
- 18. Therefore, the summary provided below is indicative as it is based on the provisional results of the NSI / PAM results. These results are not validated and may change.

	Met target	Not met target	Total*
Number of measures	14	12	26
% of all measures	54%	46%	100%

19. 2016-17 performance against 2016-17 targets.

\* The results for 2 further measures, in addition to the 26 stated above, are not yet available.

20. 2016-17 performance against 2015-16 performance

	Improved	Deteriorated	No change	No comparison
Number of measures	12	12	2	26
% of all measures	46%	46%	8%	100%

### 21. 2016-17 performance against 2015-16 performance, by directorate.

Directorate	Improved	Maintained	Declined	Total
City Operations [inc. SRS]	2 (22%)	0 (0)	7 (78%)	9 (100%)
Communities,				
Housing &	2 (100%)	0 (0%)	0 (0%)	2 (100%)
Customer Services				
Economic	2 Doc	vulto pot vot ovo	vilabla	2 (400%)
Development*	2 Res	sults not yet ava		2 (100%)
Education	7 (67%)	2 (18%)	2 (18%)	11 (100%)
Resources	0 (0%)	0 (0%)	1 (100%)	1 (100%)
Social Services	1 (33%)	0 (0%)	2 (67%)	3 (100%)

#### **Overview of key performance areas – Council Overview Scorecard**

Sickness Absence

- 22. The Sickness Absence Outturn for 2016-17 is 10.77 days lost per FTE; this is 1.21 days lost per FTE higher than the "all time" low result in 2015-16.
- 23. Additional scrutiny and focus has come on the areas of the Council that saw a significant increase in sickness absence between quarters 1 and 3.
- 24. Additional reporting and analysis has taken place to ensure that at all levels of management have a clear and shared understanding of sickness absence across the Council. This has informed efforts to understand and reduce sickness absence, with many different actions being taken across the Council to provide the best possible support to staff to help them avoid the need for a period of absence from work, or to return to work as soon as they are able.

Customer Insight

25. Satisfaction levels remain very high across Library and Hub services (100% in Q4), calls to C2C (98% in English and 100% in Welsh) and calls to Repair Reporting Line (98% in Q4).

Online applications / requests

26. These remain high for Parking Permit applications (75.6%) and requests for caddies and extra bags (76%).

## **Overview of key performance areas – City Operations**

City Development Planning

27. There has been significant success in terms of developing a strong growth momentum – this is crucial to the long term prosperity and welfare of Cardiff. A range of major strategic mixed use schemes have been worked up and consented, including Plas Dwr (6,000 homes, £2.5bn GDV), Junction 33, and St Edeyrns (now on site). The KPI for major planning applications determined during the year achieved 58.33% against the target of 25%, significantly improving on the result of the previous year which was 12%.

#### Integrated Street Improvements

28. The Highways Asset funding and Cycling Capital programme for 2017-18 have seen improvement over previous years. Major improvements are being implemented using a 'one council' approach, including early engagement with stakeholders, common master-planning, to bring together information is held for like assets (public realm, streets, parks etc). The KPI measuring principal (A) roads, non-principal/classified (B) roads and non-principal/classified (C) roads that are in overall poor condition achieved 6.07% in 2016-17 against the target of <7%.</p>

Transport Policy & Strategy

29. Following consultation this was approved by Cabinet in October 2016. The Engagement questionnaire was published in December 2016 and the period for public / stakeholder feedback was extended to 24<sup>th</sup> March 2017. Cycle Strategy - The Integrated Cycle and Walking Network Map (INM) consultation was launched on 3/1/17 and closed on 28/3/17. Cabinet approved the launch of the consultation on the Cycling Strategy, which started on 1/2/17 and closed on the 28/3/17. A major improvement programme is planned to kick off in 2017/18 to potentially deliver a best practice cycling and walking network. The KPI measuring the mode of travel to work by sustainable transport achieved 44.9% in 2016-17 against target of 44.6%, improving on the result for 2015-16 (43.9%).

Neighbourhood Services

30. During the past year the enforcement team has become part of a new delivery model for neighbourhood services and as such a number of improvements have been made to processes to streamline operations and more accurately and proactively report fly-tipping incidents, and clear within stipulated timescales, this together with the recruitment of new staff has increased the teams capacity to meet and exceed set targets (90%), the relevant KPI result this year was 98.35% compared to 97.91% the previous year. The KPI for high standard of street cleanliness also exceeded target of 90%, achieving a result of 90.46% during 2016-17.

### Staff Engagement

31. Significant improvement was achieved in the Employee Survey for 2017 with all red outcomes from previous survey mitigated to amber, particularly across operational functions of the directorate. An action plan has been developed and will be taken forward in conjunction with planned engagement sessions, the introduction of operational balanced scorecards and team plans to improve employee engagement matters further.

Visits to Sports and Leisure Centres

- 32. The decrease in physical activity participation figures has been largely attributed to a fall in visitors to leisure centres. A number of factors have impacted on the reported figures including:
  - The procurement process to secure an external leisure operator
  - Lack of investment in facilities and replacement gym equipment, leading to a gradual decrease in attendance.
  - Increased competition with private companies opening new gyms.
  - Delay in re-opening the redeveloped Eastern Leisure Centre and brand new STAR Hub.
  - Membership cancellations from customers that did not wish for their data to be transferred to a new operator.
  - Initial issues with recording attendance.
- 33. The 2016-17 result is 7277 visits per 1,000 of population, which is worse than the 2016-17 target (8855) and the 2015-16 result (8028). To give this context, the actual figure used for the number of visits to local authority sport and leisure centres in 2016-17 is 2,599,355, compared to 2,844,378 in 2015-16, a fall of nearly 9%.
- 34. To mitigate this, the Leisure Services Client Team are working closely with GLL to ensure a consistent approach and to ensure that future reporting is accurate. A combination of the above factors resulted in a significant drop in the numbers recorded. Figures for February and March 2017 have demonstrated an improvement in the data capture. There will be significant investment in leisure facilities in terms of improving the assets and equipment in the next few years, which will contribute to improving attendances and physical activity levels.

Shared Regulatory Services

- 35. The percentage of private sector dwellings that had been vacant for more than 6 months at 1 April which were returned to occupation during the year through direct action by the local authority the result for 2016-17 for this KPI is 0.76% against target of 6.60%.
- 36. The creation of the Shared Regulatory Service (SRS) caused an unintended hiatus in this area of work. Reports to the Scrutiny Committee have explained the reasons behind this break in service delivery and confirmed consequently that the SRS has committed an additional resource dedicated to the work of bringing empty properties back into beneficial use.

Following a recruitment process a new officer has been appointed and this will allow a resumption of proactive work by the SRS in 2017-18 and will augment the work undertaken within Cardiff Council through the running of the Houses into Homes loan scheme to improve progress against the indicator.

# Overview of key performance areas – Communities, Housing and Customer Services

Supporting people to be job ready

- 37. The Into Work team has worked closely with other partners throughout the year to help over 40,000 clients in 13 locations throughout the city in 'drop in' job clubs. As well as working with over 100 employers to secure guaranteed interviews for clients and to support local and central jobs fairs run by the team.
- 38. In the Academic year 2015-16, Adult Community Learning achieved a success rate of 93% against a target of 88%.
- 39. Through the Cardiff Communities First, Communities for Work and Cardiff Lift Programme, a total of 550 job outcomes were achieved.

Visitors to Libraries and Hubs

40. Our Libraries and Hubs received over 3.2 million people visits in the year and this reflects the hugely successful Community Hubs programme and the range of activities that take place across the city. This is an extra 200,000 visits on the previous year and is the highest footfall per head of the local population in Wales, as well as achieving the best cost per visit ratio in Wales.

#### Welfare Reform

- 41. Money Advice Team successfully supported clients to claim £11,995,475 additional weekly benefit. Despite the backdrop of Welfare Reform changes, evictions from Council properties reduced from 58 evictions in 2015-16 to 38 evictions in 2016-17.
- 42. 63,994 repairs were completed during the year, 92% of these were carried out by our internal workforce.

#### Housing

- 43. Vacant properties At the end of March 2017 the number of vacant properties was 0.99%. This is the lowest year-end position for 5 years and the excellent performance is a result of a range of initiatives including the quick turnaround process and improved contractor performance.
- 44. Through the Cardiff Living programme, work has started on both Braunton / Clevedon and Willowbrook West. In all, five Phase 1 sites have been granted planning permission with a timetable for the other five agreed.

45. Supporting People recommissioned Generic Floating Support Services, resulting in a financial saving of £900,000 for 2017-18. This money is being reinvested in a range of initiatives to support and prevent homelessness Supporting People projects supported over 6,000 people during 2016-17.

### **Preventative Services**

- 46. Preventative Services has seen huge progress this year, including a 25% increase in the number of people being dealt with at First Point of Contact (FPOC) between Q1 and Q4. Over the year, the Independent Living Service completed 3,275 visits identifying 1,969 alternative solutions for clients, which included £4.3 million in extra income. 88% of clients felt the service improved their quality of life.
- 47. The net impact of the Preventative Services agenda has resulted in a plateau of older people receiving care in Cardiff. The number of people receiving either domiciliary care or direct payments is at the same level as it was 3 years ago, despite a significant increase in the over 65 population in Cardiff.

Cardiff Council Website - SOCITM - Better Connected 16-17

48. Cardiff.gov.uk/caerdydd.gov.uk has successfully maintained our 3 star rating SOCITM rating, missing out on achieving an overall 4 star rating by a single point. The website was commended for our responsive site and received the maximum 4 stars for its accessibility.

## **Overview of key performance areas – Economic Development**

#### Employment

49. The number of jobs created or safeguarded through Council support during the year in 1250, compared to an annual target of 500.

Land development and regeneration

- 50. The quantity of Grade A office space committed for development in the year was 317,732 sq. ft., compared to a year-end target of 150,000.
- 51. Work to deliver 300,000 sq. ft. of office space in a Cardiff Enterprise Zone by March 2018 is on target.

Bulky Waste

52. The new bulky recycling collection service (implemented at the end of November 2016) is receiving a significant volume of requests for the service. The impact on tonnage is yet to be calculated, though it is envisaged that this will have a positive impact on recycling tonnages.

	Oct-16	Nov-16	Dec-16	Jan-17
Requests	1,184	1,071	1,495	1,888
		0	+424 (Nov 16)	+817 (Nov 16)

New Lamby Way HWRC

53. Teams have been working to deliver the new HWRC at Lamby Way – this is scheduled to open in early 2017-18. Contractors are now finalising the site in preparation for a soft opening, with a view to announce formal opening in the near future.

Overall Recycling Performance

54. The unaudited position places the authority at 58-59%, which would meet the statutory target and be in line with last year's performance (58.17%). The recycling performance of kerbside household waste has improved by 6% in line with expectations following the 'Black into the Green' campaign. However, challenges in international markets of wood and glass created a net impact. The growth of commercial waste has exceeded net income targets and continues to positively grow, one impact of this though is the choice commercial customers have to recycle, therefore performance on this work stream is low. The strategy for the HWRC's has been delayed due to contract issues and performance in the HWRC for recycling is below target. These need addressing to meet the 64% target by 2019-20.

Commercial Services – Corporate Landlord

- 55. A Corporate Landlord Programme has been established with the objective of bringing together the management of all the property within the Council into a single entity to create a compliant, uniform, cost effective, and cost efficient service. Programme work-streams include strengthening of health and safety compliance across all non-domestic assets, the non-domestic building services framework and corporate landlord systems architecture. Significant progress has been made to date including:
  - Undertaking a review of all statutory obligations compliance across the Council's wider non domestic building estate (including schools);
  - Creating a database of all the Council's non-domestic building assets. This has been populated to identify gaps across the statutory obligations spectrum;
  - Procuring a statutory obligations compliance management system, RAMIS. Details of the Council's non-domestic building estate have been added into the system and staff are being trained regarding its use;
  - Identifying gaps in respect of statutory obligations compliance. Any remedial works identified will be programmed on a priority basis;

• Commissioning an independent strategic review of the Council's statutory obligations and related health and safety issues, in respect of its property portfolio.

### **Overview of key performance areas – Education and Lifelong Learning**

- 56. Cardiff has seen an acceleration in performance of its schools across all phases of education. Cardiff is now performing above the national averages in a wide range of national performance indicators.
- 57. The leadership in Cardiff schools is strengthening. New leadership in some schools has resulted in a better quality of learning and teaching, raised expectations and delivered improvements in standards. The number of schools requiring red level of support decreased from 10 in January 2016 to 6 in January 2017. There has been a decrease in the number of Governor vacancies, from 8.78% in 2014-15 to 8.13% in 2015-16.
- 58. With regard to the School Organisation programme, the planning of the Band B investment programme is underway. New primary buildings have been opened at Adamsdown, Ysgol Y Wern and Coed Glas Primary schools. The new Eastern High School is set to open in the Autumn term and Cardiff West Community High School will open in the following year.
- 59. A pilot scheme to implement Co-ordinated admissions with the Faith / Foundation Sector will operate for 2018-19 Admissions to High Schools.
- 60. There continues to be a strong emphasis and shared commitment to developing the capacity of schools to lead and support their own improvement through the Central South Wales Challenge. Arrangements have been put in place to continue financial support to the three remaining School Challenge Cymru Schools, since the cessation of WG funding. Significant progress has been made since September 2016 to engage a wide range of partners in shaping the Cardiff Commitment to youth engagement and progression:
  - On 7<sup>th</sup> December 2016, the Council hosted an event in City Hall that welcomed over 70 individuals from the private, public and voluntary sectors, Careers Wales, Job Centre Plus, Welsh Government and Schools to share ideas and opportunities.
  - Over 40 employers attended a follow up event on 14<sup>th</sup> February 2017 in Central Square and more recently employers joined a workshop at Atradius, Cardiff Bay to focus priorities for action.
  - Cardiff and Vale College have collected input from employers at three employer advisory boards, in Catering & Hospitality, Construction and the Creative Industries and completed a student survey.
  - Without exception, all parties engaged in all sessions, agreed with the aims of the Cardiff Commitment and were supportive of plans to establish a citywide partnership to deliver improved outcomes for young people.

## NEET

61. The year 11 NEET figure for 2016 is 3% (100 pupils), a reduction of 52 pupils (1.5 percentage points) from 2015. However, this area continues to be a challenge when compared to other Wales Local Authorities, with Cardiff ranked 21 out of 22 and worse than the Welsh average of 2%.

	20	15	2016		Variance			
	All Wales	Cardiff	All Wales	Cardiff	All Wales	Cardiff		
Year 11	2.8% 4.5%		2%	3%	-0.8% -1.5%			
Year 13	3.76%	2.96%	3.11%	3.1%	-0.65% +0.14%			

Source: Careers Wales destination survey 2015 and 2016 – verified by Welsh Government

- 62. All local authorities in Wales have similar processes to Cardiff in terms of follow up of pupils together with improved relationships between and with both schools and Careers Wales. In Cardiff the cohort is larger and more diverse than every other Welsh LA, which is often where our challenge lies.
- 63. Resources are being targeted to pupils identified as vulnerable and work is happening to engage with these youngsters earlier and with more bespoke provision e.g. Junior Apprenticeships Scheme with CAVC targeting Year 10 & 11 pupils.

Increasing Needs in Cardiff – reducing the reliance on out of county placements.

- 64. By the end of 2016-17 the number of Out of County Placements for pupils with SEN increased by 5% (from 193 to 204 pupils). In 2017-2018, these existing placements will cost £5.032m compared to an available budget of £4.839m. Any new placements will add to the existing budget overspend position.
- 65. In 2016-17 a project group has been established with officers from Education, Children's Services and Organisational Development. A complete analysis of out of county education placements in 2016-17 has been completed and has identified a high reliance on out of county places for some groups, particularly behaviour emotional social difficulties (BESD) and autism spectrum disorders (ASD). This reflects a shortfall in Cardiff maintained specialist provision for these groups.
- 66. The prioritisation exercise for SOP Band B is underway and includes an analysis of sufficiency and suitability of current specialist provision in Cardiff.
- 67. BESD provision funded through the independent sector is being evaluated with a view to commissioning the most cost effective options, and providing more secure routes into post-16 education employment and training opportunities for this group of learners.

68. The cost of places funded through the Vale of Glamorgan are being reviewed in partnership with the school and local authority.

### Overview of key performance areas – Governance and Legal Services

- 69. To date 21 complaints in relation to alleged breaches of the Welsh Language Standards have been received. However, three investigations have been discontinued, in four investigations the WLC found that the Standards had been breached, decisions notices are awaited in ten cases and a 'provisional breach' decision has been made in four further cases.
- 70. The city-wide Bilingual Cardiff Strategy has been agreed by full Council.
- 71. External legal budgets from across the Council have been centralised into Legal Services.

#### Overview of key performance areas – Resources

Revenue collection

- 72. Council Tax The % of Council Tax due, which was received by the authority during the year was 97.52%. This exceeds the result from 2015-16 (97.28%).
- 73. Non-Domestic Rates The % of NNDR collected (net of refunds) during 2016-17 was 96.45%. This exceeds the result from 2015-16 (96.08%).

#### Overview of key performance areas – Social Services

#### Staff vacancies

- 74. The percentage of social worker vacancies in Children's Services has increased slightly during the year to 23.5% (from 22.2% in 2015-16). Vacancy rates have not reduced due to internal promotions and transfers there are some good examples of staff achieving promotional appointments, thereby supporting career development and staff retention. A significant drive by Operational Managers to accelerate further recruitment resulted in 6 successful appointments being made from 10 applications for Principal Social Worker posts in Quarter 4 and 17 applications for Social Worker posts that are currently being shortlisted. The message from this recruitment drive is that Cardiff Children's Services is being recognised as a good employer for social workers.
- 75. As a result of work to improve recruitment and retention, a more stable workforce across the service is emerging and, except where essential maternity cover is required, there is less reliability on agency staff. In Adult Services recruitment to social worker posts is emerging as a significant challenge, particularly in attracting experienced practitioners.

## Children

- 76. Children supported to remain living within their family 55.5% (898) of the 1,619 children with a Care and Support Plan at 31st March 2017 were being supported to live at home (i.e. were not being looked after).
- 77. Looked after children 64% of looked after children in regulated placements were placed in Cardiff at 31<sup>st</sup> March 2017 an increase from 62% at 31<sup>st</sup> December 2016. This means that a smaller proportion of looked after children have been placed out of area in the context of an overall increase in the looked after children population from 644 at 31st March 2016 to 721 at 31st March 2017. This reflects the Directorate's determination to reduce out of area placements. There has also been an increase in the number of looked after children who are placed with relatives, as opposed to being placed in public care (i.e. non-relative foster care or residential placements) the number of children placed with relatives or being looked after under Placement with Parents regulations rose from 112 at 31<sup>st</sup> March 2016 to 134 at 31<sup>st</sup> March 2017. 11.5% (113) of the 982 children who have been looked after during the year have returned home.
- 78. Looked After Children Traineeship Scheme received 56 referrals during the year with 48 young people becoming engaged. Of the 48, 31 have started in a Traineeship Placement and 7 young people were offered and accepted an Apprenticeship. Currently there are a total of 8 Apprentices as one became an apprentice during the previous financial year. The Directorate is currently exploring the possibility of creating opportunities within the service to support and further develop the scheme.

#### Adults

Delayed Transfers of Care (Information also provided by Communities, Housing and Customer Services)

- 79. The Regional Partnership Board continues to implement the Home First agenda to improve both the number of delayed transfers of care and the flow of citizens across services. Recruitment continues, to secure the appointment of further Social Work Assistant roles, and enable Social Workers to focus on more complex cases.
- 80. The numbers show a continued improvement in this area. A mid-year change to the way we are required to record performance has brought some uncertainty, but we can get a clear picture of the situation by looking at the underlying numbers of people being delayed, which shows things are going in the right direction. The Integrated Health and Social Care Partnership reported during Quarter 4:
  - All adults In February 2017, 46 adults were delayed being discharged from hospital, compared to 70 in January 2017. This was a significant improvement from February 2016, when there were 105 people delayed.

- Adults aged over 75 In February 2017, 26 adults aged over 75 were delayed being discharged from hospital, compared to 40 people in January 2017. This was a significant improvement from February 2016, when there were 70 people delayed (aged over 75).
- 81. The Integrated Health and Social Care Partnership reported during Quarter 4 that domiciliary care capacity appears to be more settled with packages being sourced without extended delays.
- 82. Adult Social Services now has a Bridging Team working alongside the Community Resource Teams (CRTs) which is helping to expedite discharges from Hospital and CRT and is also providing community support to avoid admissions.
- 83. Preventative Services have worked with Adult Social Services and Health colleagues throughout the year to reduce delayed transfers of care, with the Housing Resettlement officers assisting with 80 delayed transfers of care discharges. Housing Resettlement officers also attend the multi-disciplinary meetings for some of the major wards to support access to Step Down accommodation. 44 of the 56 users of Step Down accommodation in the year, were also delayed transfers of care who were then able to leave hospital as a result of the service. As at February 2017, the Regional Partnership Board achieved its aim of a 25% reduction on the February 2016 position.
- 84. Adult protection enquiries during the year there were 1,054 enquiries and 1,033 of these were completed within 7 working days (98%). There is no target or 2015-16 data, so no further comparison is possible.
- 85. Direct Payments The number of adults in need of care and support who received a direct payment at 31st March was 746. This is higher than in Q3 (707) but there is no target or 2015/16 data, so no further comparison is possible. At 31<sup>st</sup> March 40 people were in the process of obtaining a direct payment.
- 86. Domiciliary care capacity the Integrated Health and Social Care Partnership reported during Quarter 4 that domiciliary care capacity appears to be more settled with packages being sourced without extended delays. Adult Services now has a Bridging Team working alongside the Community Resource Teams (CRTs) which is helping to expedite discharges from Hospital and CRT and is also providing community support to avoid admissions. Sourcing very large complex packages of care still remains a challenge.
- 87. Complexity of cases in Children's Services cases are significantly more complex. This is recognised by the judiciary and reflected in the increase in the high number of cases that are in care proceedings before senior judges.
- 88. Social Services overspent against its budget, resulting, in part, from savings shortfalls in both Adult and Children's Services. Significant additional pressures in Adult Services included increased demand for domiciliary care and inflationary increases in the price of nursing beds, while there have

been underspends in relation to residential care and staff budgets. In addition to savings shortfalls, the overspend in Children's Services has been impacted further by external fostering costs, with some mitigation delivered by £1.1m savings from the return of looked after children in out of area placements to Cardiff.

### Reason for Recommendations

89. To ensure that improvements are made, to allow the culture of managing performance to embed within services and to ensure clear accountabilities are established for the performance of service areas.

#### Financial Implications

90. There are no direct financial implications arising from this report.

### Legal Implications

91. There are no legal implications arising from this report.

### **HR Implications**

92. There are no direct HR implications arising from this report.

### RECOMMENDATIONS

The Cabinet is recommended to note the current position regarding performance, the delivery of key commitments and priorities as at Quarter 4, and the action being taken to the challenges facing the Council.

# CHRISTINE SALTER Corporate Director

30 June 2017

The following appendices are attached:

Appendix A - 2016-17 Corporate Plan Performance Report Appendix B - 2016-17 Quarter 4 Performance Report This page is intentionally left blank


			CORPORATE PLAN - 2016-17 Year-end Report - (Page 1 of 2)					
	IMPROVEMENT OBJECTIVE	DIRECTORATE RESPONSIBLE	MEASURES	16-17 YE RESULT (15-16 ACADEMIC YEAR)	16-17 YE TARGET (15-16 AY)	16-17 Q3 RESULT (16-17 AY Q3)	15-16 YE RESULT (14-15 AY)	
			Increase the proportion of schools where Standards are judged by Estyn to be good or excellent on a 3 year rolling basis - Primary	71% (30 out of 42)	80%	Annual	76% (35 out of 46)	
			Increase the proportion of schools where <b>Standards</b> are judged by Estyn to be good or excellent on a 3 year rolling basis - Secondary	44% (4 out of 9)	50%	Annual	45% (5 out of 11)	
			Increase the proportion of schools where <b>Standards</b> are judged by Estyn to be good or excellent on a 3 year rolling basis - Special	75% (3 out of 4)	100%	Annual	100% (4 out of 4)	
			Increase the proportion of schools where <b>Capacity</b> to Improve is judged by Estyn to be good or excellent on a 3 year rolling basis - Primary	74% (31 out of 42)	80%	Annual	74% (34 out of 46)	
			Increase the proportion of schools where <b>Capacity</b> to Improve is judged by Estyn to be good or excellent on a 3 year rolling basis - Secondary	33% (3 out of 9)	50%	Annual	45% (5 out of 11)	
			Increase the proportion of schools where <b>Capacity</b> to Improve is judged by Estyn to be good or excellent on a 3 year rolling basis - Special	25% (1 out of 4)	80%	Annual	75% (3 out of 4)	
R ALL				Increase the percentage of Cardiff schools categorised as 'Green' in the annual Welsh Government School Categorisation process - Primary	35% (33 out of 95) (January 2016)	35% (Revised January 2017)	36% (35 out of 98)	Not available
ION FO			Increase the percentage of Cardiff schools categorised as 'Green' in the annual Welsh Government School Categorisation process - Secondary	26% (5 out of 19)	27% (Revised January 2017)	26% (5 out of 19)	Not available	
EDUCATION FOR	1.1 - Every Cardiff school is a good school	ELL	Increase the percentage of Cardiff schools categorised as 'Green' in the annual Welsh Government School Categorisation process - Special	57% (4 out of 7)	86% (Revised January 2017)	57% (4 out of 7)	Not available	
AND E			The percentage of pupils assessed at the end of Key Stage 2, in schools maintained by the local authority, achieving the Core Subject Indicator, as determined by Teacher Assessment	89.5%	89.62%	Annual	87.8%	
SKILLS AI			The percentage of pupils aged 15 at the preceding 31 August, in schools maintained by the local authority, who achieved the level 2 threshold at KS4, including a GCSE grade A*-C in English or Welsh first language and mathematics	62.50%	65.0%	Annual	59.3%	
			Increase the percentage of pupils achieving the Level 2 threshold (5 GCSEs at A*- C) at KS4	84.3%	87.08%	Annual	81.6%	
ر ک			Increase the percentage of pupils achieving Level 1 threshold (5 GCSEs at Grade A- G) at KS4	94.4%	97.81%	Annual	92.1%	
BETTER			The percentage of FSM pupils assessed at the end of Key Stage 2, in schools maintained by the local authority, achieving the Core Subject Indicator, as determined by Teacher Assessment	78.8%	81.14%	Annual	76.7%	
BE.			Increase the percentage of FSM pupils achieving the Level 2 Inclusive threshold (5 GCSEs at A*-C, including English or Welsh first language and Mathematics) at KS4	39.3%	45.45%	Annual	32.2%	
			Attendance at Primary school	95.0%	95.4%	95.4%	95.2%	
			Attendance at Secondary school	94.5%	95.0%	94.3%	93.9%	
			The percentage of all care leavers in education, training or employment at 12 months after leaving care	Not yet available	Create Baseline	Annual	New	
			The percentage of all care leavers in education, training or employment at <b>24 months</b> after leaving care	Not yet available	Create Baseline	Annual	New	
			The percentage attendance of looked after pupils whilst in care in <b>primary schools</b>	96.9%	98%	Annual	96.7%	
	1.2 - Looked after children in	SS	The percentage attendance of looked after pupils whilst in care in secondary schools	94.5% 11.5%	96%	Annual	91.8%	
	Cardiff achieve their potential		The percentage of looked after children returned home from care during the year. The percentage of children looked after at 31 March who have experienced one or more changes of school, during a period or periods of being looked after, which were	Provisional	Create Baseline	9.9%	New	
			not due to transitional arrangements, in the 12 months to 31 March The percentage of children looked after on 31 March who have had three or more placements during the year	Not yet available	16%	Annual	9.1%	
	1.3 - Adult Learners achieve their		Maintain the success rate at or above the ACL National Comparator (Cardiff specific return)	Not yet available 94%	12% 83%	Annual Annual	9.9%	
	potential	CHCS	The percentage of 'Into Work Service' users who feel more 'job ready' as a result of completing a work preparation course	100%	> 98%	100%	98%	
	IMPROVEMENT OBJECTIVE	DIRECTORATE RESPONSIBLE	MEASURES	16-17 YE RESULT (15-16 AY)	16-17 YE TARGET (15-16 AY)	16-17 Q3 RESULT (16-17 AY Q3)	15-16 YE RESULT (14-15 AY)	
			Percentage of Children's Services social work vacancies across the service	23.5%	18%	23.6%	22.2%	
<u>ш</u>	0.4 Decels of statute Country	00	Percentage of re-registrations on the Child Protection Register during the year	3.9%	Create Baseline	2.0%	New	
PEOPLE	2.1 - People at risk in Cardiff are safeguarded	SS	Percentage of adult protection enquiries completed within 7 working days	98.0%	Create Baseline	98.2%	New	
L B	un u		Percentage of children supported to remain living within their family	55.5% Dravisional	Create Baseline	56.6%	New	
L L L		R	Number of children participating in the Challenging Extremism module	Provisional 894	1,000	894	New	
<b>BL</b>		ix iii	The number of customers supported and assisted with their claims for Universal Credit	681	400	541	New	
VULNERABLE			Additional weekly benefit awarded to clients of the City Centre Advice Team	£11,995,475	£10,000,000	£8,733,556	New	
	2.2 - People in Cardiff have	CHCS	The percentage of Commercial Landlord Agents licensed with Rent Smart Wales (cumulative)	66%	30%	108%	New	
SUPPORTING	access to good quality housing		Number of Landlords in Wales registered with Rent Smart Wales (cumulative)	74,168	26,000	68,563	New	
ORT			The percentage of interventions provided by the outreach service within 3 working days of a report of rough sleeping	100%	90%	100%	New	
Ъ Р Р		CO	The number of additional affordable housing units provided during the year as a percentage of all additional housing units provided during the year	52.06%	20%	Annual	New	
			The percentage of new service requests to be managed within Independent Living Services (ILS) as opposed to Social Care	62%	50%	57%	New	
~i		CHCS	The percentage of cases where alternative solutions were found by an Independent Living Visiting Officer through interventions reducing the need to follow through to Social Care	93%	45%	94%	New	
	2.3 - People in Cardiff are		The percentage of Telecare calls resulting in an ambulance being called	6%	<10%	5%	7.1%	
	supported to be live		The percentage of care leavers aged 16-24 experiencing homelessness during the year	Not yet available	Create Baseline	Annual	New	
	independently	SS	The rate of delayed transfers of care for social care reasons per 1,000 population aged 75 or over	5.01 (Part result)	10.79	4.54	11.18	
		00	The total number of adults in need of care and support using the Direct Payment Scheme	746	750	707	New	
			The percentage of eligible adults who are caring for adults that were offered a Carers Assessment during the year	79.5%	90.0%	61.7%	76.8%	

	IMPROVEMENT OBJECTIVE	DIRECTORATE RESPONSIBLE	MEASURES	16-17 YE RESULT (15-16 AY)		
			Percentage of Children's Services social work vacancies across the service	23.5%		
ш		SS	Percentage of re-registrations on the Child Protection Register during the year	3.9%	1	
1	2.1 - People at risk in Cardiff are safeguarded	55	Percentage of adult protection enquiries completed within 7 working days	98.0%	1	
PEOPLE	Saleguardeu		Percentage of children supported to remain living within their family	55.5% Provisional		
BLE		R	Number of children participating in the Challenging Extremism module	894	Ē	
<b>RABI</b>		The number of customers supported and assisted with their claims for Universal Credit				
VULNERA	access to good quality housing		Additional weekly benefit awarded to clients of the City Centre Advice Team	£11,995,475		
		CHCS	The percentage of Commercial Landlord Agents licensed with Rent Smart Wales (cumulative)	66%		
DNG			Number of Landlords in Wales registered with Rent Smart Wales (cumulative)	74,168		
ORTING			The percentage of interventions provided by the outreach service within 3 working days of a report of rough sleeping	100%		
SUPP		CO	The number of additional affordable housing units provided during the year as a percentage of all additional housing units provided during the year	52.06%		
5			The percentage of new service requests to be managed within Independent Living Services (ILS) as opposed to Social Care	62%		
~		CHCS	The percentage of cases where alternative solutions were found by an Independent Living Visiting Officer through interventions reducing the need to follow through to Social Care	93%		
	2.3 - People in Cardiff are		The percentage of Telecare calls resulting in an ambulance being called	6%	Ē	
	supported to be live		The percentage of care leavers aged 16-24 experiencing homelessness during the year	Not yet available	1	
	independently	SS	The rate of delayed transfers of care for social care reasons per 1,000 population aged 75 or over	5.01 (Part result)		
			The total number of adults in need of care and support using the Direct Payment Scheme	746		
			The percentage of eligible adults who are caring for adults that were offered a Carers Assessment during the year	79.5%	L	

		CORPORATE PLAN - 2016-17 Year-end Report - (Page 2 of 2)				
IMPROVEMENT OBJECTIVE	DIRECTORATE RESPONSIBLE	MEASURES	16-17 YE RESULT	16-17 YE TARGET	16-17 Q3 RESULT	15-1 YE RESU
			(15-16 AY)	(15-16 AY)	(16-17 AY Q3)	(14-15
		Sq. ft.of 'Grade A' office space committed for development in Cardiff (cumulative result)	317,732	150,000	285,070	316,2
		New and safeguarded jobs in businesses supported by the Council, financially or otherwise (cumulative result)	1,290	500	586	4,30
3.1 - Cardiff has more employment opportunities and higher value jobs	ED	Number of overnight stays in Cardiff	2,025,000 (Increased by 1.1%)	Increase by 2%	Annual	2,000,3
		Number of visitors to Cardiff	20,380,000 (Decreased by 0.7%)	Increase by 2%	Annual	20,510
3.2 - Cardiff has a high quality		The percentage of highways inspected of a high or acceptable standard of cleanliness	90.46%	90.0%	Annual	90.64
city environment that includes		The percentage of principal (A) roads, non-principal/classified (B) roads and non-principal/classified (C) roads that are in overall poor condition	6.07%	7.0%	Annual	5.23
attractive public spaces and good	СО	Mode of Travel to Work: Sustainable	44.9%	44.6%	44.9%	43.99
supporting transport		The number of Green Flag parks and open spaces	10	10	Annual	9
infrastructure		Mode of Travel to Work: Cycling	10.0%	10.2%	Annual	9.2%
3.3 - All young people make a successful transition into	ELL	The percentage of Year 11 leavers making a successful transition from compulsory schooling to education, employment or training	97% (3% NEET) (100 pupils)	96.5% (3.5% NEET)	Annual	95.5° (4.5% N (152 pu
employment, education or training		The percentage of Year 13 leavers making a successful transition from compulsory schooling to education, employment or training	96.51% (3.5% NEET)	97%	Annual	97.04 (2.96% N
			(3.3% INEET)	(3% NEET)		(2.90%)
		The percentage of young people in Cardiff schools achieving a recognised qualification by the end of Year 11	99.0%	(3% NEET) 99.5%	Annual	`
IMPROVEMENT OBJECTIVE	DIRECTORATE RESPONSIBLE	The percentage of young people in Cardiff schools achieving a recognised qualification by the end of Year 11 MEASURES	99.0% 16-17 YE RESULT	99.5% 16-17 YE TARGET	16-17 Q3 RESULT	99.5° 15-1 YE RESU
_	RESPONSIBLE		99.0% 16-17 YE	99.5% 16-17 YE	16-17 Q3	(2.90% N 99.59 15-1 YE RESU (14-15 8,020
OBJECTIVE		MEASURES         The number of visits to local authority sport and leisure centres during the year per 1,000 population where the visitor will be participating in physical activity (annual).	99.0% 16-17 YE RESULT (15-16 AY) 7,227	99.5% 16-17 YE TARGET (15-16 AY) 8,855	16-17 Q3 RESULT (16-17 AY Q3) Annual	99.5 15-1 YE RESU (14-15 8,02
OBJECTIVE 4.1 - Communities and partners	RESPONSIBLE	MEASURES The number of visits to local authority sport and leisure centres during the year per 1,000 population where the visitor will be participating in physical activity (annual). Percentage of food establishments which are 'broadly compliant' with food hygiene standards.	99.0% 16-17 YE RESULT (15-16 AY) 7,227 90.74%	99.5% 16-17 YE TARGET (15-16 AY) 8,855 94.0%	16-17 Q3 RESULT (16-17 AY Q3) Annual 92.7%	99.5 15-1 YE RESU (14-15 8,02 93.0°
OBJECTIVE 4.1 - Communities and partners are actively involved in the	CO	MEASURES         The number of visits to local authority sport and leisure centres during the year per 1,000 population where the visitor will be participating in physical activity (annual).         Percentage of food establishments which are 'broadly compliant' with food hygiene standards.         Percentage of reported fly tipping incidents cleared within 5 working days	99.0% 16-17 YE RESULT (15-16 AY) 7,227 90.74% 98.30%	99.5% 16-17 YE TARGET (15-16 AY) 8,855 94.0% 90.0%	16-17 Q3 RESULT (16-17 AY Q3) Annual 92.7% 98.5%	99.54 15-1 YE RESU (14-15 8,02 93.04 97.90
OBJECTIVE 4.1 - Communities and partners are actively involved in the design, delivery and improvement	CO	MEASURES The number of visits to local authority sport and leisure centres during the year per 1,000 population where the visitor will be participating in physical activity (annual). Percentage of food establishments which are 'broadly compliant' with food hygiene standards.	99.0% 16-17 YE RESULT (15-16 AY) 7,227 90.74% 98.30% 99.0%	99.5% 16-17 YE TARGET (15-16 AY) 8,855 94.0% 90.0% 90.0%	16-17 Q3 RESULT (16-17 AY Q3) Annual 92.7% 98.5% 97.0%	99.54 15-1 YE RESU (14-15 8,02 93.04 97.90 New
_	CO	MEASURES         The number of visits to local authority sport and leisure centres during the year per 1,000 population where the visitor will be participating in physical activity (annual).         Percentage of food establishments which are 'broadly compliant' with food hygiene standards.         Percentage of reported fly tipping incidents cleared within 5 working days         Percentage of customers who agreed with the statement "Overall the Hub met my requirements/I got what I needed"	99.0% 16-17 YE RESULT (15-16 AY) 7,227 90.74% 98.30%	99.5% 16-17 YE TARGET (15-16 AY) 8,855 94.0% 90.0%	16-17 Q3 RESULT (16-17 AY Q3) Annual 92.7% 98.5%	99.5' 15-1 YE RESU (14-15 8,02 93.0' 97.90 New 3,068,3
OBJECTIVE 4.1 - Communities and partners are actively involved in the design, delivery and improvement	CO CO CHCS	MEASURES         The number of visits to local authority sport and leisure centres during the year per 1,000 population where the visitor will be participating in physical activity (annual).         Percentage of food establishments which are 'broadly compliant' with food hygiene standards.         Percentage of reported fly tipping incidents cleared within 5 working days         Percentage of customers who agreed with the statement "Overall the Hub met my requirements/I got what I needed"         Number of visitors to Libraries and Hubs across the City	99.0% 16-17 YE RESULT (15-16 AY) 7,227 90.74% 98.30% 99.0% 3,241,038	99.5% 16-17 YE TARGET (15-16 AY) 8,855 94.0% 90.0% 90.0% 3,100,000	16-17 Q3 RESULT (16-17 AY Q3) Annual 92.7% 98.5% 97.0% 1,839,464	99.5' 15-1 YE RESU (14-15 8,02 93.0' 97.90 New 3,068,3 69.30
OBJECTIVE 4.1 - Communities and partners are actively involved in the design, delivery and improvement	CO CHCS R	MEASURES         The number of visits to local authority sport and leisure centres during the year per 1,000 population where the visitor will be participating in physical activity (annual).         Percentage of food establishments which are 'broadly compliant' with food hygiene standards.         Percentage of reported fly tipping incidents cleared within 5 working days         Percentage of customers who agreed with the statement "Overall the Hub met my requirements/I got what I needed"         Number of visitors to Libraries and Hubs across the City         Maintain customer/citizen satisfaction with Council services	99.0% 16-17 YE RESULT (15-16 AY) 7,227 90.74% 98.30% 99.0% 3,241,038 68.20%	99.5% 16-17 YE TARGET (15-16 AY) 8,855 94.0% 90.0% 90.0% 3,100,000 80.80%	16-17 Q3 RESULT (16-17 AY Q3) Annual 92.7% 98.5% 97.0% 1,839,464 Annual	99.5 15-1 YE RESU (14-15
OBJECTIVE 4.1 - Communities and partners are actively involved in the design, delivery and improvement of highly valued services	CO CHCS R	MEASURES         The number of visits to local authority sport and leisure centres during the year per 1,000 population where the visitor will be participating in physical activity (annual).         Percentage of food establishments which are 'broadly compliant' with food hygiene standards.         Percentage of reported fly tipping incidents cleared within 5 working days         Percentage of customers who agreed with the statement "Overall the Hub met my requirements/I got what I needed"         Number of visitors to Libraries and Hubs across the City         Maintain customer/citizen satisfaction with Council services         The percentage of municipal waste collected by local authorities and prepared for reuse and/or recycled	99.0% 16-17 YE RESULT (15-16 AY) 7,227 90.74% 98.30% 99.0% 3,241,038 68.20% Not yet available	99.5% 16-17 YE TARGET (15-16 AY) 8,855 94.0% 90.0% 90.0% 3,100,000 80.80% 60.00%	16-17 Q3 RESULT (16-17 AY Q3) Annual 92.7% 98.5% 97.0% 1,839,464 Annual 58.29%	99.5' 15-1 YE RESU (14-15 8,02 93.0' 97.90 Nev 3,068,: 69.30 58.17 New
OBJECTIVE 4.1 - Communities and partners are actively involved in the design, delivery and improvement of highly valued services 4.2 - The City of Cardiff Council	RESPONSIBLE CO CHCS R ED	MEASURES         The number of visits to local authority sport and leisure centres during the year per 1,000 population where the visitor will be participating in physical activity (annual).         Percentage of food establishments which are 'broadly compliant' with food hygiene standards.         Percentage of reported fly tipping incidents cleared within 5 working days         Percentage of customers who agreed with the statement "Overall the Hub met my requirements/I got what I needed"         Number of visitors to Libraries and Hubs across the City         Maintain customer/citizen satisfaction with Council services         The percentage of municipal waste collected by local authorities and prepared for reuse and/or recycled         The percentage of the revised set of National Strategic Indicators and Public Accountability Measures that are in the top two quarters nationally	99.0% 16-17 YE RESULT (15-16 AY) 7,227 90.74% 98.30% 99.0% 3,241,038 68.20% Not yet available Not yet available	99.5% 16-17 YE TARGET (15-16 AY) 8,855 94.0% 90.0% 90.0% 3,100,000 80.80% 60.00% 50.00%	16-17 Q3 RESULT (16-17 AY Q3) Annual 92.7% 98.5% 97.0% 1,839,464 Annual 58.29% Annual	99.54 15-1 YE RESU (14-15 8,02 93.00 97.90 New 3,068,2 69.30 58.17 New New
OBJECTIVE 4.1 - Communities and partners are actively involved in the design, delivery and improvement of highly valued services 4.2 - The City of Cardiff Council has effective governance arrangements and improves	CO CHCS R	MEASURES         The number of visits to local authority sport and leisure centres during the year per 1,000 population where the visitor will be participating in physical activity (annual).         Percentage of food establishments which are 'broadly compliant' with food hygiene standards.         Percentage of reported fly tipping incidents cleared within 5 working days         Percentage of customers who agreed with the statement "Overall the Hub met my requirements/I got what I needed"         Number of visitors to Libraries and Hubs across the City         Maintain customer/citizen satisfaction with Council services         The percentage of municipal waste collected by local authorities and prepared for reuse and/or recycled         The percentage of the revised set of National Strategic Indicators and Public Accountability Measures that are in the top two quarters nationally         The percentage of the revised set of National Strategic Indicators and Public Accountability Measures that meet set targets	99.0%           16-17 YE RESULT (15-16 AY)           7,227           90.74%           98.30%           99.0%           3,241,038           68.20%           Not yet available           Not yet available           Not yet available	99.5% 16-17 YE TARGET (15-16 AY) 8,855 94.0% 90.0% 90.0% 3,100,000 80.80% 60.00% 50.00% 60.00%	16-17 Q3 RESULT (16-17 AY Q3) Annual 92.7% 98.5% 97.0% 1,839,464 Annual 58.29% Annual Annual	99.54 15-1 YE RESU (14-15 8,02 93.00 97.90 New 3,068,2 69.30 58.17 New New New New
OBJECTIVE 4.1 - Communities and partners are actively involved in the design, delivery and improvement of highly valued services 4.2 - The City of Cardiff Council has effective governance	RESPONSIBLE CO CHCS R ED	MEASURES         The number of visits to local authority sport and leisure centres during the year per 1,000 population where the visitor will be participating in physical activity (annual).         Percentage of food establishments which are 'broadly compliant' with food hygiene standards.         Percentage of reported fly tipping incidents cleared within 5 working days         Percentage of customers who agreed with the statement "Overall the Hub met my requirements/I got what I needed"         Number of visitors to Libraries and Hubs across the City         Maintain customer/citizen satisfaction with Council services         The percentage of the revised set of National Strategic Indicators and Public Accountability Measures that are in the top two quarters nationally         The percentage of the revised set of National Strategic Indicators and Public Accountability Measures that meet set targets         The percentage of the revised set of National Strategic Indicators and Public Accountability Measures that show an improving trend         The percentage of the revised set of National Strategic Indicators and Public Accountability Measures that show an improving trend         The percentage of the revised set of National Strategic Indicators and Public Accountability Measures that show an improving trend         The percentage of Personal Performance and Development Reviews completed for permanent staff	99.0%           16-17 YE RESULT (15-16 AY)           7,227           90.74%           98.30%           99.0%           3,241,038           68.20%           Not yet available           Not yet available           Not yet available           Not yet available	99.5% 16-17 YE TARGET (15-16 AY) 8,855 94.0% 90.0% 90.0% 3,100,000 80.80% 60.00% 50.00% 60.00% 75.00%	16-17         Q3           RESULT         (16-17 AY Q3)           Annual         92.7%           98.5%         97.0%           1,839,464         Annual           58.29%         Annual           Annual         58.29%           Annual         Annual	99.54 15-1 YE RESU (14-15 8,02 93.04 97.90 New 3,068,2 69.30 58.17 New New New 95.56
OBJECTIVE 4.1 - Communities and partners are actively involved in the design, delivery and improvement of highly valued services 4.2 - The City of Cardiff Council has effective governance arrangements and improves	RESPONSIBLE CO CHCS R ED	MEASURES         The number of visits to local authority sport and leisure centres during the year per 1,000 population where the visitor will be participating in physical activity (annual).         Percentage of food establishments which are 'broadly compliant' with food hygiene standards.         Percentage of reported fly tipping incidents cleared within 5 working days         Percentage of customers who agreed with the statement "Overall the Hub met my requirements/I got what I needed"         Number of visitors to Libraries and Hubs across the City         Maintain customer/citizen satisfaction with Council services         The percentage of municipal waste collected by local authorities and prepared for reuse and/or recycled         The percentage of the revised set of National Strategic Indicators and Public Accountability Measures that are in the top two quarters nationally         The percentage of the revised set of National Strategic Indicators and Public Accountability Measures that show an improving trend         The number of working days/shifts per full-time equivalent (FTE) local authority employee lost due to sickness absence	99.0%           16-17           YE           RESULT           (15-16 AY)           7,227           90.74%           98.30%           99.0%           3,241,038           68.20%           Not yet available	99.5% 16-17 YE TARGET (15-16 AY) 8,855 94.0% 90.0% 90.0% 3,100,000 80.80% 60.00% 50.00% 60.00% 75.00% 8.5	16-17 Q3 RESULT (16-17 AY Q3) Annual 92.7% 98.5% 97.0% 1,839,464 Annual 58.29% Annual Annual Annual 0.63	99.54 15-1 YE RESU (14-15 8,02 93.00 97.90 New 3,068,2 69.30 58.17 New New 9.56 90.00
OBJECTIVE 4.1 - Communities and partners are actively involved in the design, delivery and improvement of highly valued services 4.2 - The City of Cardiff Council has effective governance arrangements and improves	RESPONSIBLE CO CHCS R ED	The number of visits to local authority sport and leisure centres during the year per 1,000 population where the visitor will be participating in physical activity (annual).         Percentage of food establishments which are 'broadly compliant' with food hygiene standards.         Percentage of reported fly tipping incidents cleared within 5 working days         Percentage of customers who agreed with the statement 'Overall the Hub met my requirements/I got what I needed''         Number of visitors to Libraries and Hubs across the City         Maintain customer/citizen satisfaction with Council services         The percentage of municipal waste collected by local authorities and prepared for reuse and/or recycled         The percentage of the revised set of National Strategic Indicators and Public Accountability Measures that are in the top two quarters nationally         The percentage of the revised set of National Strategic Indicators and Public Accountability Measures that show an improving trend         The percentage of the revised set of National Strategic Indicators and Public Accountability Measures that show an improving trend         The percentage of the revised set of National Strategic Indicators and Public Accountability Measures that show an improving trend         The percentage of Personal Performance and Development Reviews completed for permanent staff         The percentage of Personal Performance and Development Reviews completed for permanent staff         The percentage of indiced managers at Grade 7 and below to complete the Cardiff Managers programme         The percentage of middle managers at G	99.0%           16-17 YE RESULT (15-16 AY)           7,227           90.74%           98.30%           99.0%           3,241,038           68.20%           Not yet available           Not yet available           Not yet available           Not yet available           10.77           Not yet available	99.5% 16-17 YE TARGET (15-16 AY) 8,855 94.0% 90.0% 90.0% 3,100,000 80.80% 60.00% 50.00% 60.00% 75.00% 8.5 95.00%	16-17 Q3 RESULT (16-17 AY Q3) Annual 92.7% 98.5% 97.0% 1,839,464 Annual 58.29% Annual Annual Annual 0.63 92.00%	99.54 15-1 YE RESU (14-15 8,02 93.04 97.90 New 3,068,2 69.30 58.17 New New 95.56 90.000 91.00
OBJECTIVE 4.1 - Communities and partners are actively involved in the design, delivery and improvement of highly valued services 4.2 - The City of Cardiff Council has effective governance arrangements and improves performance in key areas	RESPONSIBLE CO CHCS R ED R	MEASURES         The number of visits to local authority sport and leisure centres during the year per 1,000 population where the visitor will be participating in physical activity (annual).         Percentage of food establishments which are 'broadly compliant' with food hygiene standards.         Percentage of reported fly tipping incidents cleared within 5 working days         Percentage of customers who agreed with the statement "Overall the Hub met my requirements/I got what I needed"         Number of visitors to Libraries and Hubs across the City         Maintain customer/citizen satisfaction with Council services         The percentage of the revised set of National Strategic Indicators and Public Accountability Measures that are in the top two quarters nationally         The percentage of the revised set of National Strategic Indicators and Public Accountability Measures that meet set targets         The percentage of the revised set of National Strategic Indicators and Public Accountability Measures that show an improving trend         The number of working days/shifts per full-time equivalent (FTE) local authority employee lost due to sickness absence         The percentage of Personal Performance and Development Reviews completed for permanent staff         The percentage of middle managers at Grade 7 and below to complete the Cardiff Managers programme         The percentage reduction in total running cost of occupied operational use	99.0%  16-17 YE RESULT (15-16 AY)  7,227 90.74% 98.30% 99.0% 3.241,038 68.20% Not yet available 55.45% 7.9% 9.2%	99.5% 16-17 YE TARGET (15-16 AY) 8,855 94.0% 90.0% 90.0% 3,100,000 80.80% 60.00% 50.00% 60.00% 75.00% 8.5 95.00% 50.00% 3.0% 4.2%	16-17 Q3 RESULT (16-17 AY Q3) Annual 92.7% 98.5% 97.0% 1,839,464 Annual 58.29% Annual 58.29% Annual Annual 10.63 92.00% 47.63% 4.2% 5.3%	99.5' 15-1 YE RESU (14-15 8,02 93.0' 97.90 New 3,068,2 69.30 58.17 New New 9.56 90.00 91.00 3.5% 2.7%
OBJECTIVE 4.1 - Communities and partners are actively involved in the design, delivery and improvement of highly valued services 4.2 - The City of Cardiff Council has effective governance arrangements and improves performance in key areas 4.3 - The City of Cardiff Council	RESPONSIBLE CO CHCS R ED	MEASURES         The number of visits to local authority sport and leisure centres during the year per 1,000 population where the visitor will be participating in physical activity (annual).         Percentage of food establishments which are 'broadly compliant' with food hygiene standards.         Percentage of reported flytipping incidents cleared within 5 working days         Percentage of customers who agreed with the statement "Overall the Hub met my requirements/I got what I needed"         Number of visitors to Libraries and Hubs across the City         Maintain customer/citizen satisfaction with Council services         The percentage of the revised set of National Strategic Indicators and Public Accountability Measures that are in the top two quarters nationally         The percentage of the revised set of National Strategic Indicators and Public Accountability Measures that meet set targets         The percentage of the revised set of National Strategic Indicators and Public Accountability Measures that show an improving trend         The number of working days/shifts per full-time equivalent (FTE) local authority employee lost due to sickness absence         The percentage of middle managers at Grade 7 and below to complete the Cardiff Managers programme         The percentage reduction in Grass Internal Area (GIA) of buildings in operational use         The percentage reduction in maintenance backlog (£)	99.0%           16-17           YE           RESULT           (15-16 AY)           7,227           90.74%           98.30%           99.0%           3,241,038           68.20%           Not yet available           10.77           Not yet available           55.45%           7.9%	99.5% 16-17 YE TARGET (15-16 AY) 8,855 94.0% 90.0% 90.0% 3,100,000 80.80% 60.00% 50.00% 60.00% 75.00% 8.5 95.00% 50.00% 3.0%	16-17 Q3 RESULT (16-17 AY Q3) Annual 92.7% 98.5% 97.0% 1,839,464 Annual 58.29% Annual 58.29% Annual Annual 10.63 92.00% 47.63% 4.2%	99.54 99.54 15-1 YE RESU (14-15 8,02 93.06 97.90 New 3,068,2 69.30 58.17 New New 9.56 90.00 91.00 3.59 2.79 £4,400,
OBJECTIVE 4.1 - Communities and partners are actively involved in the design, delivery and improvement of highly valued services 4.2 - The City of Cardiff Council has effective governance arrangements and improves performance in key areas 4.3 - The City of Cardiff Council makes use of fewer, but better,	RESPONSIBLE CO CHCS R ED R	MEASURES           The number of visits to local authority sport and leisure centres during the year per 1,000 population where the visitor will be participating in physical activity (annual).           Percentage of food establishments which are 'broadly compliant' with food hygiene standards.           Percentage of reported fly tipping incidents cleared within 5 working days           Percentage of customers who agreed with the statement "Overall the Hub met my requirements/I got what I needed"           Number of visitors to Libraries and Hubs across the City           Maintain customer/citizen satisfaction with Council services           The percentage of the revised set of National Strategic Indicators and Public Accountability Measures that meet set targets           The percentage of the revised set of National Strategic Indicators and Public Accountability Measures that meet set targets           The percentage of the revised set of National Strategic Indicators and Public Accountability Measures that meet set targets           The percentage of Personal Performance and Development Reviews completed for permanent staff           The percentage of Personal Performance and Development Reviews completed for permanent staff           The percentage reduction in Gross Internal Area (GIA) of buildings in operational use           The percentage reduction in maintenance backlog (£)           Revenue savings delivered through Property Rationalistion	99.0%           16-17 YE RESULT (15-16 AY)           7,227           90.74%           98.30%           99.0%           3,241,038           68.20%           Not yet available           Not yet available           Not yet available           Not yet available           10.77           Not yet available           10.77           Not yet available           10.77           Not yet available           55.45%           7.9%           9.2%           £4,500,000           £3,322,009	99.5% 16-17 YE TARGET (15-16 AY) 8,855 94.0% 90.0% 90.0% 3,100,000 80.80% 60.00% 50.00% 50.00% 60.00% 75.00% 8.5 95.00% 50.00% 3.0% 4.2% £3,200,000 £1,600,000	16-17 Q3 RESULT (16-17 AY Q3) Annual 92.7% 98.5% 97.0% 1,839,464 Annual 58.29% Annual 58.29% Annual Annual 10.63 92.00% 47.63% 4.2% 5.3%	99.5 15-1 YE RESU (14-15 8,02 93.0 97.90 New 3,068,2 69.30 58.17 New New 90.00 91.00 3.5% 2.7% £4,400, £1,000,
OBJECTIVE 4.1 - Communities and partners are actively involved in the design, delivery and improvement of highly valued services 4.2 - The City of Cardiff Council has effective governance arrangements and improves performance in key areas 4.3 - The City of Cardiff Council	RESPONSIBLE CO CHCS R ED R	MEASURES         The number of visits to local authority sport and leisure centres during the year per 1,000 population where the visitor will be participating in physical activity (annual).         Percentage of food establishments which are 'broadly compliant' with food hygiene standards.         Percentage of reported flytipping incidents cleared within 5 working days         Percentage of customers who agreed with the statement "Overall the Hub met my requirements/I got what I needed"         Number of visitors to Libraries and Hubs across the City         Maintain customer/citizen satisfaction with Council services         The percentage of the revised set of National Strategic Indicators and Public Accountability Measures that are in the top two quarters nationally         The percentage of the revised set of National Strategic Indicators and Public Accountability Measures that meet set targets         The percentage of the revised set of National Strategic Indicators and Public Accountability Measures that show an improving trend         The number of working days/shifts per full-time equivalent (FTE) local authority employee lost due to sickness absence         The percentage of middle managers at Grade 7 and below to complete the Cardiff Managers programme         The percentage reduction in Grass Internal Area (GIA) of buildings in operational use         The percentage reduction in maintenance backlog (£)	99.0%           16-17 YE RESULT (15-16 AY)           7,227           90.74%           98.30%           99.0%           3,241,038           68.20%           Not yet available           Not yet available           Not yet available           Not yet available           10.77           Not yet available           35.45%           7.9%           9.2%           £4,500,000	99.5% 16-17 YE TARGET (15-16 AY) 8,855 94.0% 90.0% 90.0% 3,100,000 80.80% 60.00% 50.00% 60.00% 75.00% 8.5 95.00% 50.00% 3.0% 4.2% £3,200,000	16-17         Q3           RESULT         (16-17 AY Q3)           Annual         92.7%           98.5%         97.0%           1,839,464         Annual           58.29%         Annual           Annual         58.29%           Annual         92.00%           47.63%         4.2%           5.3%         £2,335,961	99.54 99.54 15-1 YE RESU (14-15 8,02 93.06 97.90 New 3,068,2 69.30 58.17 New New 9.56 90.00 91.00 3.59 2.79 £4,400,

# Q4 Delivery and Performance Report 2016-17

Performance against Commitments in the Corporate Plan 2016-17



# Performance against Performance Indicators included in this report

Q4 2016-17 – (56)\*

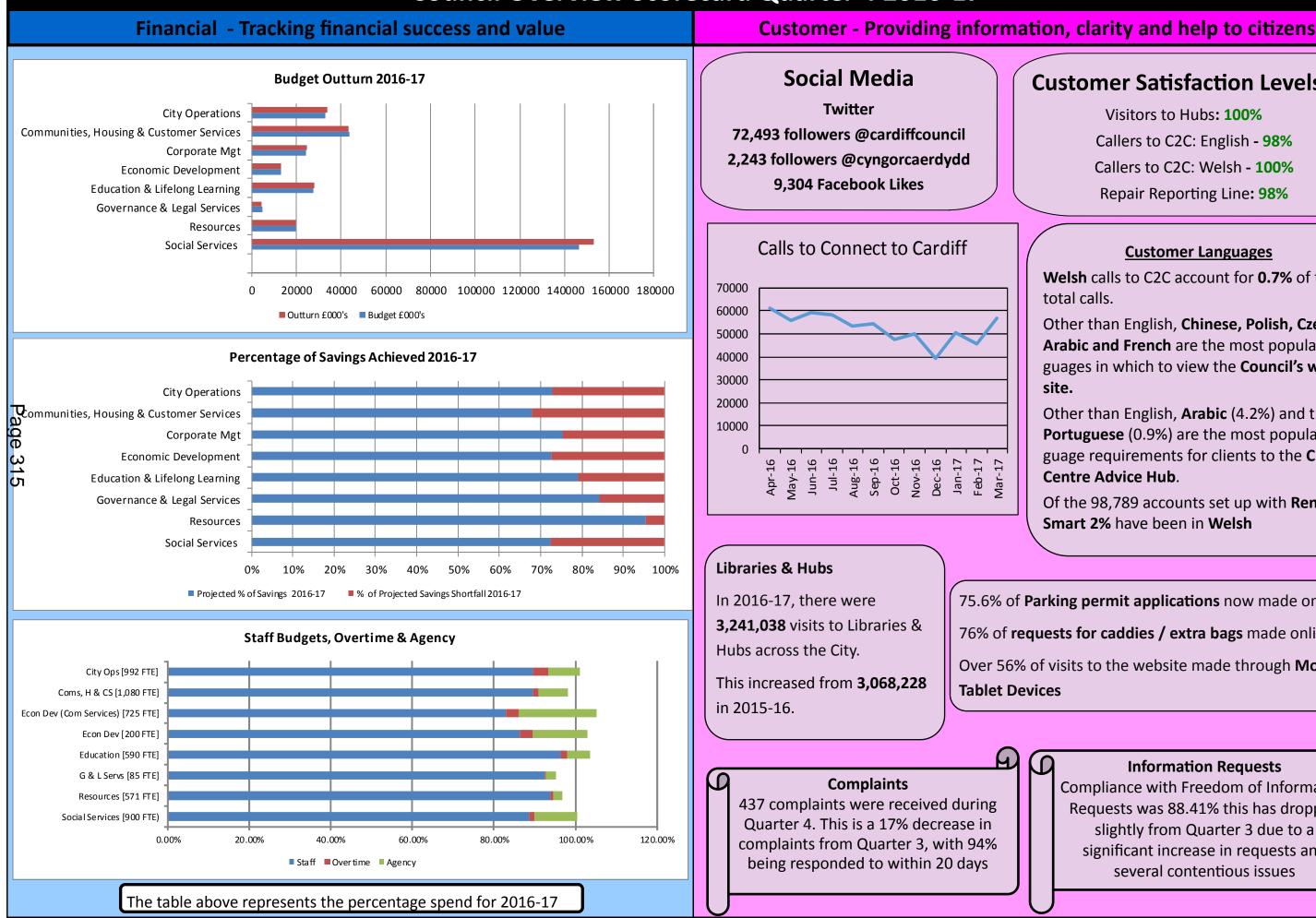
Green	Amber	Red
60.71% (34)	16.07% (9)	17.86% (10)

\*5% (3) with results to be confirmed

# Contents

Council Overview	Page 3
City Operations	Page 5
Communities, Housing and Customer Services	Page 7
Economic Development	Page 9
Education & Lifelong Learning	Page 11
Governance & Legal Services	Page 13
Resources	Page 14
Social Services	Page 15
Commitment RAG Status Matrix	Page 17
Performance Indicator RAG Status Matrix	Page 18

# **Council Overview Scorecard Quarter 4 2016-17**



# **Customer Satisfaction Levels Q4**

Visitors to Hubs: 100%

Callers to C2C: English - 98%

Callers to C2C: Welsh - 100%

Repair Reporting Line: 98%

## **Customer Languages**

Welsh calls to C2C account for 0.7% of the total calls.

Other than English, Chinese, Polish, Czech, Arabic and French are the most popular languages in which to view the Council's web-

Other than English, **Arabic** (4.2%) and then Portuguese (0.9%) are the most popular language requirements for clients to the City **Centre Advice Hub.** 

Of the 98,789 accounts set up with Rent Smart 2% have been in Welsh

75.6% of **Parking permit applications** now made online

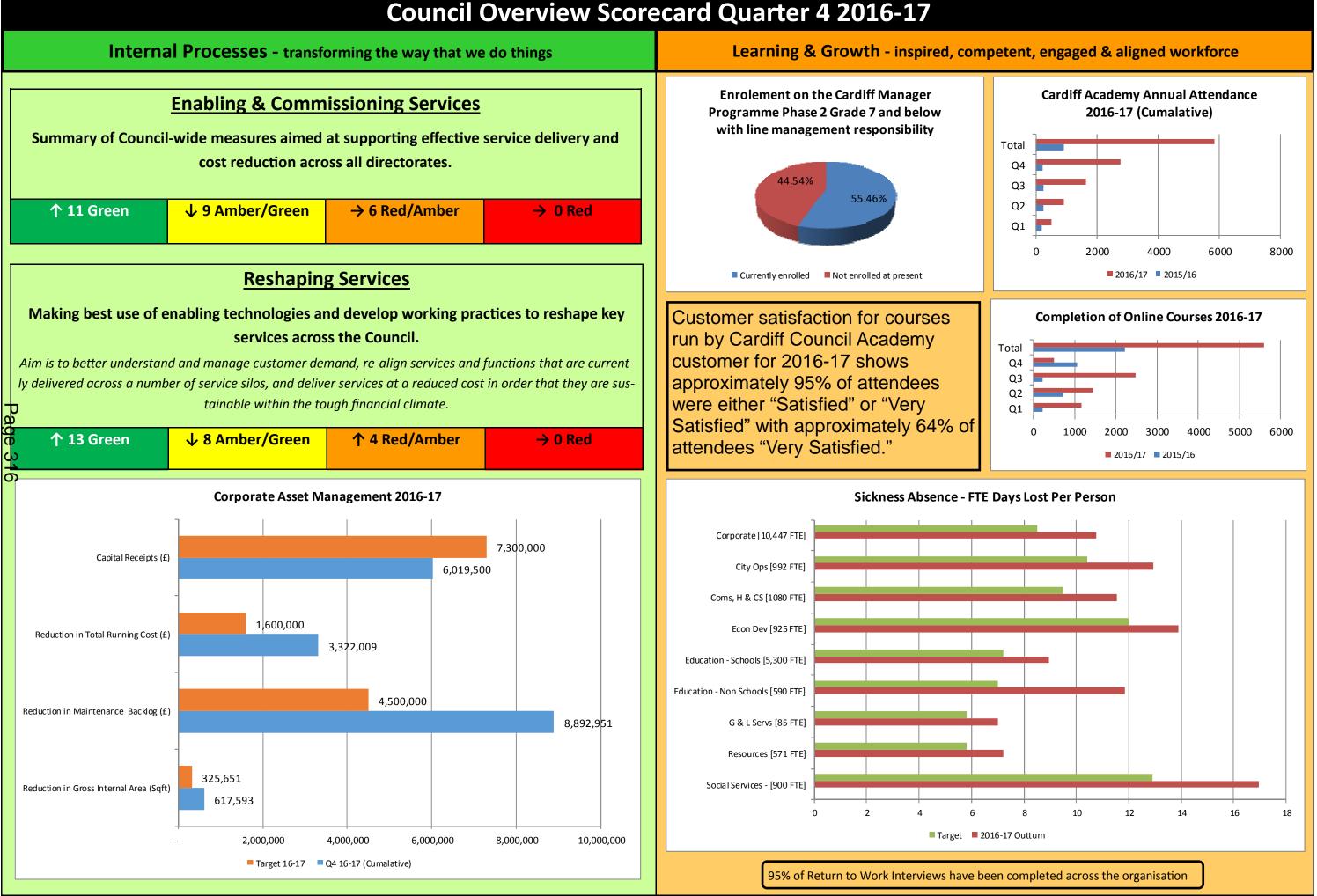
76% of requests for caddies / extra bags made online

Over 56% of visits to the website made through Mobile /

# **Information Requests**

**Compliance with Freedom of Information** Requests was 88.41% this has dropped slightly from Quarter 3 due to a significant increase in requests and several contentious issues

# **Council Overview Scorecard Quarter 4 2016-17**



	DIRECTORATE: City Operations (Page 1 of 2) D	IRECTOR:	Andrew Gre	gory	NUMI	BER OF EMPLOYEES (FTE): 914	CABINET MEMBERS: Clirs B	sradbury
RE AND BETTER PAID JOBS	<ul> <li>IMPROVEMENT OBJECTIVE: 3.2. Cardiff has a high quality city environment of the control of the cont</li></ul>	e was substa Welsh Gow ied the £1.2t Cabinet in O nd informed ts now unde e signed up ute, as oppo sportation, ir ds and the A o assessing v oed. as launched	antially comp vernment, Lo pillion deal or october 2016 by regular st rway. Britann to the City D psed to forma nfrastructure sset Investm what informa on 3rd Janu	leted in Janu cal Authoriti n 1st March . The Engag reering group nia Park plar real, which he ally embarkin and econon nent Strategy tion is held f	uary 2017. The es and stake 2017. The fir ement quest o meetings a ning applica as a planning og on the sta nic developm v, the Highwa or like assets d closed on 2	he Welsh Government awarded Cardiff Counci- sholders in the Region continues, including con- rst joint Cabinet of the City Deal met on 17th Ma ionnaire was published in December 2016 and cross the Directorate. Work towards delivery of tion submitted by Associated British Ports (ABF g dimension. The Regional Board supports the tutory Strategic Development Plan route at this nent issues. ays Asset funding for 2017-18 has seen improv s (public realm, parks etc.). The value of the as 28th March 2017. Cabinet approved the launch	sultation and engagement regarding the W arch 2017 to agree programme management the period for public / stakeholder feedback f individual projects and aspirations within P). The preparation of a final consolidated preparation of an overarching strategic vise time. This will enable the strategic develop ement from previous years. Works on a 'o sets and the future funding requirements vise of the consultation on the Cycling Strategic	Vales and ent and A ck was ey the draft masterpl sion which one cound will be es gy, which
CREATING MORE	MEASURES	16-17 YE RESULT	16-17 YE TARGET	16-17 Q3 RESULT	15-16 YE RESULT	сомміт	MENTS	Q1
EATI	LTPPI/011 - Mode of Travel to Work: Sustainable (annual)	44.9%	44.6%	N/A	43.9%	Support Welsh Government and other stakeholders	s in the formulation of proposals to develop the	A/G
3. CR	LTPPI/011C - Mode of Travel to Work: Cycling (annual) Comment - Result has improved on previous year, however target not met this year which may be due to external issues such as the weather, although a sustained 1% shift to cycling from other modes each year was always going to be a challenge to achieve.	10.0%	10.2%	N/A	9.2%	Cardiff City Region Metro Develop a Cardiff Cycle Strategy, benchmarked aga	ainst European best practice, by December 2016.	G
	THS/007 - Percentage of adults aged 60+ who hold a concessionary bus pass	98.9%	94%	98%	96.5%	Approve a new Cardiff City Transport Strategy follor engagement by October 2016	wing public consultation and stakeholder	A/G
	Percentage of major planning applications determined during the year within agreed timescales	58.3%	25%	33.3%	12%	Deliver first phase of the Action Plan for Cardiff Bay	/ by December 2016	G
	Percentage of householder planning applications determined within agreed time periods	95.3%	80%	95.1%	71.4%	Work with neighbouring Local Authorities and other Development Plan (SDP) for the Cardiff Capital Reg	relevant stakeholders to prepare a Strategic	A/G
	The percentage of principal (A) roads, non-principal/classified (B) roads and non-principal/classified (C) roads that are in overall poor condition	6.07%	7%	N/A	5.23%	Establish a strategy for asset maintenance and ren by October 2016		A/G
RM SERVICES	IMPROVEMENT OBJECTIVE: 4.1. Communities and partners are acting DIRECTORATE SUMMARY OF PROGRESS: Play - Community Asset Transfer (CAT) completed for Llanedeyrn Play C schools and local community groups. School Holiday programme complet Grangetown Play Centre has transferred to Education as an extension to There has been new interest received in Llanrumney Play Centre from a c Seren Community Group has a licence to operate Splott Play Centre, prio A lease has been arranged at Riverside Play Centre with South Riverside Leisure - Partnership with Greenwich Leisure Limited (GLL) commenced in place for monitoring and management of this arrangement.	entre to Card e and activitie the nursery of community nu r to a full CAT Commercial	iff Scouts Gro es provided w n site. Irsery with cor Γ. Development	oup. The New ithin local con ntinuing expre	Play Delivery nmunity settin essions of inte or a May/June	Y Model has been implemented fully in Llanedeyrn a logs across Cardiff. CAT completed for Ely Play Cen rest sought.	tre to Ely Garden Villagers.	
SFOI	MEASURES	YE	YE	Q3	YE	СОММІТ	MENTS	Q1
<b>K TO TRANSFORM</b>	PPN/009 - Percentage of food establishments which are 'broadly compliant' with food hygiene standards. Comment - An analysis is underway to identify why the year-end target has not been met.	90.74%	94%	92.7%	93.0%	Introduce a new model of provision for play services	s by April 2017, with a transition provision	G
THER	STS/006 - Percentage of reported fly tipping incidents cleared within 5 working days	98.3%	90%	98.5%	97.9%			
TOGETHER	STS/005b - Percentage of highways and relevant land inspected of a high or acceptable standard of cleanliness (annual)	90.4%	90%	N/A	90.6%	Establish the future leisure needs of the city and de sustainable delivery of leisure.	evelop options for alternative models for the	A/G
4. WORKING T	LSC/002b - The number of visits to local authority sport and leisure centres during the year per 1,000 population where the visitor will be participating in physical activity (annual).	7277	8855	N/A	8028	LSC/002b Comments: The decrease in physical activity part impacted on the reported figures. Firstly, throughout the year operation of 8 leisure centres. During this time Cardiff Counc the same time there was increased competition with private redeveloped Eastern Leisure Centre and brand new STAR H December 2016, leisure centres were transferred to Greenw Member information. At this time there were membership ca brand new system was implemented on day 1 of the contrac as seamless as possible, customers continued to attend pro there were differences in how information was reported, to m ensure that future reporting is accurate. A combination of the demonstrated an improvement in the data capture. There will few years which will contribute to improving attendances and	r a procurement process was underway to secure an exter il were unable to invest in facilities and replace gym equip companies opening new gyms in areas adjacent to the leis lub impacted on the figures and the new facilities are takin ich Leisure Limited (GLL), a leading leisure provider. This ncellations from customers that did not wish for their data t. At this time customers were issued with a new GLL 'Bett grammed activities, however not all attendances were swi itigate this the Leisure Services Client team are working o see factors resulted in a significant drop in the numbers rec II be significant investment in leisure facilities in terms of i	rnal leisure o pment leadin isure centres ng time to se s was a sizab to be transfe tter' card. In o iped through closely with ( corded. Figu

**DIRECTORATE DASHBOARD Q4** 

#### S: Cllrs Bradbury, Derbyshire & Patel

nt funding for transport schemes to be developed ing the Wales and Borders Rail Franchise. The nanagement and Accountable Body

r feedback was extended to 24th March 2017. In within the draft Masterplan continues. Mermaid solidated masterplan is likely to be concluded

ategic vision which will inform the consideration ic development issues to be considered in

s on a 'one council' approach have commenced rements will be established as the investigation

g Strategy, which ran from 1st February 2017 to brum, 3 public events, and consultation with

Q1	Q2	Q3	Q4
A/G	A/G	R/A	G
G	A/G	G	G
A/G	G	G	G
G	A/G	G	G
A/G	A/G	G	A/G
A/G	R/A	A/G	A/G
	A/G G A/G G A/G	A/GA/GGA/GA/GGGA/GA/GA/G	A/GA/GR/AGA/GGA/GGGA/GA/GGA/GA/GG

er neighbourhoods in Cardiff, working closely with

#### ort Officer recruitment in progress. Governance is now

	Q1	Q2	Q3	Q4
ion	G	A/G	A/G	A/G
or the	A/G	G	G	G

the leisure centres, with a number of mitigating factors that have ure an external leisure operator to oversee the management and be gym equipment leading to a gradual decrease in attendance. At ent to the leisure centres. The delay in re-opening of the ies are taking time to see the attendances grow. As of 1st ovider. This was a sizable transfer which included a data transfer of or their data to be transferred to a new operator. Coupled with this, a ew GLL 'Better' card. In order to ensure the transfer of services was

ses were swiped through the system. It has been recognised that are working closely with GLL to ensure a consistent approach and to numbers recorded. Figures for February and March have in terms of improving both the assets and equipment in the next

DIRECTORATE: City Operations (Page 2 of 2) DIRECTOR: Andrew								OR: Andrey	w Gregor	v	NUM		<b>IPLOYEES</b>	(FTE): 914 CABINET MEMBERS: CIIrs Br	adbury, Derbyshire & Patel			
			<u> </u>		,• _ •: _,					,			1		<b>,</b> ,			
PROGRE	S AGAINS	T CORPOR	ATE PLAN	PRO	GRESS AG	AINST CP C	OMMITMEN	TS (8)	PROG		INST DIREC	CTORATE BL 31)	ISINESS	KEY ACHIEVEMENTS (GOOD NEWS AND	SUCCESS	SES)		
RAG	Red % (No)	Amber % (No)	Green % (No)	RAG	Red	Red / Amber	Amber / Green	Green	RAG	Red	Red / Amber	Amber / Green	Green	Customer - The digitalisation of highway-related permits and enforcement is currently underway and is resulting from paper-based applications to online applications. Pay by Phone launched in the majority of Pay & Display lo across Cardiff from 1st March 2017.				
Q1	0	0	4	Q1	0	0	50% (5)	50% (5)	Q1	0	18% (6)	39% (13)	43% (14)	to offset unachieved savings in 2016-17.	rate is in line to achieve its agreed financial outturn position and has a number of mitigati avings in 2016-17. f LED street lighting improvements, including smart control technology, is being implemer			
Q2	0	1	4	Q2	0	12.5% (1)	62.5% (5)	25% (2)	Q2	3.2% (1)	9.7% (3)	45.1% (14)	42% (13)	Service Improvement - Street Cleanliness surveys set to increase significantly with identified C & D Grades (high accumulations of litter) being reported in 'real time' to teams to bring back to a cleaner condition.				gh
Q3	0	2	5	Q3	0	12.5% (1)	25% (2)	62.5% (5)	Q3	6.4% (2)	9.7% (3)	38.7% (12)	45.2% (14)	Workforce - Employee Survey results for 2017 have improved significantly across the Directorate.				
Q4	1	2	10	Q4	0	0	37.5% (3)	62.5% (5)	Q4	0	9.7% (3)	41.9% (13)	48.4% (15)	Workforce - 48 Apprenticeships, Trainee Schemes and Work Experience Pla 2016-17.	acements s	supported by	/ the Directo	orate in
THER KE	Y CHALLE	NGES FOR	DIRECTORA	TE								MITIGAT	ING ACTIONS	3	Q1	Q2	Q3	Q4
udget Del	very							ccessfully ach ties and incre			urn for 2016	-17. However	, there is an or	ngoing drive for increasing commercialisation, income generation, budgetary	R/A	R/A	A/G	G
roject Del	very									and transformed programme of project delivery associated with highway network, cycling, parks, public transport and regeneration Directorate is prepared to deliver this programme effectively on cost and time.						N/A	N/A	A/0
ickness a	osence resu	lts												n plans. A Sickness absence workshop was held with the Management stages and triggers	N/A	N/A	R/A	R/J
eighbourh	ood Service	es (NS) Tran	sformation		bourhood Services (NS) Transformation The NS model is at early stages engagement.						ange. A more robust long-term approach needs to be established that generates ongoing improvement, culture change, and public						N/A	A/

DIRECTORATE: Communities, Housing and Customer Services (Page 1 of 2)	DIRECTOR: Sarah McGill	NUMBER OF EMPLOYEES (F

TE): 1080

#### **IMPROVEMENT OBJECTIVE: 1.3 - Adult learners achieve their potential** DIRECTORATE SUMMARY OF PROGRESS:

Total enrolments within Adult Community Learning were 6.408, which is up from 5.825 on the previous year. The achievement of a 94% Success Rate for Adult Community Learners is an excellent result and continues the year on year improvement. The Learning for Work programme has seen a rise in priority learners, an increase from 1866 last year to 1910 for 2016-17. This demonstrates continued excellent partnership working with Job Centre Plus and Communities First in reaching the most in need category of learners. The Into Work Advice Service have worked with over 100 employers to secure guaranteed interviews for clients and to support local and central jobs fairs run by the team. Recently the team carried out a jobs fair at Charles Street Job Centre with just over 1200 job seekers attending. The event was also attended by 21 employers including Admiral, Reed, Cardiff Bus and McDonalds with 8 employers also offering apprenticeships. The Into Work team has also worked closely with other partners throughout the year to help over 40,000 clients in 13 locations throughout the city in 'drop in' job clubs. Nearly 1,500 adults have achieved an accredited gualification and at least 300 clients have been supported back into work. At the end of the year there were 74 people currently volunteering with Into Work Services. Through the Cardiff Communities First, Communities for Work and Cardiff Lift Programme a total of 550 job outcomes were achieved.

**DIRECTORATE DASHBOARD Q4** 

MEASURES	16-17 YE RESULT	16-17 YE TARGET	16-17 Q3 RESULT	15-16 YE RESULT	COMMITMENTS	Q1	Q2	Q3	Q4
(CP) Maintain the success rate at or above the Adult Community Learning National Comparator (Cardiff specific return)	94%	83%	N/A	87%	Increase the number of courses for priority learners in Communities First areas by March 2017, ensuring an increase in enrolment, retention and attainment which leads to an increase in the	A/G	G	G	G
(CP) Percentage of Into Work Service users who feel more 'job ready' as a result of completing a work preparation course	100%	>90%	100%	98%	overall success rate for learners.	A/G	6	9	G
(DP) Number of individuals assisted through Into Work Services	42,579	41,000	30,855	40,005	By March 2017, the Into Work service will: i) Offer taster sessions in different employment sectors, ii) Hold two major Jobs Fairs in collaboration with partner agencies, iii) Hold guaranteed interview events in community buildings across the city, and iv) Put together an employment offer which provides sourcing, training, shortlisting, and assistance in interview process to employees for organisations.	G	G	G	G

## IMPROVEMENT OBJECTIVE: 2.1 - People at risk in Cardiff are safeguarded

DIRECTORATE SUMMARY OF PROGRESS:

Cardiff Royal Infirmary has been identified and agreed as the location for the Integrated Domestic Violence Service. The date for the procurement of the new service has been extended due to the complexity of the work involved. A new timetable has been agreed with Cabinet support and a dedicated resource to manage the project will shortly be in place.

MEASURES	16-17 YE RESULT	16-17 YE TARGET	16-17 Q3 RESULT	15-16 YE RESULT	COMMITMENTS	Q1	Q2	Q3	Q4
None					Implement a fully re-commissioned domestic violence support service to meet the requirements of new legislation, which ensures more integrated provision by March 2017.	G	G	G	G

#### IMPROVEMENT OBJECTIVE: 2.2 - People in Cardiff have access to good quality housing

#### DIRECTORATE SUMMARY OF PROGRESS:

Through the Housing Partnering Scheme work has started on both Braunton/Clevedon and Willowbrook West. In all, five Phase 1 sites have been granted planning permission with a timetable for the other five agreed. The project has been re-branded as Cardiff Living and the website has been launched. The Ministry of Defence site at Caldicot Road has been purchased and architects appointed to undertake the planning drawings and submit planning. In the promotion of Rent Smart Wales, local authorities have been trained in the use of the enforcement module and each local authority has been formally issued with the consent required to implement and enforce the legislation locally. Enforcement cases are being investigated and processes refined in light of experience. Good progress has been made regarding the management of accommodation used by Homelessness Services, and this work will continue with the appointment of the new Accommodation & Support Manager. The Rough Sleeper Strategy has been approved at Cabinet and work has commenced on the action plan required. The effectiveness of a Housing First model is being considered to address the increase in rough sleepers.

MEASURES	16-17 YE RESULT	16-17 YE TARGET	16-17 Q3 RESULT	15-16 YE RESULT	COMMITMENTS	Q1	Q2	Q3	Q4
(CP) Percentage of Commercial Landlord Agents licensed with Rent Smart Wales (cumulative)	66%	20%	108%	NEW	Deliver circa 1500 new homes for Cardiff through the Housing Partnering Scheme as part of a	G	C	0	6
(CP) Additional weekly benefit awarded to clients of the City Centre Advice Team	£11,995,475	£6m	£8,733,556	NEW	phased approach by 2024, 40% of which will be affordable housing.	G	G	G	6
(CP) Number of customers supported and assisted with their claims for Universal Credit	681	400	541	NEW	Develop a robust 5-year plan to maximise the delivery of new affordable housing units across Cardiff to help tackle housing need of all types, whilst ensuring the need is addressed across all	G	G	G	6
(CP) Number of Landlords in Wales registered with Rent Smart Wales	74,168	26,000	68,563	NEW	delivery methods, including Section 106 developer contributions, windfall sites and Registered Social Landlord and council house building programmes.	U	U	0	Ŭ
(DP)The average number of calendar days taken to let lettable units of permanent accommodation during the financial year	75.7 (Q4 65.7)	Q1 - 80 Q2 - 70 Q3 - 65 Q4 - 60	78	94.06	Promote the Rent Smart Wales service to communicate the new requirements on landlords and agents, and review related processes in preparation for the implementation of the enforcement provisions in November 2016.	G	A/G	G	G
					Continue to work with partners to mitigate the impact of the welfare reform changes and to ensure that those affected still have access to good quality housing.	G	G	G	G
(CP) Percentage of interventions provided by the outreach service within 3 working days of a report of rough sleeping	100%	90%	100%	NEW	Review the management of accommodation used by Homelessness Services by March 2017.	G	G	G	G
······································					Through working in partnership, engage with Rough Sleepers in the city to support them to find suitable accommodation.	G	G	G	G

N

ALL

FOR

**1. BETTER EDUCATION AND SKILLS** 

#### CABINET MEMBERS: Cllrs Elsmore, De'Ath, Bradbury, Hinchey, Derbyshire & Bale

										DIR	ECTORATE	DASHBOA	ARD Q4						
DIRI	ECTORATE:	Commur	nities, Housin	ng and Cu	stomer Se	rvices (Page	2 of 2)	DIRE	ECTOR: S	arah McGi	II NUM	BER OF E	MPLOYEES	S (FTE): 1080	CABINET MEMBERS: Clirs Elsmore, De'Ath, Br	adbury, Hi	nchey, De	rbyshire &	Bale
VULNERABLE PEOPLE	DIRECTORA Preventative S included £4.3 review of the consultation, address the g recommission	TE SUMM/ Services ha million in e process reg gaps were i japs. The M ned Generic	extra income. 88 garding Delaye identified in gar leals on Wheel	RESS: rogress this 8% of clients d Transfer o rdening, dorr s service wil port Services	year, includi s felt the serv f Care (DeTo nestic suppo I be re-launc s, resulting in	ng a 25% incre vice improved t oC) has identifi rt and shoppin ched during Q1	ase in peopl heir quality o ed a need fo g. We are de of 2017-18 a	e being dea f life. Disat a housing veloping a s part of T	alt with at Fi bled Facilitie strategy to number of j elecare and	es achieved a meet currer partnership o d 24/7 servic	an average of nt, and drive fu options with A es, providing	200 days to iture need. ge Connects an improved	o deliver a Dis This will now f s, Care and R I and redevelo	sabled Facilities Gra form part of a worki Repair, and Spice tir oped service; Telec	dependent Living Service completed 3,275 visits identifying ant, a significant achievement reducing from 247 in 2015-1 ng programme for DeToc operational group, linking back ir ne banking, which are aimed at working with existing or cre are continues to develop their offer to help people remain s her legislation and providing a service that assists with our	6 and below t to the whole ating new co safe in their o	he 220 targe housing rev mmunity gro wn homes. \$	et set for the iew. From cl oups and vol Supporting F	i year. The lient unteers to People
			MEAS	SURES			16-17 YE RESUL		6-17 YE RGET I	16-17 Q3 RESULT	15-16 YE RESULT				COMMITMENTS	Q1	Q2	Q3	Q4
SUPPORTING	(CP) Percentage of new service requests to be managed within Independent Living Services (ILS) as opposed to Social Care       62% (Q4 72%)       40%       57.00%       NEW       Promote and increase the number of adults using the new First Point of Contact Service to an information and signposting to enable them to remain independent in their community and to a gateway to accessing advice and assistance         (DP) The average number of days taken to deliver a Disabled Facilities Grant       200 (Q4 186)       220       213       247       Promote and increase the number of adults using the new First Point of Contact Service to an information and signposting to enable them to remain independent in their community and to a gateway to accessing advice and assistance										em to remain independent in their community and to act as tance	G	G	A/G	G				
6											G	G	G	G					
ป <b>ติเชิญ</b> หหเทด together to transform services	MPROVEMENT OBJECTIVE: 4.1 Communities and partners are actively involved in the design, delivery and improvement of highly-valued services         DIRECTORATE SUMMARY OF PROGRES: The successful Community Hubs programme continues to grow and in 2016-17 three new Community Hubs opened. The latest was Llandaff North Hub, which opened to the public in Januar city providing advice and support tailored to the local community. The City Centre Hub provides specialised advice services to clients from all over the city. Work is progressing on the Powerhouse Hub with a revised completion date in MMellons Hub extension, with a projected start in May. Plans have also been agreed for Llanishen Hub. Regarding the SAP CRM model, code improvements have been implemented to the core processes and are under evaluation. Housin and is currently undergoing live testing. The project remains in Global Escalation status.         MEASURES       16-17 YE RESULT       16-17 YE RESULT       16-17 YE RESULT       Progress the agreed Community Hubs development programme by delivering new Hubs in: i) met my requirements/l got what I needed"       COMMITMENTS         (CP) Percentage of customers who agreed with the statement "Overall the Hub met my requirements/l got what I needed"       71       40       55       67       71       Progress the agreed Community Hubs development programme by delivering new Hubs in: i) Ianedeym by December 2016, ii) Llanedeym by 2016         (CP) The number of visitors to Libraries and Hubs across the City       3,241,038       3,000,000       1,839,464       3,068,228       Implement phases 2 and 3 of the Customer Relationship Management (CRM)									Powerhouse Hub with a revised completion date in May. A of the core processes and are under evaluation. Housing Report COMMITMENTS evelopment programme by delivering new Hubs in: i) ber 2016, iii) Llanedeyrn by December 2016, iv) Llandaff lans for Llanishen and St Mellons Phase 2 Hubs by July	contractor has	s been appo	inted for the	St					
320	CORPORATE		(11)	PROC		INST CP CON		_			INST DIRECT		ISINESS		KEY ACHIEVEMENTS (GOOD NEWS AND		.e)		
O RAG	Red	Amber	Green	RAG	Red		Amber /	Green	RAG	Red	ACTIONS (5	3) Amber /	Green	Our Libraries and H	lubs continue to be hugely successful with over 3.2 million visits		•	arly 220,000 (	extra
Q1	<mark>% (No)</mark> 8% (1)	<mark>% (No)</mark> 0% (0)	% (No) 92% (10)	Q1	0% (0)	Amber           7.5% (1)	Green	5% (11)	Q1	0% (0)	Amber 4% (2)	<b>Green</b> 9% (5)	87% (46)	At the end of 2016-	ast year and is the highest footfall in Wales, as well as achieving 17, 0.99% of our housing stock was vacant, which is the best ye ge of initiatives including the quick turnaround process and impro-	ar end result fo	r 5 years. Th		erformance
Q2	0% (0)	0% (0)	100% (11)	Q2	0% (0)	7.5% (1)	15% (2) 77	.5% (10)	Q2	0% (0)	0% (0)	11% (6)	80% (47)	structure. January calls taken and sim back office during	centre has achieved consecutive answer rate targets every mont was the busiest month for the Moving Traffic Contraventions serv- illar call volumes over 1500 for the other months in the quarter. C January as C2C continues to handle these calls efficiently. This y answered almost 700,000 calls during 2016-17.	vice since the s Only 34 cases in	cheme begain n total neede	n with just und d to be report	der 2000 red to the
Q3	0% (0)	0% (0)	100% (11)	Q3	0% (0)	7.5% (1)	15% (2) 77	.5% (10)	Q3	0% (0)	7.5% (4)	7.5% (4)	85% (45)	recognition process	<ul> <li>The Dementia Friendly Action Plan has been accepted by the A s to become a dementia friendly city. Dementia Friends training o empods have been utilised at Day Centres and Community Even a Central Library.</li> </ul>	f library staff is	underway wi	th a current c	ompletion
Q4	Welfare reform - As at 1st April, 725 benefit claims were capped and a wee									been prevented for 4 households affected by the cap, with 7 hou t arrears due to the benefit cap. 38 home visits have been made	seholds award	ed discretion	ary housing p	ayments to					
-	-		R DIRECTORA		ramont							MITIG	ATING ACTI	ONS		Q1	Q2	Q3	Q4
Commur	Communities First - The announcement from the Welsh Government Communities and Children Secretary on the potential ceasing of the Communities First Programme. Budgets for 2017-18 have been reduced by 30%. The outline plan will be submitted to Welsh Government by 31st March. A further detailed plan will be submitted by 3° May 2017.									N/A	R/A	R/A	A/G						
SAP CRM roll out The CRM project remains in Global Escalation status. SAP investigations have led to recommendations for significant code changes to be made which will be implemented and made live in the new year.									N/A	R/A	R	R							
Void turnaround times       The overall void turnaround time has further decreased in this quarter (average of 65.7 days compared to 101 days for Q4 2015-16). The quick turnaround project continues and 221 properties have been let through the project during 2016. This has also contributed to a decrease in the void rent loss of £507K in comparison with March 2016. At the end of 2016-17, 0.99% of our housing stock was vacant, which is the best year end result for 5 years. The excellent performance is a result of a rar of initiatives including the quick turnaround process and improved contractor performance.										ease in the void rent loss of £507K in comparison with r 5 years. The excellent performance is a result of a range	N/A	A/G	A/G	G					
Rent Smart Wales – The number of licences issued is below target 3; it is anticipated that this trend will continue and the target will be met.												N/A	A/G	A/G	A/G				
Commer (ARC)	cialisation – C	hallenging i	income targets	for the Alarr	m Receiving						ortnightly tean nd 2 of the new			itive pricing structur	e has been developed for services. This will enable the	N/A	N/A	A/G	A/G

					DIRECTORAT	E DASHBOARD Q4				
	DIRECTORATE: Economic Development (Page 1 of 2)	DIRECTOR:	Neil Hanrat	ity	NUM	BER OF EMPLOYEES (FTE): 925 CABINET MEMBERS: Clirs Bale	, Bradbury	y, Hinche	y	
JOBS	Council. Work is progressing on preparations for the Champions League Finals, the big Cardiff. The Social Media Marketing Award was won for work on the Choose Cardiff C	ed by the Cour ndon by CACI February 20 ggest sporting Campaign, wh	ncil and consi I a leading da 17, which is th g event in the ich promotes	ta consultancy ne largest joint world this year. the city as a de	in the Property working arrange . With an expec estination to visi		d attract te	ens of thou	sands of v	visitors to
TTER PAID	MEASURES	16-17 YE RESULT	16-17 YE TARGET	16-17 Q3 RESULT	15-16 YE RESULT	COMMITMENTS	Q1	Q2	Q3	Q4
AND BETTER	Sq. ft. of 'Grade A' office space committed for development in Cardiff (cumulative result)	317,732	150,000	285,070	316,211	Facilitate growth in the Financial and Professional Service sector by working with partners to deliver 300,000 square feet of Grade A office accommodation within the Cardiff Central Enterprise Zone by March 2018.	G	G	G	G
	New and safeguarded jobs in businesses supported by the Council, financially or otherwise (cumulative result)	1,290 2,025,000	500 2%	586	4,304	Deliver with partners a proposal to Central Government for a City Deal for Cardiff by March 2017, along with a subsequent programme for delivery. Implement a delivery strategy for regeneration of the city centre including progressing a planning application for	G	G	G	G
CREATING MORE	Number of overnight stays in Cardiff (calendar year)	(1.1%) 20,380,000	increase 2%	N/A N/A	2,003,000	a Multi-Purpose Arena by March 2017. Work with Cardiff University to deliver the masterplan for the Civic Centre heritage quarter including a detailed	G	G G	A/G G	A/G G
3. CREA	City Centre Footfall Retained Income For St David's Hall and New Theatre	(-0.7%) 43,500,000 £1,684,913	increase 40,000,000 £1,318,341	11,800,000 £543.879	40,000,000 £2,045,951	options appraisal for City Hall by March 2017 Develop Cardiff Bay as a creative industries cluster including a plan for the regeneration of the Mount Stuart Square heritage quarter and the continued development of the Cardiff Bay waterfront by March 2017.	G	G	G	G
e	Cardiff Castle Total Income GVA per capita (compared to UK average)	£3,436,402       £3,205,000       £734,592       £3,425,528         89.90%       71%       N/A       89.40%							G	G
			89.90%     71%     N/A     89.40%     Interplant of the waterion site by waterion site by waterion.       nat includes attractive public spaces and good supporting transport infrastructure							
	DIRECTORATE SUMMARY OF PROGRESS:									
		w hus intercha	ange. Site prer	naration works h	ave been progre	essed including the demolition of Marland House and the Wood Street NCP car park				
						essed including the demolition of Marland House and the Wood Street NCP car park.				
		w bus intercha 16-17 YE RESULT	ange. Site prep 16-17 YE TARGET	Daration works h 16-17 Q3 RESULT	15-16 YE RESULT	СОММІТМЕНТЯ	Q1	Q2	Q3	Q4
	Planning permission has been granted for a mixed use development including a ne MEASURES NONE IMPROVEMENT OBJECTIVE: 4.1: Communities and partners are actively invo	16-17 YE RESULT	16-17 YE TARGET	16-17 Q3 RESULT	15-16 YE RESULT	COMMITMENTS Work with partners to design and deliver a new transport interchange – including a new bus station – as part of a high quality gateway into the city by December 2017.	Q1 A/G	Q2 G	Q3 G	Q4 G
M SERVICES	Planning permission has been granted for a mixed use development including a net         MEASURES         NONE         IMPROVEMENT OBJECTIVE: 4.1: Communities and partners are actively invo         DIRECTORATE SUMMARY OF PROGRESS:         Service Improvement Plans have been developed to deliver the Commercialisation statutory obligations work across the Council's non-domestic building estate (includ point of contact in the Council to lead on all non-domestic property matters across the Building Services Frameworks, design, procurement and implementation of new te The new bulky recycling collection service (implemented end of November 2016) is A Re-use facility site has been identified. Negotiations regarding lease arrangement	16-17 YE RESULT	16-17 YE TARGET esign, deliver streams. Imple s) and also sto osstate. The pro upport the new ignificant volum g and should b	16-17 Q3 RESULT y and improver ementation inclu re relevant statu jects within this Corporate Lanc ne of requests for e concluded by	15-16 YE RESULT ment of highly v ides a new Statu utory obligation d programme inclu dlord function. or service. The ir the end of Quart	COMMITMENTS Work with partners to design and deliver a new transport interchange – including a new bus station – as part of a high quality gateway into the city by December 2017. alued services tory Obligations Management System (RAMIS), which has been procured and commissioned to establish a consist ocumentation. The Council has also commenced implementation of its Corporate Landlord Programme with the ob ude: centralisation of non-domestic property services; strengthening of the health and safety compliance function; p npact on tonnage is yet to be calculated, it is envisaged that this will have a positive impact on recycling tonnages.	A/G ent approa	G ach for the r creating a s	G manageme ingle and c	G ent of central
	Planning permission has been granted for a mixed use development including a net         MEASURES         NONE         IMPROVEMENT OBJECTIVE: 4.1: Communities and partners are actively invol         DIRECTORATE SUMMARY OF PROGRESS:         Service Improvement Plans have been developed to deliver the Commercialisation statutory obligations work across the Council's non-domestic building estate (include point of contact in the Council to lead on all non-domestic property matters across the Building Services Frameworks, design, procurement and implementation of new te The new bulky recycling collection service (implemented end of November 2016) is A Re-use facility site has been identified. Negotiations regarding lease arrangement A review of the HWRC strategy will be commissioned in March and is expected to representance of municipal waste collected by local authorities and prepared for	16-17 YE RESULT	16-17 YE TARGET esign, deliver streams. Imple s) and also sto sstate. The pro upport the new ignificant volur g and should b the end of Jur 16-17 YE TARGET	16-17 Q3 RESULT y and improver ementation inclu re relevant statu jects within this Corporate Lanc ne of requests for e concluded by ne. The review v 16-17 Q3	15-16 YE RESULT ment of highly v des a new Statu utory obligation d programme inclu dlord function. or service. The ir the end of Quart vill include an op	COMMITMENTS           Work with partners to design and deliver a new transport interchange – including a new bus station – as part of a high quality gateway into the city by December 2017.           alued services           tory Obligations Management System (RAMIS), which has been procured and commissioned to establish a consist ocumentation. The Council has also commenced implementation of its Corporate Landlord Programme with the objude: centralisation of non-domestic property services; strengthening of the health and safety compliance function; propert on tonnage is yet to be calculated, it is envisaged that this will have a positive impact on recycling tonnages. er 1 2017-18.           tions appraisal to increase HWRC capacity to deal with the anticipated increase in demand in the north of the city.	A/G ent approa jective of c rocuremen	G ach for the i creating a s at of the sec	G manageme ingle and c cond gener	G ent of central ration of
	Planning permission has been granted for a mixed use development including a ner         MEASURES         NONE         IMPROVEMENT OBJECTIVE: 4.1: Communities and partners are actively invol         DIRECTORATE SUMMARY OF PROGRESS:         Service Improvement Plans have been developed to deliver the Commercialisation statutory obligations work across the Council's non-domestic building estate (include point of contact in the Council to lead on all non-domestic property matters across the Building Services Frameworks, design, procurement and implementation of new te The new bulky recycling collection service (implemented end of November 2016) is A Re-use facility site has been identified. Negotiations regarding lease arrangement A review of the HWRC strategy will be commissioned in March and is expected to receive of the HWRC strategy will be commissioned in March and is expected to receive and/or recycled, including source segregated biowastes that are composted or treated biologically in another way	16-17 YE RESULT	16-17 YE TARGET esign, deliver streams. Imple s) and also sto sstate. The pro upport the new ignificant volur g and should b the end of Jur 16-17 YE TARGET 60.00%	16-17 Q3 RESULT y and improver ementation inclu re relevant statu jects within this Corporate Land ne of requests for e concluded by ne. The review v 16-17 Q3 RESULT	15-16 YE RESULT ment of highly v ides a new Statu itory obligation d programme includ dlord function. or service. The ir the end of Quart vill include an op 15-16 YE RESULT	COMMITMENTS           Work with partners to design and deliver a new transport interchange – including a new bus station – as part of a high quality gateway into the city by December 2017.           alued services           tory Obligations Management System (RAMIS), which has been procured and commissioned to establish a consist ocumentation. The Council has also commenced implementation of its Corporate Landlord Programme with the obrade: centralisation of non-domestic property services; strengthening of the health and safety compliance function; property and the is envisaged that this will have a positive impact on recycling tonnages. er 1 2017-18.           tions appraisal to increase HWRC capacity to deal with the anticipated increase in demand in the north of the city.           COMMITMENTS           Ensure the new approach to the delivery of infrastructure services, including Waste, Cleansing, Parks, Highways, Design, Fleet and Facilities Management services, is operational by March 2017.           Implement service changes for Cardiff to enable the Council to exceed its statutory recycling target (58%) by	A/G ent approa jective of c rocuremen Q1 G	G ach for the i creating a s it of the sec Q2 G	G manageme ingle and c cond gener	G ent of central ration of Q4 G
4. WORKING TOGETHER TO TRANSFORM SERVICES	Planning permission has been granted for a mixed use development including a net         MEASURES         NONE         IMPROVEMENT OBJECTIVE: 4.1: Communities and partners are actively invo         DIRECTORATE SUMMARY OF PROGRESS:         Service Improvement Plans have been developed to deliver the Commercialisation statutory obligations work across the Council's non-domestic building estate (includ point of contact in the Council to lead on all non-domestic property matters across to Building Services Frameworks, design, procurement and implementation of new te The new bulky recycling collection service (implemented end of November 2016) is A Re-use facility site has been identified. Negotiations regarding lease arrangement A review of the HWRC strategy will be commissioned in March and is expected to a MEASURES         The percentage of municipal waste collected by local authorities and prepared for reuse and/or recycled, including source segregated biowastes that are composted or treated biologically in another way         The percentage of municipal waste collected by local authorities sent to landfill         IMPROVEMENT OBJECTIVE: 4.3: The City of Cardiff Council makes use of for reuse and/or recycled, including source segregated biowastes that are composted or treated biologically in another way         The percentage of municipal waste collected by local authorities sent to landfill         IMPROVEMENT OBJECTIVE: 4.3: The City of Cardiff Council makes use of for DIRECTORATE SUMMARY OF PROGRESS:         The Council is on course to achieve the 5 year Corporate Property Strategy targets running costs (£3.3m), £8.8m reduction in maintenance backlog and £6m capital re A clear commercial strategy p	16-17 YE RESULT Dived in the definition of the Council's estimated and the Council's estimated as internet of the council's estimated as the council as the council as the council's estimated as the council's estimated as the council's estimated as the council as the counci	16-17 YE TARGET esign, deliver streams. Imple s) and also sto estate. The pro- upport the new gnificant volur g and should b the end of Jur 16-17 YE TARGET 60.00% Below 25% er, buildings . Throughout ti s less than targivestment esta ational building	16-17 Q3 RESULT y and improver ementation inclu re relevant statu jects within this corporate Lanc ne of requests for e concluded by ne. The review w 16-17 Q3 RESULT 58.29% 1.50% he year, key trans get due to a dela ite. This aims to gs across the est 16-17	15-16 YE RESULT ment of highly v des a new Statu utory obligation d programme inclu lord function. or service. The ir the end of Quart vill include an op 15-16 YE RESULT 58.17% 7.51% 7.51%	COMMITMENTS           Work with partners to design and deliver a new transport interchange – including a new bus station – as part of a high quality gateway into the city by December 2017.           alued services           tory Obligations Management System (RAMIS), which has been procured and commissioned to establish a consist ocumentation. The Council has also commenced implementation of its Corporate Landlord Programme with the ob ude: centralisation of non-domestic property services; strengthening of the health and safety compliance function; propact on tonnage is yet to be calculated, it is envisaged that this will have a positive impact on recycling tonnages. er 1 2017-18.           Itons appraisal to increase HWRC capacity to deal with the anticipated increase in demand in the north of the city.           COMMITMENTS           Ensure the new approach to the delivery of infrastructure services, including Waste, Cleansing, Parks, Highways, Design, Fleet and Facilities Management services, is operational by March 2017.           Implement service changes for Cardiff to enable the Council to exceed its statutory recycling target (58%) by March 2017.           In line with the agreed commercialisation strategy, develop and implement a continuing programme of specific commercial opportunities to commence by October 2016.           inquishments have been completed leading to the following CAMP achievements for 2016-17 - 7.9% reduction in 0 enhill and 28 The Parade, these will now be realised as part of the 2017-18 programme.           inquishments needs and surplus requirements now and in the future to help us reach our objective of fewer I	A/G ent approa jective of c rocuremen Q1 G A/G A/G GIA (617,59 d meetings out better b	G ach for the preating a s at of the sec Q2 G A/G G 23 sqft), 9.2 s are taking wildings. Th	G manageme ingle and c cond gener Q3 G A/G G 2% reduction place to mis analysis	G ent of central ration of Q4 G G G G on in nanage s of
WORKING TOGETHER TO TRANSFORM	Planning permission has been granted for a mixed use development including a nemerical strategy plan have been granted for a mixed use development including a nemerical strategy plan have been developed to deliver the Commercialisation statutory obligations work across the Council's non-domestic building estate (includ point of contact in the Council to lead on all non-domestic property matters across the Building Services Frameworks, design, procurement and implementation of new te The new bulky recycling collection service (implemented end of November 2016) is A Re-use facility site has been identified. Negotiations regarding lease arrangement A review of the HWRC strategy will be commissioned in March and is expected to recomposted or treated biologically in another way         The percentage of municipal waste collected by local authorities and prepared for reuse and/or recycled, including source segregated biowastes that are composted or treated biologically in another way         The percentage of municipal waste collected by local authorities sent to landfill         IMPROVEMENT OBJECTIVE: 4.3: The City of Cardiff Council makes use of feder and prepared for reuse and/or recycled, including source segregated biowastes that are composted or treated biologically in another way         The percentage of municipal waste collected by local authorities sent to landfill         IMPROVEMENT OBJECTIVE: 4.3: The City of Cardiff Council makes use of feder of DIRECTORATE SUMMARY OF PROGRESS:         The Council is on course to achieve the 5 year Corporate Property Strategy targets running costs (£3.3m), £8.8m reduction in maintenance backlog and £6m capital re A clear commercial strategy plan and targets.         Close collaboration with other Council departments will enable further analysis of the council d	16-17 YE RESULT	16-17 YE TARGET esign, deliver streams. Imple s) and also sto sestate. The pro upport the new ignificant volur g and should b the end of Jur 16-17 YE TARGET 60.00% Below 25% er, buildings . Throughout ti s less than tar westment esta ational building	16-17 Q3 RESULT y and improver ementation inclu re relevant statu jects within this corporate Lanc ne of requests for e concluded by ne. The review w 16-17 Q3 RESULT 58.29% 1.50% he year, key tran get due to a dela ite. This aims to gs across the est	15-16 YE RESULT ment of highly v des a new Statu utory obligation d programme inclu dord function. or service. The ir the end of Quart vill include an op 15-16 YE RESULT 58.17% 7.51%	COMMITMENTS         Work with partners to design and deliver a new transport interchange – including a new bus station – as part of a high quality gateway into the city by December 2017.         alued services         tory Obligations Management System (RAMIS), which has been procured and commissioned to establish a consist occumentation. The Council has also commenced implementation of its Corporate Landlord Programme with the ob ide: centralisation of non-domestic property services; strengthening of the health and safety compliance function; propert on tonnage is yet to be calculated, it is envisaged that this will have a positive impact on recycling tonnages. er 1 2017-18.         Itons appraisal to increase HWRC capacity to deal with the anticipated increase in demand in the north of the city.         COMMITMENTS         Ensure the new approach to the delivery of infrastructure services, including Waste, Cleansing, Parks, Highways, Design, Fleet and Facilities Management services, is operational by March 2017.         Implement service changes for Cardiff to enable the Council to exceed its statutory recycling target (58%) by March 2017.         In line with the agreed commercialisation strategy, develop and implement a continuing programme of specific commercial opportunities to commerce by October 2016.         inquishments have been completed leading to the following CAMP achievements for 2016-17 - 7.9% reduction in 0 enhill and 28 The Parade, these will now be realised as part of the 2017-18 programme.         nagement and rental income yield of the investment estate going forward. Regular monthly Investment Estate Boain	A/G ent approa jective of c rocuremen Q1 G A/G A/G GIA (617,55 d meetings	G ach for the I creating a s at of the sec Q2 G A/G G 93 sqft), 9.2 s are taking	G manageme ingle and c cond gener Q3 G A/G G % reduction place to m	G       G       ent of central ration of       ration of       G       G       G       G       G       G       on in       nanage

	DIRECTORATE DASHBOARD Q4 DIRECTORATE: Economic Development (Page 2 of 2) DIRECTOR: Neil Hanratty NUMBER OF EMPLOYEES (FTE): 925 CABINET MEMBERS: Clirs Bale, E																	
	DIRECTO	DRATE: Ec	onomic Dev	elopment (	Page 2 of 2	2)	DIREC	CTOR: Neil H	lanratty		NUN	IBER OF EN	IPLOYEES	(FTE): 925 CABINET MEMBERS: Clirs Bale	e, Bradbu	y, Hinche	у	
CORPO	RATE PLAN	Pls - 2 resu	Its pending	F	ROGRESS	AGAINST CP	COMMITME	NTS	PRO	GRESS AG	AINST DIREC		SINESS	KEY ACHIEVEMENTS (GOOD NEWS AND SUCC	ESSES)			
RAG	Red	Amber	Green	RAG	Red	Red / Amber	Amber / Green	Green	RAG	Red	Red / Amber	Amber / Green	Green	Central Square regeneration continuing at pace including planning permission secured regeneration secured.	d for bus st	ation. Dumb	alls Road	
Q1																		
Q2														d Bute Stre	et Station.			
Q3	Commercial Services have now added the Motorpoint Arena to our growing portfolio of c												f customers	which inclu	ude contrac	ts such as		
Q4	33% (3)	0%	67% (6)	Q4	0	0	9% (1)	91% (10)	Q4	0	0	22% (2)	78% (7)	The Commercial Services team have held proactive workshops on essential skills and attended. 61 members of staff have completed Essential Skills screening. This will enc staff and aims to dispel fears over recruitment. The two apprentice posts that have bee recruited and will start soon.	courage car	eer develop	ment in ou	r frontline
		OTHE	R KEY CHALLE	ENGES FOR	DIRECTORA	ſE							MIT	FIGATING ACTIONS	Q1	Q2	Q3	Q4
Funding c	options to deli	iver key infra	structure proje	ects such as	the Indoor A	rena		Developr	ment of a bu	siness case	and discussion	ons taking pla	ce with Welsh	n Government			A/G	A/G
Commen	ce implement	tation of the C	Corporate Land	dlord Model							rogramme an	d incorporate	the new tech	nology to assist in improving the scheduling, commissioning, monitoring and auditing of			R/A	R/A
•	ward options for the modernisation of the arts venues to help increase income and ensure that Deliver porposed staff restructuring proposals and secure advice on trust model															A/G	A/G	
Achieve s	tatutory recyc	Compete in the marketplace         Deliver porposed staff restructuring proposals and secure advice on trust model           tatutory recycling waste targets         Complete new Lamby Way HWRC. New markets for carpets and matresses is being tendered and will be awarded in Quarter 1 of 2017-18.																A/G

				DIRECTOR	ATE DASHE	SOARD Q4				
DIRECTORATE: Education and Lifelong Learning	g (Page 1 of 2)	DIRECT	OR: Nick Batchelar			NUMBER OF EMPLOYEES (FTE): 590	CABINET MEMBER: Clir Me	erry		
IMPROVEMENT OBJECTIVE: 1.1: Every Cardiff School DIRECTORATE SUMMARY OF PROGRESS: School Performance – Summary of progress 2016-17 in-year returns show that improved outco March 2016. The number of schools requiring red level of suppi The performance of eligible for Free School Meals At Key Stage 4 in the Level 2+ threshold (5 GCSE the first time. There continues to be a strong emphasis and shar Over twenty professional learning hubs provide de There has been good progress with the joint worki There has been good progress in further developin Person Centered Planning to support Additional le Work is ongoing to identify a benchmark level for a School Performance – Issues/Mitigating Action Schools Challenge Cymru funding has ceased, an Consortium, has re-focused attainment interventio Expected outcomes in the Level 2 (5 GCSEs A*-C A*-C including English/Welsh first language and M outcomes at the end of Key Stage 2 are currently The attainment of pupils on the Junior Apprentices There is still much work to be done to improve out Alternative models are being considered following School Organisation, Access and Planning – S The construction of Eastern High is progressing w start of May. Planning has been approved for the new schools of There has been a slight increase in the percentage 76.73% (2016-17) (Secondary). The consultation on co-ordinated admissions has School Organisation, Access and Planning – Is Changes are being made to the management of th that will be carried out in all schools. The Band B stakeholder reference group have me Performance, Resources and Services – Summ The overall budget monitoring position is expected	is a good school is a good school ornes are expected in the ort decreased from 10 is (eFSM) pupils has imp is A*-C including Englisi red commitment to deve evelopmental programm ing model to support sci- ng relationships with He earning Needs (ALN) Re- schools ICT infastructur ins/Next Steps od the three lowest performs ing collected. Ships programme will be it comes for pupils education on Summary of progress rell and the joint commit for Gabalfa Primary and e of parents who receive been undertaken and is sues/Mitigating Actio he ageing school estate et and the draft submiss mary of progress	minority of se a January 2016 roved and the //Welsh first la loping the cap es and suppor iools with pupi alth, Children's form and a pild e and resource rom early exar en compared t cause of the c evaluated in t ed other than specialist prov ee for governa Ysgol Glan Co ed their first pro- to proceed win s/Next Steps with many bu on is planned	econdary schools caus 6 to 6 in January 2017 gap in attainment is s anguage and Maths), f bacity of schools to lead t provision aligned to ils who have challengi s Services and other p ot for pupils transitionite e needs to enable the ary schools, two of wh mination entry and oth to March 2016. This is change in qualification the summer. at school (EOTAS) ar vision for pupils to red ance with Cardiff and <sup>1</sup> eubal and the projects eference of school in the five of the seven ac s idlings suffering from for September. rnance arrangements	7. There has b maller in Card inal 2015-16 r ad and suppor regional need ng behaviour. bartners to pro ing from nurse introduction o iich are federa because ther because ther s that count to ad Children wh uce fixed term Vale college is a are due to go the first round mission autho a longstanding have been pu	een a decrea liff across all esults show of t their own in mote a single ry settings is f the Digital ( hted, remain in ts. e is now a ca owards the m no are Looke e exclusions i s well-establis o to tender at of allocation prities to take g lack of inve	4. In Cardiff schools overall, outcomes in the Level 1 threshol se in the number of Governor vacancies, from 8.78% in 2014 of the key stages when compared to Wales. eFSM pupils' performance improved by 7.1ppt, reducing the g approach to assessment, planning and provision to meet Ac currently being developed. Competence Framework. In the Estyn category 'Special Measures'. The local authority up on BTEC and other alternative qualifications contributing to easure. The consortium are continuing to provide guidance a d After (CLA). Plans are being implemented to improve trackin in primary schools, which increased from 9.16 days per 1000 p shed. The design of the new Cardiff West Community High So the end of April. is in both the primary and the secondary phase, from 86.01% part in the pilot.	d (5 GCSEs A*-G) are expected to improve whe -15 to 8.13% in 2015-16. yap in performance compared to non-FSM pupil the supported pathfinder schools, 66% have imp ditional Learning Needs. A training pack is beir has secured some additional funding and, in pact the Level 2 measure. Expected outcomes in the nd support to schools in line with these changes and, provision and targeted support for these gro pupils in 2015 to 9.38 days in 2016. chool is almost finalised and pre-planning subm in 2015-16 to 89.75% in 2016-17 (Primary) and	en comp ls to bell proved ir ng deve artnersh ne Level s. Exped pups. ission is 176.21% new pro	ow 30p n stand: loped fo ip with 2+ (5 ( cted s due at 6 (2015 operty s	opt for lards. for the GCSE at the 5-16) t
from delegated budgets. This will be complemented has already been delivered in some secondary sci <b>Performance, Resources and Services - Issues</b> There are further savings to be achieved in-year a	ed by an online portal. V hools. s/Mitigating Actions/Ne	York is ongoing xt Steps red to be ident	tified.			across all Cardiff schools. A pilot scheme has started in a C				
has already been delivered in some secondary sch Performance, Resources and Services - Issues There are further savings to be achieved in-year a	ed by an online portal. V hools. s/Mitigating Actions/Ne	Vork is ongoing xt Steps ed to be ident AC 15-16 YE		stated) 15-16 Q1			ardiff primary school to explore a biometric cash	hless pa	ay syste	
Has already been delivered in some secondary scip         Performance, Resources and Services - Issues         There are further savings to be achieved in-year a         Image: Measures         MEASURES         The percentage of pupils achieving Level 2+ threshold (5 dincluding a GCSE grade A*-C in English or Welsh first lang         Mathematics) at Key Stage 4 (CP & 2020)	ed by an online portal. V hools. s/Mitigating Actions/Ne and future savings will no 15-16 YE RESUL GCSEs at A*-C, guage and 62.50%	Vork is ongoing xt Steps ed to be ident AC 15-16 YE	tified. ADEMIC YEAR (Unless 15-16 Q3 Q2	stated) 15-16 Q1	14-15 YE	across all Cardiff schools. A pilot scheme has started in a C	ardiff primary school to explore a biometric cash	Q1 (	ay syste	.3 Q
has already been delivered in some secondary sci Performance, Resources and Services - Issues There are further savings to be achieved in-year a MEASURES The percentage of pupils achieving Level 2+ threshold (5 0 including a GCSE grade A*-C in English or Welsh first lang	ed by an online portal. V hools. s/Mitigating Actions/Ne and future savings will ne 15-16 YE RESUL GCSEs at A*-C, guage and 62.50% reshold at Key 39.30%	Vork is ongoing xt Steps led to be ident AC 15-16 YE TARGET 65.00% 45.45%	tified. ADEMIC YEAR (Unless 15-16 Q3 Q2	stated) 15-16 Q1	14-15 YE RESULT 59.30% 32.23%	commitments	ardiff primary school to explore a biometric cash	Q1 ( G	ay syste	em, th
Has already been delivered in some secondary sci         Performance, Resources and Services - Issues         There are further savings to be achieved in-year a         MEASURES         The percentage of pupils achieving Level 2+ threshold (5 dincluding a GCSE grade A*-C in English or Welsh first lang         Mathematics) at Key Stage 4 (CP & 2020)         The percentage of eFSM pupils achieving the Level 2+ threshold (5 dincluding the grade of efsm pupils achieving the Level 2+ threshold (5 dincluding the grade of efsm pupils achieving the Level 2+ threshold (5 dincluding the grade of pupils achieving Level 2 threshold (5 dincluding the grade of pupils achieving Level 2 threshold (5 dincluding the grade of pupils achieving Level 1 threshold (5 dincluding the grade of pupils achieving Level 1 threshold (5 dincluding the grade of pupils achieving Level 1 threshold (5 dincluding the grade of pupils achieving Level 1 threshold (5 dincluding the grade of pupils achieving Level 1 threshold (5 dincluding the grade of pupils achieving Level 1 threshold (5 dincluding the grade of pupils achieving Level 1 threshold (5 dincluding the grade of pupils achieving Level 1 threshold (5 dincluding the grade of pupils achieving Level 1 threshold (5 dincluding the grade of pupils achieving Level 1 threshold (5 dincluding the grade of pupils achieving Level 1 threshold (5 dincluding the grade of pupils achieving Level 1 threshold (5 dincluding the grade of pupils achieving Level 1 threshold (5 dincluding the grade of pupils achieving Level 1 threshold (5 dincluding the grade of pupils achieving Level 1 threshold (5 dincluding the grade of pupils achieving Level 1 threshold (5 dincluding the grade of pupils achieving Level 1 threshold (5 dincluding the grade of pupils achieving Level 1 threshold (5 dincluding the grade of pupils achieving Level 1 t	ed by an online portal. V hools. 5/Mitigating Actions/Ne and future savings will no 15-16 YE RESUL GCSEs at A*-C, guage and 62.50% reshold at Key 39.30% CSEs at A*- C) 84.30%	Vork is ongoing xt Steps ed to be ident AC 15-16 YE TARGET 65.00%	tified. ADEMIC YEAR (Unless 15-16 Q3 Q2	stated) 15-16 Q1	14-15 YE RESULT 59.30%	Deliver the Schools Organisation Programme including the completion Commitments Deliver the development of a regional 'Central South Wales net September 2017, focused on improvements in the quality of leadersh	ardiff primary school to explore a biometric cash s n of Band A investment projects by 31 March 2019 tworked learning community', run by schools for ip, teaching and learning	Q1 ( G G	Q2 Q: G G G G	em, th 13 Q G G
Has already been delivered in some secondary sci         Performance, Resources and Services - Issues         There are further savings to be achieved in-year a         MEASURES         The percentage of pupils achieving Level 2+ threshold (5 dincluding a GCSE grade A*-C in English or Welsh first lang         Mathematics) at Key Stage 4 (CP & 2020)         The percentage of eFSM pupils achieving the Level 2+ threshold (5 dincluding the GCSE grade A*-C in English or Welsh first lang         Mathematics) at Key Stage 4 (CP & 2020)         The percentage of eFSM pupils achieving the Level 2+ threshold (5 dincluding the GCSE)         The percentage of pupils achieving Level 2 threshold (5 dincluding the GCSE)         The percentage of pupils achieving Level 2 threshold (5 dincluding the GCSE)         The percentage of pupils achieving Level 2 threshold (5 dincluding the GCSE)         The percentage of pupils achieving Level 2 threshold (5 dincluding the GCSE)         The percentage of pupils achieving Level 2 threshold (5 dincluding the GCSE)         The percentage of pupils achieving Level 2 threshold (5 dincluding the GCSE)         The percentage of pupils achieving Level 2 threshold (5 dincluding the GCSE)         The percentage of pupils achieving Level 2 threshold (5 dincluding the GCSE)	ed by an online portal. V hools. 5/Mitigating Actions/Ne and future savings will no 15-16 YE RESUL GCSEs at A*-C, guage and 62.50% reshold at Key 39.30% CSEs at A*- C) 84.30%	Vork is ongoing xt Steps ed to be ident AC 15-16 YE TARGET 65.00% 45.45% 87.08%	tified. ADEMIC YEAR (Unless 15-16 Q3 Q2	stated) 15-16 Q1	14-15 YE RESULT 59.30% 32.23% 81.06%	COMMITMENTS	ardiff primary school to explore a biometric cash n of Band A investment projects by 31 March 2019 tworked learning community', run by schools for ip, teaching and learning	Q1 ( G G	Q2 Q: G G G G	em, th 13 Q G G
Has already been delivered in some secondary scipering for the secondary secondary scipering for the secondary	ed by an online portal. V hools. 5/Mitigating Actions/Ne and future savings will no 5/Mitigating Actions/Ne ator at the end of dation Phase 88.90%	Vork is ongoing xt Steps ed to be ident AC 15-16 YE TARGET 65.00% 45.45% 87.08% 97.81%	tified. ADEMIC YEAR (Unless 15-16 Q3 Q2	stated) 15-16 Q1	14-15 YE RESULT 59.30% 32.23% 81.06% 92.15%	COMMITMENTS Deliver the Schools Organisation Programme including the completion Contribute to the development of a regional 'Central South Wales nei September 2017, focused on improvements in the quality of leadersh Implement the requirements of the new curriculum for Wales - 'Succe the introduction of the Digital Competence Framework in all Cardiff so Implement the new strategy framework for supporting children and yo	ardiff primary school to explore a biometric cash n of Band A investment projects by 31 March 2019 tworked learning community', run by schools for ip, teaching and learning essful Futures'- by September 2021, commencing with chools by September 2016	Q1   0     G   0     G   0     A/G   0	Q2 Q: G G G G	em, th 23 Q G C 4G A/
Has already been delivered in some secondary sciple         Performance, Resources and Services - Issues         There are further savings to be achieved in-year a         Image: The percentage of pupils achieving Level 2+ threshold (5 discluding a GCSE grade A*-C in English or Welsh first lang         Mathematics) at Key Stage 4 (CP & 2020)         The percentage of eFSM pupils achieving the Level 2+ threshold (5 Gister and the second achieving Level 2 threshold (5 Gister achieving Level 1 threshold (5 Gister achieving Level 1 threshold (5 Gister achieving Level 1 threshold (5 Gister achieving Level 3 (CP)         The percentage of pupils achieving the Core Subject Indication (2020)         The percentage of pupils achieving outcome 5 in the Found Outcome Indicator (2020)         The percentage of pupils achieving the Core Subject Indication (2020)         The percentage of pupils achieving the Core Subject Indication (2020)         The percentage of pupils achieving the Core Subject Indication (2020)         The percentage of pupils achieving the Core Subject Indication (2020)         The percentage of pupils achieving the Core Subject Indication (2020)         The percentage of pupils achieving the Core Subject Indication (2020)         The percentage of pupils achieving the Core Subject Indication (2020)	ed by an online portal. V hools. <b>5/Mitigating Actions/Ne</b> and future savings will no <b>15-16</b> <b>YE</b> <b>RESUL</b> GCSEs at A*-C, guage and 62.50% reshold at Key 39.30% CSEs at A*- C) 84.30% CSEs at Grade 94.40% ator at the end of 86.60% idation Phase 88.90% ator at the end of 89.50%	Vork is ongoing xt Steps ed to be ident AC 15-16 YE TARGET 65.00% 45.45% 87.08% 97.81% 85.00%	tified. ADEMIC YEAR (Unless 15-16 Q3 Q2	stated) 15-16 Q1	14-15         YE           RESULT         59.30%           32.23%         81.06%           92.15%         83.40%	Deliver the Schools Organisation Programme including the completion Commitments Deliver the Schools Organisation Programme including the completion Contribute to the development of a regional 'Central South Wales nei September 2017, focused on improvements in the quality of leadersh Implement the requirements of the new curriculum for Wales - 'Succe the introduction of the Digital Competence Framework in all Cardiff so Implement the new strategy framework for supporting children and yo accordance with the legislative framework, by 2021	ardiff primary school to explore a biometric cash an of Band A investment projects by 31 March 2019 tworked learning community', run by schools for ip, teaching and learning essful Futures'- by September 2021, commencing with chools by September 2016 pung people with additional learning needs, in	Q1   Q     Q1   Q     G   Q     A/G   Q     Q   Q	ay system a c c c c c c c c c c c c c c c c c c c	is G Arr G Arr G G
Has already been delivered in some secondary sciple         Performance, Resources and Services - Issues         There are further savings to be achieved in-year a         Image: The percentage of pupils achieving Level 2+ threshold (5 dincluding a GCSE grade A*-C in English or Welsh first lang         Mathematics) at Key Stage 4 (CP & 2020)         The percentage of eFSM pupils achieving the Level 2+ threshold (5 dincluding 4 (CP & 2020)         The percentage of pupils achieving Level 2 threshold (5 dincluding 4 (CP & 2020)         The percentage of pupils achieving Level 2 threshold (5 dincluding 4 (CP))         The percentage of pupils achieving Level 1 threshold (5 dincluding 4 (CP))         The percentage of pupils achieving the Core Subject Indication (Key Stage 3 (CP))         The percentage of pupils achieving outcome 5 in the Fourion Outcome Indicator (2020)	ed by an online portal. V hools. <b>5/Mitigating Actions/Ne</b> and future savings will no <b>15-16</b> <b>YE</b> <b>RESUL</b> GCSEs at A*-C, guage and CSEs at A*-C) 84.30% CSEs at Grade 94.40% ator at the end of dation Phase 88.90% ator at the end of 89.50%	Vork is ongoing xt Steps ed to be ident AC 15-16 YE TARGET 65.00% 45.45% 87.08% 97.81% 85.00% 86.00%	tified. ADEMIC YEAR (Unless 15-16 Q3 Q2	stated) 15-16 Q1	14-15         YE           RESULT         59.30%           32.23%         81.06%           92.15%         83.40%           86.73%	COMMITMENTS Deliver the Schools Organisation Programme including the completion Contribute to the development of a regional 'Central South Wales nei September 2017, focused on improvements in the quality of leadersh Implement the requirements of the new curriculum for Wales - 'Succe the introduction of the Digital Competence Framework in all Cardiff so Implement the new strategy framework for supporting children and yo accordance with the legislative framework, by 2021 Turn around the performance of the minority of Secondary Schools th	ardiff primary school to explore a biometric cash an of Band A investment projects by 31 March 2019 tworked learning community', run by schools for ip, teaching and learning essful Futures'- by September 2021, commencing with chools by September 2016 pung people with additional learning needs, in hat are causing concern by July 2018	Q1   Q     Q1   Q     G   Q     A/G   Q     Q   Q	Q2 Q: G G G A/C	is C A G A G A G A
Has already been delivered in some secondary sciperformance, Resources and Services - Issues         Performance, Resources and Services - Issues         There are further savings to be achieved in-year a         Image: The percentage of pupils achieving Level 2+ threshold (5 of including a GCSE grade A*-C in English or Welsh first lang         Mathematics) at Key Stage 4 (CP & 2020)         The percentage of eFSM pupils achieving the Level 2+ thr         Stage 4 (CP & 2020)         The percentage of pupils achieving Level 2 threshold (5 GC at Key Stage 4 (CP)         The percentage of pupils achieving Level 1 threshold (5 GC A-G) at Key Stage 4 (CP)         The percentage of pupils achieving the Core Subject Indicates         Key Stage 3 (CP)         The percentage of pupils achieving the Core Subject Indicates         Key Stage 2 (CP & 2020)         The percentage of pupils achieving the Core Subject Indicates         Key Stage 3 (CP)         The percentage of pupils achieving the Core Subject Indicates         Key Stage 2 (CP & 2020)         The percentage of pupils achieving the Core Subject Indicates         Key Stage 2 (CP & 2020)	ed by an online portal. V hools. <b>5/Mitigating Actions/Ne</b> and future savings will no <b>15-16</b> <b>YE</b> <b>RESUL</b> GCSEs at A*-C, guage and 62.50% reshold at Key 39.30% CSEs at A*- C) 84.30% CSEs at Grade 94.40% ator at the end of 86.60% idation Phase 88.90% ator at the end of 89.50%	Vork is ongoing xt Steps ed to be ident AC 15-16 YE TARGET 65.00% 45.45% 87.08% 97.81% 85.00% 86.00% 89.62%	tified. ADEMIC YEAR (Unless 15-16 Q3 Q2	stated) 15-16 Q1	14-15         YE           RESULT         59.30%           32.23%         81.06%           92.15%         83.40%           86.73%         87.76%	Deliver the Schools Organisation Programme including the completion Commitments Deliver the Schools Organisation Programme including the completion Contribute to the development of a regional 'Central South Wales nei September 2017, focused on improvements in the quality of leadersh Implement the requirements of the new curriculum for Wales - 'Succe the introduction of the Digital Competence Framework in all Cardiff so Implement the new strategy framework for supporting children and yo accordance with the legislative framework, by 2021	ardiff primary school to explore a biometric cash an of Band A investment projects by 31 March 2019 tworked learning community', run by schools for ip, teaching and learning essful Futures'- by September 2021, commencing with chools by September 2016 bung people with additional learning needs, in nat are causing concern by July 2018 and English, increasing capacity in teaching and	Q1     Q       Q1     Q       G     Q       A/G     Q       R/A     Q	ay system a c c c c c c c c c c c c c c c c c c c	is G G G G G A/G A/C A R/A

												DIRECT	ORATE DA	SHBOARD Q4						
	DIRECTO	RATE: Edu	cation and	Lifelong L	earning (F	Page 2 of 2	2)		DIREC	TOR: Nick Ba	atchelar			NUMBER OF EMPLOYEES (FTE): 590						
PEOPLE	Issues/Mitiga	TE SUMMAR overview an iting Actions	Y OF PROGE d timeline has /Next Steps:	RESS: been put tog	ether to eml	bed a Child I	- Rights base			over the next thr										
POR.									A	CADEMIC YEA	R (Unless sta	ted)								
2. SUPPORTING VULNERABLE PEOPLE			MEAS	SURES			1	5-16 YE SULT	15-16 YE TARGET	15-16 Q3 RESULT	15-16 Q2 RESULT	15-16 Q1 RESULT	14-15 YE RESUL							
			NC	ONE										Deliver a child friendly city						
BETTER PAID JOBS	DIRECTORA This year's Ye with the third 3 Significant pro • On 7th Decc • Over 40 em • Cardiff and V Without excep Issues/Mitiga	TE SUMMAR bar 11 NEET sector, work- ogress has be mber 2016, t bloyers attend /ale College btion, all parti titing Actions	Y OF PROGF figure for Card based learning een made sind he Council ho ded a follow u has collected es engaged ir v/Next Steps	RESS: diff is 3% (100 g providers a ce September osted an even p event on 14 input from en n all sessions	0 pupils), a r nd Cardiff ar r 2016 to en at in City Hall 4th February nployers at t agreed with	eduction of nd Vale Colle gage a wide I that welcon 2017 in Cer hree employ the aims of	1.5 percenta ege. range of pa ned over 70 ntral Square rer advisory the Cardiff	age points artners in s i individual a and more boards, ir Commitme	s from 2016 (5 shaping the C Is from the pri e recently em n Catering & H ent and were	ardiff Commitm ivate, public and ployers joined a Hospitality, Cons supportive of pl	but below the ent to youth er d voluntary sec workshop at <i>i</i> struction and th ans to establis	ngagement ar ctors, Careers Atradius, Care he Creative Ir sh a city-wide	nd progression s Wales, Job C diff Bay, to foc ndustries and partnership to	6. The Vulnerability Assessment Profile is being redeveloped to enrich the data and to extend to Yea c. Centre Plus, Welsh Government and Schools to share ideas and opportunities. Us priorities for action. Completed a student survey. deliver improved outcomes for young people. Deriorities for action identified during consultation and engagement sessions with partners. The first metals and the sessions with partners.						
									A	CADEMIC YEA	R (Unless sta	ted)								
MORE AND	MEASURES         15-16         15-16         15-16         15-16         14-15         COMMITMENTS													COMMITMENTS						
CREATING M	The percentage compulsory set							6 (3% 9 EET)	96.5% (3.5% NEET)				95.5% (4. NEET	Strengthen and extend the existing lead worker model to directly support the transition of you						
	The percentag			0			(3.4	51% 49%	97.04% (2.96%				97% (3% NEE	European Social Fund resources to extend capacity for the next 3 years. Improve information sharing and tracking systems between partners for young people pre- a Implement the Welsh Government Youth Guarantee and Cardiff Commitment to ensure appr by September 2016.						
					0 (		NE	ET)	NEET)					Enhance the range of opportunities for young people to develop employability skills and secu						
PRC	GRESS AGAI	NST CP MEA	SURES	PR	OGRESS AG	GAINST CP	СОММІТМЕ	ENTS	PROG		T DIRECTORA		SS ACTIONS	KEY ACHIEVEMENTS (GOOD NEWS AN						
RAG	Red	Amber	Green	RAG	Red	Red / Amber	Amber / Green	Green	RAG	G Red	Red / Amber	Amber / Green	Green	<b>2015-16 performance</b> There have been improvements in 2015-16 in a number of areas: - Overall pupil outcomes in the main performance indicators at the expected and higher levels and						
Q1 Q2	0% (0) 8% (1)	40% (4) 67% (8)	60% (6) 25% (3)	Q1 Q2	0% (0) 0% (0)	23% (3) 46% (6)	54% (7) 8% (1)	23% (3 46% (6			- 66.7% (12)	- 0% (0)	- 33.3% (6)	<ul> <li>Across the primary phase, there has been an increase in the number of schools in the highest be schools in the lowest benchmarking quarter</li> <li>The Secondary schools where less than 50% of pupils achieve 5 GCSEs grades A*-C including 8 to 4 this year.</li> <li>The proportion of SEN pupils at School Action and School Action Plus achieving headline measu Contexts for such as purity with Earlieht as an editional dependence and pupils at the second action plus achieves for the second school Action Plus achieving headline measu Contexts for such as pupils at School Action Plus achieving headline measu and pupils at the second school Action Plus achieving headline measures for the second school Action Plus achieving headline measures and pupils at the second school Action Plus achieving headline measures and pupils at the second school Action Plus achieving headline measures and pupils at the second school Action Plus achieving headline measures and pupils at the second school Action Plus achieving headline measures and pupils at the second school Action Plus achieving headline measures and pupils at the second school Action Plus achieving headline measures and pupils at the second school Action Plus achieving headline measures and pupils at the second school Action Plus achieving headline measures and pupils at the second school Action Plus achieving headline measures and pupils at the second school Action Plus achieving headline measures achieving headline measures and pupils at the second school Action Plus achieving headline measures and pupils at the second school Action Plus achieving headline measures and pupils at the second school Action Plus achieving headline measures achieving headline meas</li></ul>						
Q3	10% (1)	70% (7)	20% (2)	Q3	0% (0)	38.5% (5)	23% (3)	38.5% (	<u>(</u> 5) Q3	5.5% (1)	38.9% (7)	11.1% (2)	44.5% (8)	<ul> <li>Outcomes for vulnerable learners, such as pupils with English as an additional language and over 2015-16 Year 11 Leavers</li> <li>The percentage of Year 11 leavers making a successful transition to education, employment or trapercentage point increase since 2010, when the Council's Year 11 EET figure stood at 91.2%. The More effective identification and tracking of young people at risk of becoming NEET</li> </ul>						
Q4	8% (1)	66.7% (8)	25% (3)	Q4	0% (0)	38.4% (5)	30.8% (4)	30.8% (4	(4) Q4	16.6% (3	) 44.5% (8)	0% (0)	38.9% (7)	<ul> <li>Improved youth support and mentoring services</li> <li>Partnership working with work-based learning providers to align course start dates</li> <li>Stronger information sharing arrangements between partner agencies</li> <li>More robust schools engagement.</li> </ul>						
			KEY CHALL			RATE								MITIGATING ACTIONS						
Many school buildings suffer from a longstanding lack of investment.       Changes to the management of this ageing school estate are planned for 2017-18. A significant amount of work is being undertaken on the new corporate landlord model.         Out of County placements – A savings target of £930k was set in relation to the Out of County Budget (children requiring education outside of Cardiff, e.g. SEN). The projected overspend is now approximately £612,000.00, reflecting the fact that the savings target has been partially met.       Education and Children's Services Directorates have established a joint project group. Risk cases are identified early and discussed regularly as Risk Management meet current placements wherever possible. Where Out of County placement derived from a lack of in-county provision, a sufficiency audit is underway which will inform a so Schools programme.																				
	absence - The target					lays lost per	employee f	or the						r in 2016-17 than in 2015-16 and the initial annual projection is significantly above 2015-16 levels at taken to address long-term absence and to ensure consistent application of the Council's policies.						

CABINET MEMBER: Clir Merry										

Q1	Q2	Q3	Q4
R/A	A/G	A/G	A/G

to Year 6. Work is underway to strengthen post-16 tracking in partnership

first multi-agency Strategic Leadership group will be held on 23rd May 2017.

	Q1	Q2	Q3	Q4
ing to ongoing education, training or ple receive early and appropriate support	A/G	A/G	A/G	A/G
of young people into employment, utilising	A/G	G	G	A/G
pre- and post-16 by September 2016	R/A	G	A/G	G
re appropriate progression routes for all learners	A/G	R/A	R/A	R/A
id secure employment in Cardiff.	A/G	R/A	R/A	R/A

#### VS AND SUCCESSES)

vels and at every Key Stage are above the national averages ghest benchmarking quarter and a corresponding decrease in the number of

cluding English or Welsh first language and mathematics has decreased from

e measures has improved at all Key Stages and overall performance of minority ethnic pupils, have improved

nt or training is the highest it has been (97%). This represents a 5.8 2%. The improvement in outcomes is attributable to several factors, including:

Q1     Q2     Q3     Q4       d model.     N/A     N/A     N/A     R       nt meetings, with an emphasis on strengthening n a scoping exercise for the Band B 21st Century     R     R     R     R       evels and targets. Staff sickness is reviewed by     N/A     R     R     R     R					
nt meetings, with an emphasis on strengthening n a scoping exercise for the Band B 21st Century R R R R		Q1	Q2	Q3	Q4
n a scoping exercise for the Band B 21st Century R R R R R	d model.	N/A	N/A	N/A	R
evels and targets. Staff sickness is reviewed by		R	R	R	R
licies. Final year end results are pending.	5	N/A	R	R	R

DIRECTORATE: Governance & Legal Services (Page 1 of 1)       DIRECTOR: Davina Fiore       NUMBER OF EMPLOYEES (FTE): 85																			
												IREC	TORATE D	ASHBOA	RD Q4				
	DIR	ECTORATE	: Governa	nce & Lega	al Services	(Page 1 o	of 1)	DIRE	CTOR:	Davina Fic	ore		NUMBER	OF EMPL	OYEES (F	TE): 85	CABINET MEI		
	R AND ALL	IMPROVEM DIRECTOR		TIVE: RY OF PRO	GRESS:														
	1. BETTER EDUCATION AI SKILLS FOR A	<u> </u>		MEA	ASURES				-17 /E	16-17 YE	16-1 Q3		15-16 YE				COMMITMENTS		
	SKI			Ν	NONE			RE	SULT	TARGET	RESU	LT	RESULT						
	Ğп	IMPROVEM DIRECTOR		TIVE: RY OF PRO	GRESS:														
	PORTIN ERABL OPLE							16	-17	16-17	16-1	7	15-16	]					
	2. SUPPORTING VULNERABLE PEOPLE			MEA	ASURES			1	E SULT	YE	Q3 RESU		YE	COMMITMENTS					
		IMPROVEM			NONE														
	R PAID			RY OF PRO	GRESS:														
	3. CREATING MORE AND BETTER PAID JOBS				ASURES				-17 /E SULT	16-17 YE TARGET	16-1 Q3 RESU		15-16 YE RESULT				COMMITMENTS		
	<u>ه</u> م	IMPROVEM			NONE														
	R TO BRM ES			RY OF PRO	GRESS:														
כ	4. WORKING TOGETHER TO TRANSFORM SERVICES				ASURES				5-17 /E SULT	YE		16-17 15-16 Q3 YE ESULT RESULT		COMMITMENTS					
2				א א							OCRES	RESS AGAINST DIRECTO							
S.		CORPORATE	PLAN PIS (0	)	PRO	GRESS AGA	AINST CP C	OMMITMEN	ITS (0)			RESS AGAINST DIRECT ACTIONS (53			SINESS	KEY ACHIEVEMENT			
í	RAG	Red	Amber	Green	RAG	Red	Red / Amber	Amber / Green	Green	RA	G	Red	Red / Amber	Amber / Green	Green	agreement sets o	rdiff Council became the second Authority to but key pledges to improve access and the right the deaf community of Cardiff on a regular ba		
	Q1	0% (0)	0% (0)	0% (0)	Q1	0% (0)	0% (0)	0% (0)	0% (0	) Q	I C	% (0)		16% (4)	80% (20)	event allowed pro practice in common partners. As one	I hosted the Connecting with People event in bject members, the wider public and service unity and public engagement and to demons of the largest providers of services in the cit understand our service users.		
	Q2	0% (0)	0% (0)	0% (0)	Q2	0% (0)	0% (0)	0% (0)	0% (0	) Q:	2 0	% (0)	12% (3)	16% (4)	72% (18)	Lesbian, Gay, Bi- be active change through specific a	I also hosted Stonewall Cymru's BAME LGB Sexual & Transgender) on 31st March2017. agents creating more inclusive environment actions that individuals will commit to do in or E LGBT people face.		
	Q3	0% (0)	0% (0)	0% (0)	Q3	0% (0)	0% (0)	0% (0)	0% (0	) Q:	<b>3</b> C	% (0)	12% (3)	12% (3)	76% (19)	4. The city-wide E	Bilingual Cardiff Strategy has been agreed by		
	Q4	0% (0)	0% (0)	0% (0)	Q4	0% (0)	0% (0)	0% (0)	0% (0	) Q4	<b>4</b> C	% (0)	8% (2)	12% (3)	80% (20)		the Section 106 agreement for the Plasdwr s tructure, as well as delivering significant plar		
					ENGES FOR										MITIC	ATING ACTIONS			
	undertaken investigatior responded to	ce with the new by the Welsh L which is resort o and a further of acknowledge	anguage Co urce-intensive four have be	mmissioner. e as it is a leg een received,	Under the ne gal process. 7 , with prescrip	ew Standards To date five in	s all complai	nts result in s have beer	an	discontinue	d, in fou	invest		VLC found t	hat the Stand	ards had been brea	ceived. However, three investigations have b ached, decisions notices are awaited in ten c		
						ber of vacan	cies on Scru	tiny Commi	ttees.	There remains an issue with unfilled vacancies on Committees. However following the local elections o									
-	3. Demand f		Member capacity to deliver Scrutiny, given the number of vacancies on Scrutiny Committees. Iegal advice continues to exceed capacity, resulting in work being outsourced at cost to the									will agree membership of the scrutiny meetings and it is anticipated that membership of scrutiny will no longer be an issue.							
		ouncil. Transfer of the Member Enquiry Service to the Member Services Team.										ently o		support the	e Member En	quiry Service. A wor	rking group has been established to review t		
	<ol> <li>Transfer of the Member Enquiry Service to the Member Services Team.</li> <li>Electoral Services support to those seeking to stand for election in the County and Community elections.</li> </ol>									Nomination April. Elect be made in	is to stan oral Serv the supp	d in the ces off orting	e elections rec fer a pre-chec information in	quire the app k service to the nomina	propriate pap ensure that t ation packs. O	erwork to be comple he paperwork is cor fficers ask if the pa	eted correctly and submitted between 27th M rrect prior to submission, and encourage app pers are being submitted formally or for a pre spective candidates attend to hand in their p		

Page 325

EMBERS: Cllr	s Bale & I	De'Ath							
		_	_						
	Q1	Q2	Q3	Q4					
	Q1	Q2	Q3	Q4					
	Q1	Q2	Q3	Q4					
	Q1	Q2	Q3	Q4					
	41	42	45	~					
DOD NEWS AND SUCCESSES)									
to sign the British rights of deaf pe basis.									
t in partnership wi be providers to sh onstrate why this i city it is important	are informat s beneficial	ion about wl for us as a c	hat makes fo council and f	or good or our					
GBT Role Models 7. The aims of the ents and to increat order to celebrat	ne programn ise visibility (	ne are to em of BAME LG	power BAM	E LGBT to dels					
by full Council.									
r strategic site wh lanning gain for th		vide up to 60	000 houses a	and					
	Q1	Q2	Q3	Q4					
e been a cases and a	R/A	R	R	R					
Council meeting	A/G	A/G	R/A	R/A					
	R	R/A	A/G	R/A					
w the current	N/A	N/A	A/G	A/G					
March and 4th ppointments to pre-submission paperwork.	N/A	N/A	N/A	A/G					

											DIRECTO	RATE DAS	SHBOARD C	24
	DIRE	CTORATE	: Resource	es (Page 1	of 1)	C	DIRECT	OR: Chri	stine Sa	alter	NUMBER	OF EMPL	OYEES (FT	E): 571 CABINET MEMBERS: Cllrs Hinchey
2. SUPPORTING VULNERABLE PEOPLE	DIRECTORAT Training contin that "Schools s	E SUMMAR ues to be of should be sa	RY OF PROG ffered to scho afe spaces in v	RESS: ols in Cardiff which childre	in respect of n and young	people can und	g Extremi derstand a	and discus	s sensitiv		ng terrorism a			ut the module to students in either Years 10 or 11. The Counter Terrorism & Security Act t are part of terrorist ideology, and learn how to challenge these ideas". For the continued
2. SUPPC -NERABL			MEAS	SURES			16-1 YE RESU	:	16-17 YE ARGET	16-17 Q3 RESULT	15-16 YE RESULT			COMMITMENTS
١Ŋ	Number of children participating in the Challenging Extremism module						894	4	1000	894	N/A			vithin the school curriculum a WJEC accredited "Challenging Extremism" module to raise t radicalisation
$\square$	DIRECTORAT	E SUMMAR	RY OF PROG	RESS:				en with SA		gn, delivery an aternal consultan				ervices progress has been made with technical issues.
			MEAS	SURES			YE RESU		YE ARGET	Q3 RESULT	YE RESULT			COMMITMENTS
SERVICES	Maintain custo						68.20		0.80%	N/A ements and in	69.30%		•	nd 3 of the Customer Relationship Management (CRM) model by March 2018
WORKING TOGETHER TO TRANSFORM SE	provided to the Service Plans will deliver dur Directorate Du Finance, HR, E process. Wellbeing Ob Objectives and Sickness Abs for analysis an Group (PSG) a Personal Perf	e right audie – These we ing the year <b>elivery Plan</b> Equalities ar <b>jectives an</b> <b>i</b> Corporate <b>ence:</b> The S d interpreta at a Corpora <b>ormance a</b>	nce in the righ ere introduced (objectives) a <b>is (DDPs)</b> – T ad Policy. The <b>d Corporate I</b> Plan priorities Sickness Absa tion, which will te level. Direc <b>nd Developm</b>	nt way. The in d in 5 areas of and state the hese docum findings and Plan – These dence Outturn l have an im- ctorate level r tent Reviews	nproved per f the Counci actions they ents are curr recommence have been for 2016-17 pact on reso eports have :: The review	formance report I during 2016-17 will take and the ently being devel lations from the approved at Cal is 10.77 days Ic urcing in HRPS. also been share v of the PPDR p	ting proce 7 and hav e measur eloped ac se review binet and binet	esses for 20 re now bee res of succ ross the of s have bee Full Count E; this is 1 al meeting as been co	017-18 wi en rolled o ess, whic rganisatic en fed ba cil. In add .21 days s have tal mpleted a	ill aid in understa out across the or h will then be us on and will be in ck to Directorate lition to the servi lost per FTE hig ken place with C	anding the pr ganisation. T ed as part of place during s and will inf ce and direct gher than the hildren's Ser with Staff ar	ogress being the learning to the perform Q1 of 2017- orm the final torate object "all time" loo vices and Pa	g made toward from the 5 pilot ance reporting 18. As part of t I DDP docume ives, the 2017- w result in 201 arks & Harbour	of this work relates to performance reporting and improvements will be introduced for Q1 20 Is the Service, Directorate and Corporate priorities and key aspects of these are: t areas has informed further developments and these Plans will be in place during Q1 of 20 process during the year. The process to complete these documents, an internal review has been undertaken by sub- nts. As with Service Plans, the objectives, actions and measures in these Plans will be use -18 performance reporting process will ensure the accurate and timely monitoring and report 5-16. The implications of not meeting the target are anticipated to be a requirement to pro- r, based on Quarters 1-3 sickness data having a significant decline. Further detailed analyse undertaken. A revised rating scale has been implemented as part of this. A campaign to la
WORKII			MEAS	SURES			16-1 YE		16-17 YE	16-17 Q3	15-16 YE			COMMITMENTS
4	for permanent	ers Program e of Person staff	al Performanc	ce and Devel	opment Rev	iews completed	TBC	5% 5	95%	RESULT           47.63%           92%	91%	performa Further r employe Further i (PPDRs)	ance improvem reduce sicknes les and manag mprove comple ) by March 201	etion rates, quality and consistency of Personal Performance and Development Reviews 7 through continued provision of support and training for employees and managers
	The number of employee lost			ull time equiv	valent (FTE)	local authority	10.7	7	8.5	10.63	9.56		a strategy for nent by March	the temporary, casual and agency workforce taking account of social inclusion and youth 2017
co	RPORATE PLA	N PIs (5)* 1	і твс	PROC	RESS AGA		MITMENT	S (5)	Pi	ROGRESS AGA	INST DIREC	-	USINESS	KEY ACHIEVEMENTS (GOOD NEWS AND SUC
RAG	Red	Amber	Green	RAG	Red		mber / Green	Green	RA	G Red	Red / Amber	Amber / Green	Green	The Employee Survey was undertaken through Quarter 4; approximately one third of th have shown improvements against all ten guestions.
Q1	0	43% (3)	57% (4)	Q1	0	50% (3)	0	50% (3)	Q	<b>1</b> 41.6% (2)	20.83% (10)	0	68.75% (33)	The Liveable City Report has been published.
Q2	25% (2)	37.5% (3)	37.5% (3)	Q2	0	33% (2) 50	0% (3)	17% (1)	Q	2 4% (2)	4% (2)	20% (9)	71% (32)	Council Tax and Business Rates have both shown an increase in collection rate for 201 same position last year at 97.52% collected and Business Rates is 0.37% ahead of the
Q3	28.8% (2)	14.2% (1)	57% (4)	Q3	16.6% (1)	16.7% (1) 50	0% (3)	16.7% (1)	Q	<b>3</b> 4.5% (2)	6.5% (3)	20% (9)	69% (31)	A new Personal Review process has been developed and launched, this new process for staff and managers.
Q4*	60% (3)	0	20% (1)	Q4	20% (1)	20% (1) 40	0% (2)	20% (1)	Q	4 7.1% (3)	2.4% (1)	21.4% (9)	69.1% (29)	Atebion Solutions company has been set up and launched by Commissioning & Procure
the abilit change. Program	Il remains an iss y to recruit and r This continues t me and Enterpri ent intranet is ar	ue with the etain approp o be affecte se Architect	priately skilled d by the numb ture.	rer technolog I staff along v ber of vacano	y changes a vith the shee cies across C	t the pace requi r scale and app Drganisational D	etite for evelopme	Agile v with in	vestment	t in appropriate t	aining for the	e two teams.	ture and Organ	TIGATING ACTIONS
hosted o The syst mitigate	n is no longer su em could fail and this.	upported and d if ICT were	d in addition to e unable to pa	o this the ser atch it up inte	ver it is sittin rnally there i	g on is also uns s no external pro	ovider to	to take agreei	a positio					would help improve internal communications across the City Council. It has been agreed ward and nominate a defined owner of the system; part of this decision would include
that adve	ntinues to be a ert requests and ed between 2013	posts adver						An add						s within the Recruit Team; this is alongside moving the appointments process of Corporate er alleviate the workload in the Recruit Team.
												Page 1	4 of 18	

Page 326

S: Cllrs Hinchey, Bale and De'Ath											
prism & Security Act 2015, which includes the Prevent Duty, states ". For the continued success and the long term sustainability of this											
	Q1	Q2	Q3	Q4							
m" module to raise	G	A/G	A/G	A/G							
	Q1	Q2	Q3	Q4							
ch 2018	R/A	R/A	R/A	R/A							
introduced for Q1 2017-18 to ensure the right information is these are: place during Q1 of 2017-18. The plans will set out what the Service n undertaken by subject matter experts in key areas, such as ese Plans will be used as part of the 2017-18 performance reporting r monitoring and reporting of progress towards these Wellbeing a requirement to produce more data relating to sickness absence urther detailed analysis was presented to the Performance Support his. A campaign to launch the new scheme is in place with											
	Q1	Q2	Q3	Q4							
ntinuing	R/A	A/G	A/G	A/G							
and support for	R/A	R/A	R	R							
velopment Reviews	G	G	G	G							

#### NEWS AND SUCCESSES)

ately one third of the workforce completed the survey and results

A/G

A/G

N/A

G

ollection rate for 2016-17. Council Tax is 0.24% ahead of the 0.37% ahead of the same position 2015-16 at 96.45%.

, this new process focuses on good quality conversations between

#### nissioning & Procurement

	Q1	Q2	Q3	Q4
practices along	R/A	R/A	R/A	R/A
It has been agreed n would include	N/A	N/A	N/A	R
process of Corporate	N/A	N/A	N/A	A/G

		DIRECTORATE DASHBOARD	Q4
DIRECTORATE: Social Services (Page 1 of 2)	DIRECTOR: Tony Young	NUMBER OF EMPLOYEES (FTE): 900	CABINET MEMBERS: Clirs Le
IMPROVEMENT OBJECTIVE: 1.2: Looked after children achieve the	ir potential		

#### DIRECTORATE SUMMARY OF PROGRESS:

Good progress has been made in delivering our priorities around prevention, and this has mitigated the potential rise in the Looked After Children population.

During the year, there have been 56 referrals to the Looked After Children Traineeship scheme with 48 young people becoming engaged. Of the 48 people, 31 have started in a Traineeship Placement and 7 young people were offered and acce

Apprentices, as one became an apprentice during the previous financial year. The Directorate is currently exploring the possibility of creating opportunities within the service to support and further develop the scheme.

Joint working between Children's Services and Education is ongoing and is currently focussing on the return of Looked After Children in out of area placements to Cardiff; identifying the level and type of need and existing resources will inform fu Business Analyst resource has been made available to support this work across the Directorates.

In light of Part 6 of the Social Services & Well-being (Wales) Act 2014, a review of the Personal Education Plan (PEP) and associated process has commenced and is due to be finalised early in 2017-18. This is to ensure that the PEP process in The In-House Fostering Recruitment Campaign has been refreshed – the 'Count Yourself In' Campaign was launched in February 2017 attempting to attract people who may think they cannot foster. For example, single people, same sex couple National Fostering Framework Media Group to look at national and regional recruitment campaigns. An event is planned for 16th May 2017 during National Fostering Fortnight to celebrate fostering in Cardiff. Long Service Awards will be present A joint workshop with the Child and Family Court Advisory Support Service (CAFCASS) has been scheduled for Quarter 1 to look at Placement with Parents (PWP) regulations, Signs of Safety and the NSPCC reunification pilot whereby a young preventing accommodation).

A team of social workers is being created from a successful financial pressures bid to work with children placed at home and subject to a Care Order under Placement with Parents (PWP) Regulations. This is in response to a rapid and sustaine following Court decisions. Our success in supporting more Looked After Children with their parents rather than in care settings means that the balance of children who are in public care at cost is reducing significantly. Nevertheless, children who that is different from the support required by children who are looked after in other placement types.

Two social workers continue in post on a temporary basis to undertake Connected Persons assessments. These assessments consider whether a child can be placed with family members or not.

All of this work is underpinned by the objectives set out in the Corporate Parenting Strategy – specifically in relation to recruiting more Cardiff foster carers, rehabilitating children back home where it is safe to do so, providing opportunities for lead ability to manage and reduce risks to children more effectively in order to prevent children from being looked after.

<u> </u>		-				
EDUCA		16-17	16-17	16-17	15-16	
1 d 1	MEASURES	YE	YE	Q3	YE	COMMITMENTS
		RESULT	TARGET	RESULT	RESULT	
TTER	Percentage of Looked After Children returned home from care during the year	11.5% Provisional	NEW	9.9%	NEW	Embed key elements of the Corporate Parenting Strategy in collaboration with partners by March 2017
1. BE	Percentage of children looked after on 31 March who have had three or more placements during the year	Not yet available	12%	Annual	9.9%	
-	Percentage of children looked after at 31 March who have experienced one or more non transitional changes of school in the 12 months to 31 March	Not yet available	16%	Annual	9.1%	
	Percentage attendance of looked after pupils whilst in care in primary schools	Not yet available	98%	Annual	96.7%	
	Percentage attendance of looked after pupils whilst in care in secondary schools	Not yet available	96%	Annual	91.8%	
	Percentage of all care leavers in education, training or employment at 12 months after leaving care	Not yet available	NEW	Annual	NEW	
	Percentage of all care leavers in education, training or employment at 24 months after leaving care	Not yet available	NEW	Annual	NEW	

#### IMPROVEMENT OBJECTIVE: 2.1 - People at Risk in Cardiff are Safeguarded

#### DIRECTORATE SUMMARY OF PROGRESS:

Specialist training to support the implementation of the Social Services & Well-being (Wales) Act 2014 (SSWB Act) has been completed with 1,183 staff having been trained throughout the year. Changes in practice due to the implementation of the Act are becoming achieved over a long timespan and it is therefore too soon to measure the impact of these changes. Outcome-focused practice training has commenced but it is also too early to determine impact at this stage (Welsh Government has indicated 2016-17 will be a ben The Care Council for Wales's First Three Years in Practice Framework has been launched in Cardiff with SSWB Act training forming part of the training programme for newly qualified social workers.

Commissioned trainers are required to ensure that the SSWB Act is fully embedded into the content of their training and all training material. Training Officers monitor and review this.

The Child Sexual Exploitation (CSE) Strategy has enabled significant progress to be achieved in ensuring that children and young people are protected from CSE. The strategy has impacted as follows:

Drawn all key partners together with a common objective and action plan.
 Enabled an audit and analysis of service effectiveness.

Established processes within Children's Services and in external organisations to identify children at risk at the earliest opportunity.

Draws more effectively on the voices of children and their families.

Promoted city-wide awareness raising in the night-time economy.

· Facilitated effective multi-agency co-operation across the statutory and voluntary sectors with organisations working together to common objectives.

• Secured funds for the provision of a specialist service for those children most at risk.

· Enabled the provision of preventative services at the earliest opportunity

• Ensured the disruption of people and places of concern.

• Supported children to break away from sexual exploitation and recover from their experiences.

Raised the profile of Cardiff across Wales and the UK as a beacon of good practice.

The Multi-Agency Safeguarding Hub was established during the year to improve the system for protecting children from significant harm by implementing new arrangements for managing referrals. Demand continues to remain high which is impacting on capacity for a mitigate this by strengthening the resource of the existing team and developing an 'early help' service in conjunction with Families First to manage the high volume of cases that do not meet the Children's Services threshold. Early indications are that our response to a agency strategy discussions are taking place immediately thereby improving timeliness of response. Threshold meetings with all partners take place weekly and are chaired by the Assistant Director for Children's Services. These meetings quality-assure a sample of concerns remains robust.

The percentage of social worker vacancies in Children's Services has increased slightly during the year to 23.5% (from 22.2% in 2015-16) and recruitment initiatives are ongoing. A new recruitment programme will be launched in Quarter 1 to continue the process of f due to internal promotions and transfers; there are some good examples of staff achieving promotional appointments, thereby supporting career development and staff retention. A significant drive by Operational Managers to accelerate further recruitment resulted in Principal Social Worker posts and 17 applications for Social Worker posts that are currently being shortlisted. The message from this recruitment drive is that Cardiff Children's Services is being recognised as a good employer for social workers. Job creation in relation anticipated that the 6 posts will be filled in Quarter 1 2017-18. As a result of work to improve recruitment and retention, a more stable workforce across the service is emerging and, except where essential maternity cover is required, there is less reliability on agency states as a significant challenge. particularly in attracting experienced practitioners.

The Cardiff and Vale Dementia 3 Year Plan was developed in 2014 and is currently being updated in 2017 for people with dementia and their carers, in order that they can live well with dementia. The plan was jointly developed between Cardiff and Vale University He and Third Sector partners (including service user and carer representation). It addresses the needs of people with dementia and their carers, as well as serving future population growth. In order to achieve this, a multi-agency response was required. Headline areas we Promoting healthy living initiatives in dementia and increasing public awareness and understanding of dementia.

Ensuring timely diagnosis of dementia.

In-patient dementia care.

**/ULNERABLE** 

Dementia Champions working within the Council delivered 2 Dementia Friend sessions during the quarter. The sessions were open to all employees who wanted to learn more about becoming a Dementia Friend. There are currently over 7,000 Dementia Friends in Council delivered 2 Dementia Friends within the Council delivered 2 Dementia Friend sessions during the quarter. The sessions were open to all employees who wanted to learn more about becoming a Dementia Friend. There are currently over 7,000 Dementia Friends in Council delivered 2 Dementia Friends within the process of establishing local Dementia Friends within the council delivered 2 Dementia Friends within the council delivered 2 Dementia Friends within the process of establishing local Dementia Friends within the process of establishing

During the year a Cardiff city-wide plan was finalised and submitted to the Alzheimer's Society for the city to receive 'Working Towards Becoming Dementia Friendly' status. The Alzheimer's Society has now confirmed we are 'Working Towards Becoming Dementia I

MEASURES	16-17 YE RESULT	16-17 YE TARGET	16-17 Q3 RESULT	15-16 YE RESULT	COMMITMENTS
Percentage of children supported to remain living within their family	55.5% Provisional	NEW	56.6%	NEW	Implement key elements of the Cardiff Child Sexual Exploitation Strategy in collaboration with partners by March 2017
Percentage of re-registrations on the Child Protection Register during the year	3.9%	NEW	2.0%	NEW	Improve the system for protecting children from significant harm by implementing new Multi Agency Safeguarding Hu arrangements for managing referrals by June 2016.
Percentage of Children's Services social work vacancies across the service	23.5%	18%	23.6%	22.2%	Improve the recruitment and retention of children's social workers, ensuring the Council achieves and maintains a vac children's social workers below 18% by March 2017.
Percentage of adult protection enquiries completed within 7 working days	98.0%	NEW	98.2%	NEW	Work to make Cardiff a recognised Dementia Friendly City by March 2018.
					Complete roll out of the second phase of a specialist training programme regarding the Social Services and Well-bein

"OR

AND

VIION

ent and Elsmore										
epted an Apprenticeship	-									
uture planning and the ri	ght level o	of provision	n locally. S	pecific						
is compliant with the new Act. les and people with a disability. We have also joined the nted to carers with 15+ years' service. g person is being helped to stay at home with the family (i.e.										
ed increase in placements of children at home with their parents o are placed with their parents require a high level of support										
arning and training for ca	are leavers	s and furth	er enhanc	ing our						
	Q1	Q2	Q3	Q4						
	G	G	G	G						
g evident across teams, ho	owever culti	ural change	can only b	e						
nchmarking year).	wover out	and ondinge		0						
r all partners. A successful o safeguarding children and f cases and confirm that the	d adults is r	nore effecti	ve – e.g. m	ulti-						
f filling existing vacancies.										
n 6 successful appointmen tion to the pool of additiona staff. In Adult Services red	its being ma al social wor	ade from 10 kers is ong	) application oing and it	ns for is						
ealth Board (UHB), City of where good progress has			of Glamorga	an Council,						
Cardiff and the Vale of Gla	morgan.									
Friendly'.	<b>U</b>									
	Q1	Q2	Q3	Q4						
2017.	G	G	G	G						
g Hub (MASH)	G	G	G	G						
a vacancy rate for	A/G	R/A	R/A	R/A						
	G	G	G	G						
being (Wales) Act 2014.	G	G	G	G						

											DIR	ECTORATE	E DASHBOA	RD Q4				
	DIREC	TORATE:	Social Servi	ces (Pag	e 2 of 2)		DIRE	CTOR: Tor	ny Your	ng Nl	JMBER OF EI	MPLOYEES	6 (FTE): 900	CABINET MEMBERS: Clirs Lent and Elsmore				
UPPORTING VULNERABLE PEOPLE	DIRECTORA As mentioned allocated to ta Social Service Evaluation da Following rec In relation to to prevention, au The Populatio details on pro the Joint Cor been develop With regards and information The Integrate helping to exp position. The total num patients from available and There were 6 Quarter 4 the bids is 3rd Ap During the ye Assessments modules on a The new Adu	TE SUMMA d in Quarter ake the stra es and Edu ata is curren ent intervier the model for commodat on Needs As gress regar mmissioning ded for furtho- to locality w on to reside d Health an obedite disch ber of Dela the total of suitable ca 43 service u Directorate ril 2017. Th ar 79.5% of sussessing ar lts' Services	RY OF PROG 3, work on the tegic work of t tation) have a tly being colla ty being colla ws two new Tr or the integrate ion solutions, seessment wa ding integrate groject Boar er discussion vorking the Pre- nts. The even d Social Care arges from Ho yed Transfers 40 in January re home beds users on the D sought autho e tender evalu carers were co year is 705 co id meeting ne	SRESS: a Joint Tra he joint pr greed to u ted - mapy ansition W ed manage First Point is complet on across is d is control with stake eventative t follows th Partnersh ospital and of Care (II 2017, and restricts t irrect Payn risation of Jation will offered an impared to eds and o carers Ass	otocol forward use the Vale's ping out curree Vorkers have I ement and dei t of Contact ar ted and approv a number of s number	biolinas bee d. As part of protocol as nt demand a been appoin livery of hea hd Single Pc ved by the R ervice areas op the baseli n organised 'Llanishen C uring Quarte also providin bruary 2017 vement aga families. during Quart z,833 offers 2,833 offers -16. Recruit tizens and c has been d	n delayed their work the joint te and future i ted using i lith and so bint of Acce Regional Pa s. ine to infor 'North Can Gets Toget or 4 that do ag commun ' was 46. T inst the Fe ter 4 (746 ) model and rter 1, with for 3,563 'ment to the arers. Furt leveloped i	due to the ac they will be I mmplate. Inte- meeds of bott monies from cial care sen ess, integrate artnership Bo rm a Cardiff a rdiff Gets To ther' in Octob miciliary care nity support to This is a decr obruary 2016 year to date) service from h the new co carers) whicl ther in-house in line with th	looking a grated p h Cardif the Inte vices in ed disch board, an and Vale gether' a gether' a gether' a gether' a gether' a gether' a gether a geth	at the impact of processes will be f and the Vale o prmediate Care F adult social care indicate cares adult social care indicate cares adult social care indicate cares of Glamorgan at Llanishen Leis year and more r ity appears to be admissions. Sou 24 patients from n of 70. The three D people working et. It was agreed eing issued in C mprovement coo posts started in g was undertake rements of the S	the Additional I e developed wh of Glamorgan w Fund (ICF) to w e, implementati iccharge to asse he Minister for Integrated Marl sure Centre on ecently 'Rhiwbi e more settled w urcing very larg n the total of 70 ee main reason g towards the s I that Direct Par Quarter 2. mpared to 76.8 November and en which also cr Social Services	Learning Ne hen the impa ith regards to york with indi- ison of the Inti- ss models, I Social Servi- ket Position March 24th. ina Gets Tog with package ge complex p D for January is for delay w scheme. Duri yments for V % for 2015- i is ongoing. overed how s & Well-bein	eds Bill on the act of the Addi o transitions a viduals aged ermediate Ca integrated Au ces and Publi Statement for . The event sl gether'. The e es being sour backages of c v 2017, and a vere Health (2 ing the quarte 'ulnerable Per 16 (2,735 offe All staff who staff should a g (Wales) Act	The Intermediate Care Fund across the region. During Quarter 4 a Project Manager and Business Analyst f joint protocol and will be developing a consultation plan to involve all stakeholders. Cardiff and the Vale of onal Learning Needs Bill has been considered and the results of the planned consultation are finalised. Ind the alignment of joint resources. 6 years and above and improve the monitoring and review of new and existing transition cases. e Fund (ICF) is continuing as a pooled budget in support of integration across the whole system. This inclu- sm Service and a joint service for learning disabilities and complex needs. I Health by the end of March. An annual report for the Partnership has also been completed for submission older people. The mapping of Older People Services has been completed and a draft Statement of Strater powcased the services and social activities available in the local area and featured a range of exhibitors whent aims to promote community spirit by getting people together and ensuring local public services are int ed without extended delays. Adult Services now has a Bridging Team working alongside the Community F re still remains a challenge. As at February 2017 the Regional Partnership Board achieved its aim of a 25 i6% decrease on the same period last year when DToCs were 105. The number of delays over the age of patients), Choice (14 patients) and Social (7 patients). Whilst the choice of care home accounts for a sig , 27 service users started Direct Payments and 26 ceased (of which, the main reasons were deceased an ple will be secured via a tender process and as a result a contract notice was issued on 1st March 2017 - s for 3,562 carers) and despite the inability to recruit to the vacant Carers Assessment Worker (CAWs) pc re responsible for assessing carers and citizens received formal training on the Social Services & Well-be curately assess the needs of both carers and citizens. 2014. A Carers Support Plan was also developed and rolled out during the quarter. The Initial R	of Glamorg udes suppo in to the Mi egic Intent fin no are able tegrated mo Resource T 3% reductio 575 is 26. T inificant nui id care hom the deadlin posts. The n eing (Wales	an local a porting earl nister and or Older F to provid ore effecti eams (CI n on the I "his is a d mber of D ne / respit he for sub umber of s) Act 201	ly interven d includes People Se le advice, ively. RTs) whic February 2 lecrease c DToCs, the e admission omission o completed 4. This in	(includir tion and further vices h support n is 016 f 14 lack of pn). In f tender I Carers cluded
			MEA	SURES			F	16-17 YE RESULT	16-17 YE TARGE	16-17 Q3 T RESULT	15-16 YE RESULT		COMMITMENTS         Q1         Q2         Q3         Q4					
	Percentage of	care leavers	aged 16-24 ex	periencing	homelessness	during the ye	ear		NEW	Annual	NEW	Improve t	the effectivene	s of transitional support for disabled and vulnerable children approaching adulthood	G	A/G	R/A	R/A
	The rate of del 75 or over	ayed transfe	rs of care for Se	ocial Care	reasons per 10	00 population		6.01 (Part Result)	10.8	4.5	11.2	Work with hospital b		ners to reduce the total number of Cardiff residents who experience a Delayed Transfer of Care (DToC) from	R/A	G	G	G
	The total numb Scheme	per of adults i	n need of care	and suppo	rt using the Dir	ect Payments	s	746	750	707	NEW			uptake of Direct Payments as an alternative to direct provision of care for Cardiff adult residents with care and the Social Services and Well-being (Wales) Act by 2017	R/A	A/G	A/G	A/G
	Percentage of Assessment du			g for adults	s that are offere	ed a Carers		79.5%	90%	61.7%	76.8%		Offer Carers Assessments to all eligible adult carers who are caring for adults           G         G         A/G         R/A					
													Explore with the University Health Board (UHB) the feasibility of an integrated model for the management and delivery of health and social care services in adult social care					
(	CORPORAT (3 in baseline		· /	PI	ROGRESS AG	AINST CP C	оммітме	NTS (11)	PR	OGRESS AGAIN	IST DIRECTOR (25)	ATE BUSINE	TE BUSINESS ACTIONS KEY ACHIEVEMENTS (GOOD NEWS AND SUCCESSES)					
RAG	Red	Amber	Green	RAG	Red	Red / Amber	Amber / Green	Green	F	RAG Red	Red / Amber	Amber / Green	Green	Agile Mobile Working - Phase 3, the final phase of the project was rolled out and completed in March 2017; upon agile workers in Social Services.	project com	pletion, th	ere were a	ound 6
Q1	14.3% (1)	14.3% (1)	28.6% (2)	Q1	0% (0)	18% (2)	9% (1)	73% (8)		Q1 4% (1)	0% (0)	8% (2)	88% (22)	Implementation of Signs of Safety in Children's Services continues to progress at a pace with timely achievement	t of mileston	es noted in	n the proje	t plan.
Q2	14.3% (1)	14.3% (1)	28.6% (2)	Q2	0% (0)	9% (1)	18% (2)	73% (8)		Q2 4% (1)	0% (0)	28% (7)	68% (17)	Adolescent Resource Centre (ARC) is due to "go live" at the beginning of April 2017. The ARC will provide intens aged 11-17 years who are at risk of becoming looked after due to their challenging behaviour.	sive support	for familie	es and your	g peop
Q3	14.3% (1)	28.6% (2)	14.3% (1)	Q3	0% (0)	18% (2)	18% (2)	64% (7)		Q3 4% (1)	4% (1)	32% (8)	60% (15)	In 2015, we agreed a new Day Opportunities Strategy, developed to focus resources to meet the needs and aspir needs in the city, which included plans to invest in 3 day centres. The refurbishment of one of those centres (Mine	ehead Road	l) is now u	nderway.	
Q4	28.6% (2)	14.3% (1)	14.3% (1)	Q4	0% (0)	27% (3)	9% (1)	64% (7)		Q4 4% (1)	) 12% (3)	36% (9)	48% (12)	The Cardiff Council and Vale of Glamorgan Council joint commissioning of an Independent Professional Advocacy progressing - the Task and Finish Group are working through the Project Brief and a tendering exercise is planne				es is
OTH	IER KEY CHA	LLENGES F	OR DIRECTOR	RATE	-			÷							Q1	Q2	Q3	Q4
Directora	te Budget				Combined ove Comprehensiv	rall Social Se e ICF funded	rvices 5-10 interventio	Year Financia ns designed t	al Strate	g the quarter and gy to be finalised. then domiciliary c			ges has comme	nced.	R	R	R	R
Adult Social Care Strategic Commissioning Programme.       Adult Social Care Strategic Commissioning Programme.         - Fragility of the domiciliary and nursing care home market       • Bridging Team established to enhance Community Resource Teams (CRTs) capacity.       • Locality Based Working Project.       • Be a Care Worker Campaign.         - Campaign with private sector domiciliary care agencies.       • Regular review of residential and nursing capacity in the marketplace.       • Regular review of residential and nursing capacity in the marketplace.       • Regular review of residential and nursing capacity in the marketplace.       • Results on flow from Brokerage Team.       • Provider forums.       • Robust escalating concerns process in place.       • Regular review of residential and that a 4th Carer Assessment Worker (CAW) post, together with 2 additional CAW posts (pressure bid funded), will be appointed to from the 30 applications received. From April 2017 all adult       G       G       A/G       A/G       A/G       A/G																		
mproven					<ul> <li>Robust escala Following a rec carers known t carers) which i</li> </ul>	ating concern cruitment drive o the service s an improve	e, it is antic (who did no ment comp	cipated that a ot receive an ared to 76.8%	offer of a 6 for 201	a carers assessm 5-16 (2,735 offer	ent during 2016- rs for 3,562 care	-17) will be wr rs).	itten to, offerin	them a carers assessment. As noted in 2.3, 79.5% of carers were offered an assessment (2,833 offers for 3,563	G	G		
mproven			s Services cases		<ul> <li>Robust escala Following a rec carers known t carers) which i</li> </ul>	ating concern cruitment drive o the service s an improve ent team clos	e, it is antic (who did no ment comp sely monitor	cipated that a ot receive an ared to 76.8% rs cases and t	offer of a 6 for 201 here are	a carers assessm 5-16 (2,735 offer processes in pla	ent during 2016- rs for 3,562 care	-17) will be wr rs).	itten to, offerin		G	G	A/G R/A	R/. R/.

### Performance RAG Status Matrix for Corporate Commitments

		CONSE	QUENCES	
0	A1	A2	A3	A4
LIKELIHOOD	B1	B2	B3	B4
KELIY	C1	C2	C3	C4
	D1	D2	D3	D4

LIKELIHOOD	CONSEQUENCES
A = Very Likely	1 = Major
B = Likely	2 = Significant
C = Unlikely	3 = Moderate
D = Very Low	4 = Minor

### **RAG DEFINITION**

Significant issues. Commitment will not be achieved, or requires immediate action required to address. Issue to be raised with the Performance Support Board/SMT and Emphasis should be given on including in Performance Reports.

Moderate issues. Management action required to bring matters back on track. Issue either requires a corporate response to address or can be managed within the Directorate but issues needs to be raised with the Performance Support Group/SMT. Emphasis should be given on including in Performance Reports.

Some Issues. Delivery of the commitment is either delayed, or will not achieve the all the desired outcomes. Issues can be managed with the Directorate and does not require escalation.

On target – Commitment is on course to be delivered on time, on budget and to achieve the desired outcome.

## **Performance RAG Status Matrix for Performance Indicators**

The RAG definitions are based on an automated mathematical formula\*:

RAG DEFINITION
<b>Red</b> - any indicator which is 10% or greater off target
Amber - any indicator 0.1% - 10% off target
<b>Green</b> - any indicator hitting target or above

NB. There are some exceptions to this where Welsh Government have mandated a threshold/RAG system and these would be exempt from the automated RAG process